NOV. 5, 2019

AGENDA OF A MEETING OF THE COUNCIL OF THE MUNICIPAL DISTRICT OF FAIRVIEW NO. 136, TO BE HELD IN THE COUNCIL CHAMBERS, MUNICIPAL DISTRICT OF FAIRVIEW NO. 136, FAIRVIEW, ALBERTA AT 9:00 A.M. ON TUESDAY, NOVEMBER 5, 2019.

9:00 A.M.

- 1. CALL TO ORDER
- 2. ADOPTION OF AGENDA
- 3. ADOPTION OF MINUTES
 - A. Organizational Meeting Minutes, October 22, 2019
- * B. Council Meeting Minutes, October 22, 2019
- * C. Special Meeting Minutes, October 28, 2019
- 4. FINANCE
- * A. Payment of Accounts
- B. Bank Reconciliation
- * C. Financial Statements
- 5. STAFF REPORTS
- * A. Ag. Fieldman Report
- B. Public Works Superintendent Report
- * C. CAO Report
- 6. COUNCILLOR CONCERNS

10:00 A.M.

or doored and dored and

DELEGATIONS
 Seniors Check In Line – Kathleen Nakagawa and Karin Wilson

- 8. DEVELOPMENT & SUBDIVISIONS
- * A. Outdoor Cannabis Cultivation
- 9. COMMITTEE/BOARD REPORTS
- 10. OLD BUSINESS
 - A. Pending report from October 22, 2019
 - * B. Town of Fairview GPRC Promotions
 - C. CARES Grant Letter of Support

11. NEW BUSINESS

- A. GPRC New President and CEO
- * B. Fairview Fire Department SCBA Funding Request
- C. Rural Crime Watch Group
- * D. PREDA Plant Protein Alliance of Alberta
- * E. VSI Services 2020 Level of Support
- F. Alberta Community Crime Prevention Association Conference
- * G. 2020 Salary Grid
- H. Hamlet Light Up Contest
- I. 2019 Christmas M.D. Hours of Operation
- J. Staff Appreciation Christmas Bonus and Party
- * K. Culvert Replacement on Township Road # 811

12. INFORMATION ITEMS

- * A. Correspondence
 - i. Letter to CNRL
 - ii. Letter to Alberta Justice and Solicitor General
- * B. RMA Media Release Encourages Prime Minister to Engage Rural Representatives in Alberta and Saskatchewan
- * C. RMA Cannabis Enforcement Funding
- D. Alberta Crop Report
- * E. Review of the Tobacco and Smoking Reduction Act
- F. WSP Hospitality Suite Invitation RMA Convention
- * G. Moonlight Madness Business Decorating Contest
- * H. MD of Greenview Invite Hospitality Suite RMA Convention
- I. Alberta Council on Aging
- * J. Municipal Climate Change Action Centre Celebrating Ten Years of Real Savings
- K. Alberta Municipal Affairs Budget 2019
- * L. RMA Bulletin Alberta Budget 2019-20: The Facts
- * M. RMA Bulletin Alberta Budget 2019-20: Initial Analysis
- 13. NEXT MEETING
- 14. ADJOURNMENT

NOTE: ATTENDANCE MAY BE VIA ELECTRONIC MEANS

NOV. 5, 2019

MINUTES OF A COUNCIL MEETING OF THE COUNCIL OF THE MUNICIPAL DISTRICT OF FAIRVIEW NO. 136, HELD IN COUNCIL CHAMBERS, THE MUNICIPAL DISTRICT OF FAIRVIEW MUNICIPAL OFFICE, FAIRVIEW ALBERTA ON TUESDAY, NOVEMBER 5, 2019 COMMENCING AT 9:00 A.M.

PRESENT AT THE MEETING:

COUNCIL MEMBERS PRESENT:

Peggy Johnson
Ray Skrepnek
Councillor
Phil Kolodychuk
James Adams
Councillor
Bev Wieben
Councillor
Councillor

REGRETS:

Chris Eakin The Post

OTHERS IN ATTENDANCE

Sandra Fox Chief Administrative Officer

Sandra Rendle Recorder

CALL TO ORDER

Reeve Johnson called the meeting to order at 9:04 a.m.

AGENDA Addition: 10C. – CARES Grant – Letter of Support

11K. – Culvert Replacement on Township Road # 811 12A(ii). – Letter to Alberta Justice and Solicitor General

Deletion: 14 - Closed Session

MOTION #19-509

Councillor Adams Moved that Council adopt the agenda

for the November 5, 2019 regular Council meeting as presented with the above noted additions and

deletion.

CARRIED.

MINUTES -

OCT. 22, 2019 MOTION #19-510

Councillor Wieben Moved that Council approve the

October 22, 2019 Organizational Meeting Minutes as presented.

CARRIED.

MINUTES -

OCT. 22, 2019 MOTION #19-511

Councillor Skrepnek

Moved that Council approve the

October 22, 2019 regular Council Meeting Minutes as presented.

CARRIED.

MINUTES -

OCT. 28, 2019 MOTION #19-512

Councillor Wieben

Moved that Council approve the October 28, 2019 Special Council Meeting Minutes as presented.

CARRIED.

FINANCE

PAYMENT OF ACCOUNTS

A list of expenditures for the period was provided for Council's review.

MOTION #19-513

Councillor Adams

Moved that Council accept the Accounts Payable Report in the

amount of \$96,625.09 as

presented.

CARRIED.

BANK

RECONCILIATION

The Bank Reconciliation ending September 30, 2019 was provided for Council's

review. Attached as Schedule "A".

MOTION #19-514

Councillor Skrepnek

Moved that the Bank Reconciliation ending September 30, 2019 be

accepted as presented.

CARRIED.

FINANCIAL STATEMENTS

The Financial Statement ending September 30, 2019 was provided for Council's

review. Attached as Schedule "B".

MOTION #19-515

Councillor Kolodychuk

Moved that the Financial

Statements ending September 30, 2019 be accepted as presented.

CARRIED.

AG FIELDMAN REPORT

The Agricultural Fieldman, Fred Sawchuk's report was provided to Council for

review.

MOTION #19-516

Councillor Adams

Moved that Council receive the Agricultural Fieldman's report as

presented.

CARRIED.

PUBLIC WORKS SUPERINTENDENT

REPORT

The Public Works Superintendent, Kevin Morrison's report was provided to

Council for review.

MOTION #19-517

Councillor Skrepnek

Moved that Council receive the **Public Works Superintendent report**

as presented.

CARRIED.

CAO REPORT

The Chief Administrative Officer, Sandra Fox presented her report to Council.

DELEGATION -**FAIRVIEW & AREA** SENIORS CHECK IN

LINE SOCIETY

Kathleen Nakagawa and Karin Wilson with the Fairview & Area Seniors Check

In Line Society arrived at 9:51 a.m.

Kathleen thanked Council for the funding provided by the MD and provided Council with an update on the Society. Check In Line usage is up 33%, the Community Kitchen program has tripled in usage and volunteer number are

up. Volunteer hours total approx. 200 hrs. per month.

The Society's estimated budget for 2020 is \$23,700.00. The Society is requesting funding in the amount of \$6,500.00 for 2020 from the MD of Fairview.

Kathleen Nakagawa and Karin Wilson with the Fairview & Area Seniors Check In Line Society left at 10:11 a.m.

Council broke at 10:11 a.m. Resumed at 10:26 a.m.

Council continued with the CAO Report.

MOTION #19-518

Councillor Skrepnek

Moved that Council approves payment of travel expenses for staff and council to attend the PVCRTS Open Houses from November 18-20, 2019.

CARRIED.

MOTION #19-519

Councillor Adams

Moved that Council approves the absence of CAO, Sandra Fox and Director, Corporate Services and Finance, Carol Ruether on November 14 & 15, 2019. Further, in their absence Executive Assistant / Development Officer, Sandra Rendle is Acting CAO.

CARRIED.

MOTION #19-520

Councillor Skrepnek

Moved that Council receive the Chief Administrative Officer's report as presented.

CARRIED.

DEVELOPMENT & SUBDIVISIONS

OUTDOOR CANNABIS CULTIVATION

MOTION #19-521

Councillor Adams

Moved that Council direct administration to proceed with a Land Use Bylaw amendment to allow Outdoor Cannabis Production.

CARRIED.

COMMITTEE/ BRD REPORTS

Councillors reported on the following Board/Committee meetings they attended:

Councillor Skrepnek reported on the following Committee/Board Meetings from October 23 to November 5, 2019:

- October 26, 2019 Peace Library System Meeting.
- October 28, 2019 Special Council Meeting.
- November 4, 2019 Road Tour.
- November 4, 2019 Fire Department Meeting.

Councillor Adams reported on the following Committee/Board Meetings from October 23, 2019 to November 5, 2019:

- October 25, 2019 Chamber of Commerce Gala.
- October 28, 2019 Special Council Meeting.
- November 4, 2019 Road Tour.

Councillor Kolodychuk reported on the following Committee/Board Meetings from October 23, 2019 to November 5, 2019:

- October 22, 2019 Fairview Ski Hill Meeting.
- October 23, 2019 NPRL Meeting.
- October 28, 2019 Special Council Meeting.
- October 28, 2019 Fairview Rural Water Project Meeting.
- October 29, 2019 ASB Regional Meeting.
- October 31,2019 ASB Meeting.
- November 4, 2019 Road Tour.
- November 4, 2019 Health Professional Enhancement Committee.

Councillor Wieben reported on the following Committee/Board Meetings from October 23, 2019 to November 5, 2019:

- October 28, 2019 - Special Meeting.

Reeve Johnson reported on the following Committee/Board Meetings from October 23, 2019 to November 5, 2019:

- October 25, 2019 RMA Conference Call.
- October 25, 2019 Chamber of Commerce Gala.
- October 28, 2019 Special Meeting.
- November 1, 2019 Crossroads Family Violence Awareness.
- November 1, 2019 Meeting with MLA.
- November 4, 2019 Road Tour.

UNFINISHED BUSINESS

PΕ	NDI	NG
RE	PO	RT

MOTION #19-522

Councillor Kolodychuk

Moved that the October 22, 2019 Pending Report be accepted as presented.

CARRIED.

TOWN OF FAIRVIEW GPRC PROMOTIONS

MOTION #19-523

Councillor Kolodychuk

Moved that Council deny funding one half of the cost to purchase bags for the GPRC Student Bag Project for purchases made by the Town of Fairview in the remainder of 2019.

CARRIED.

MOTION #19-524 Councillor Kolodychuk

Moved that Council deny funding one half of the cost to purchase bags for the 2020 GPRC Student Bag Project with the Town of Fairview. Further, the MD of Fairview will look into alternative promotional support.

CARRIED.

Council broke at 11:57 a.m. Council resumed at 12:06 p.m. CARES GRANT

MOTION #19-525 Councillor Adams

Moved that Council provide a letter of support to be included in the CARES Grant Application for the Regional Growth Plan Project managed by the Town of Fairview.

CARRIED.

NEW BUSINESS

GPRC -NEW

PRESIDENT

AND CEO

MOTION #19-526

Councillor Kolodychuk

Moved that Council accept the letter

from GPRC as information.

CARRIED.

FAIRVIEW

FIRE

DEPARTMENT -

SCBA FUNDING

REQUEST

MOTION #19-527

Councillor Skrepnek

Moved that Council approve the purchase of 12 new SCBA cylinders for the Fairview Fire Department at an estimated cost of \$14,020.80 plus GST to be funded from the Highway

Call Fund reserve.

CARRIED.

RURAL CRIME

WATCH GROUP

MOTION #19-528

Councillor Adams

Moved that Council approve municipal support to establish and maintain a local rural crime watch group, including municipal representation on a local group Board as set out at the October 22, 2019 Organizational Meeting.

CARRIED.

PREDA – PLANT PROTEIN ALLIANCE

OF ALBERTA

MOTION #19-529

Councillor Wieben

Moved that Council accept the PREDA – Plant Protein Alliance of

Alberta as information.

CARRIED.

VSI SERVICES – 2020 LEVEL OF SUPPORT

MOTION #19-530

Councillor Kolodychuk

Moved that Council approve a 2020 VSI contribution rate of 60/40% with no changes to service fees or limits.

CARRIED.

ALBERTA COMMUNITY CRIME **PREVENTION ASSOCIATION**

CONFERENCE **MOTION #19-531**

Councillor Adams

Moved that Council accept the **Alberta Community Crime Prevention Association Conference as** information.

CARRIED.

2020 SALARY GRID

MOTION #19-532 Councillor Adams

Moved that Council approve the 2020 Salary Grid with 0% change from the 2019 Salary Grid.

CARRIED.

HAMLET LIGHT UP CONTEST

MOTION #19-533 Councillor Skrepnek

Moved that the Hamlet Light Up judging date in Bluesky and Whitelaw be determined at later date. Further, to award 1st Place with \$100.00 Chamber Change, 2nd Place with \$80.00 Chamber Change and 3rd Place with \$50.00 Chamber Change for each Hamlet.

CARRIED.

2019 CHRISTMAS MD HOURS OF OPERATION

MOTION #19-534 Councillor Wieben

Moved that Council provide MD Staff with December 27, 30 and 31, 2019 as paid floater days off. Further, continuance of the paid floater days will be reviewed annually.

CARRIED.

CARRIED.

STAFF APPRECIATION CHRISTMAS BONUS AND PARTY

MOTION #19-535 Councillor Adams

Moved that Council accept the Staff **Appreciation Christmas Bonus and** Party as information.

CULVERT REPLACEMENT ON TOWNSHIP **ROAD #811**

MOTION #19-536 Councillor Kolodychuk

Moved that Council approve replacement of the culvert on Township Road #811 as per the estimate provided by Northern Road Builders \$48,800.00 to include supply and placement of riprap to be funded by Federal Gas Tax funds or Public Works Reserve.

CARRIED.

INFORMATION ITEMS

Council was presented with the following information for review:

- 12A Correspondence:
 - i. Letter to New Horizons Crafts n' Games Whitelaw Drop In Center
 - ii. Letter to Alberta Justice and Solicitor General
- 12B RMA Media Release Encourages Prime Minister to Engage Rural Representatives in Alberta and Saskatchewan
- 12C RMA Cannabis Enforcement Funding
- 12D Alberta Crop Report
- 12E Review of the Tobacco and Smoking Reduction Act
- 12F WSP Hospitality Suite Invitation RMA Convention
- 12G Moonlight Madness Business Decorating Contest
- 12H MD of Greenview Invite Hospitality Suite RMA Convention
- 12I Alberta Council on Aging
- 12J Municipal Climate Change Action Centre Celebrating Ten Years of Real Savings
- 12K Alberta Municipal Affairs Budget 2019
- 12L RMA Bulletin Alberta Budget 2019-20: The Facts
- 12M RMA Bulletin Alberta Budget 2019-20: Initial Analysis

MOTION #19-537

Councillor Wieben

Moved that Council accept the information items as presented.

CARRIED.

COUNCIL MEETING

Next Council Meeting scheduled for November 26, 2019.

ADJOURNMENT

MOTION #19-538

Reeve Johnson

Moved that the November 5, 2019 Council Meeting be adjourned at 12:52 p.m.

CARRIED.

CAO



MUNICIPAL DISTRICT OF FAIRVIEW #136

act Company

Bank Reconciliation

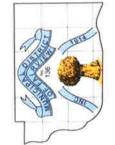
September 30, 2019

10,250,603.25	\$ 41,403.32	\$	12.995.01	\$	66.03E,er	\$	£7.643,671,01	\$ Net Balance Month End
34.781,38	\$ =	\$	-	\$	E	\$	34.781,28	\$ seupedO gnibnststuO sseJ
07.077,21£,01	\$ 41,403.32	\$	12.992,01	\$	66 [.] 098 [.] 61	\$	81.717,445,01	\$ Istotdu2
09.910,4	\$ 5	\$	্যের	\$	i.	\$	09.610,4	\$ Outstanding Deposits
10,311,751.20	\$ 41,403.32	\$	12.995,01	\$	19,350.99	\$	89.768,042,01	\$ Bank Statement Balance
10,250,603.25	\$ 41,403.32	\$	12.995,01	\$	19,350.99	\$	£7.643,671,01	\$ Net Balance Month End
67.07	\$ ė	\$	3.00	\$	-	\$	67.78	\$ NSF/Stop Pmt/Service Charges/Adj
12,273,23	\$ -	\$	-	\$	謹	\$	£2.£72,21	\$ Utilities
49.468,S21	\$ ·=	\$) =	\$	-	\$	122,694.64	\$ Payroll
73.033,857	\$ (=	\$	9 =	\$	_	\$	73.033,857	\$ A/P Disbursements
			,					
84.291,421,11	\$ 41,403.32	\$	12,202,01	\$	66.03£,er	\$	96.351,530,11	\$ Subtotal
18,632.44	\$ 15.52	\$	6.35	\$	65.1	\$	66.866,81	\$ Interest Earned
975,732.94	\$) é	\$	0 2	\$	-	\$	\$49.287,87 <u>6</u>	\$ Current Month Deposits
10,129,827.10	\$ 18.775,14	\$	98.362,01	\$	04.948.40	\$	10,058,804.03	\$ Balance Forward
atrinoco IIA	sbeect.	η <mark>Π</mark>	rust Account	ıΤ	ust Account	Ψ	Account	
IstoT	Tax Sale		ublic Land	1	Cemetery		General	
			1	IOI	CREDIT UN			



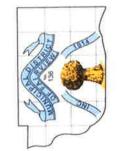


Prior year Vear to date 2019 Budget YTD Variance		6,433,812.04 6,471,463.00	1,764,324.43 1,581,500.00 (182,	00:002	29,217.29 2,500.00 12,500.00 10,	937.00 330.00	40,563.32 76,97.3.63 606,200.00 329,220,73	68 919.71 58 589.79 173 800 00 115 210 21	28.021.47 75.000.00	102 769 75 153 700 00	18,466,40 27,000,00	16,323.00 16,000.00	8,300.00 86,000.00 77	23,039.13 25,002.43 25,400.00	175,985.25 171,644.50 189,630.00	100,000.00 225,000.00 125,000.00	7,559,287.22 8,807,057.66 9,644,693.00 837,635.34
ı	REVENUES	General 6,3	ration	Policing	Fire Protection	Utilities/ByLaw Enforcement	Public vvoiks Safetv	Airort	Gravel	Water	Sewer	Waste Management	Cemeteries	Economic and Land Development		Parks & Rec	Total Revenues 7,5

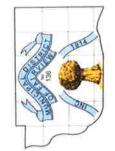


REVENUES	Prior year	Year to date	2019 Budget YTD	Variance
General: 1-00-111-00 RESIDENTIAL TAXES 1-00-112-00 COMMERCIAL TAXES 1-00-113-00 INDUSTRIAL TAXES 1-00-114-00 FARMLAND TAXES 1-00-114-00 FAQUISITION - Designated Industrial Property 1-00-117-00 REQUISITION - Provincial School Tax 1-00-118-00 REQUISITION - Provincial School Tax 1-00-110-00 PENALTIES ON TAXES 1-00-510-00 PENALTIES ON TAXES 1-00-528-00 OTHER INTEREST CHG ON ALL A/R 1-00-551-00 INTEREST EARNED ON GENERAL ACCOUNTS 1-00-557-00 DIVIDENDS	1,516,624.06 166,259.87 1,549,994.20 625,197.77 5,552.64 2,355,500.53 22,003.01 415.32	1,166,080.47 151,199.86 1,440,407.38 518,827.88 12,643.95 890,940.30 149,862.18 1,953,423.55 27,569.98 290.00 272.41 122,237.94 56.14	1,169,135.00 148,927.00 1,441,844.00 518,580.00 12,644.00 873,685.00 149,975.00 1,953,423.00 30,000.00 750.00 170,000.00	3,054,53 (2,272.86) 1,436.62 (247.88) 0.05 (17,255.30) 112.82 (0.55) 2,430.02 (290.00) 47,762.06 2,443.86
Total General	6,361,160.95	6,433,812.04	6,471,463.00	37,650.96
Administration: 1-12-410-00 SALE OF GOODS AND SERVICES 1-12-411-00 SALE OF MAPS 1-12-415-00 TAX CERTIFICATES 1-12-580-00 MISC. REVENUE 1-12-590-00 OTHER REVENUES FROM OWN SOURCES 1-12-50-00 Due from Operations 1-12-850-00 MSI GRANT-CAPITAL 1-12-860-00 MSI GRANT - OPERATING 1-12-764-00 TRANSFER FROM OPERATING RESERVE	22,260.48 1,071.49 995.00 11,262.24 1,541.22 549,665.00 73,971.00	22,635.78 1,061.98 1,075.00 750.00 911.67 1,099,330.00 564,605.00 73,955.00	32,000.00 2,500.00 1,500.00 1,500.00 1,000.00 938,000.00 73,000.00 132,000.00	9,364,22 1,438.02 425.00 750.00 88.33 (161,330.00) (164,605.00) 132,000.00
Total Administration	660,766.43	1,764,324.43	1,581,500.00	(182,824.43)
Policing: 1-21-530-00 FINES	200.00		750.00	750.00
Total Policing	200.00	£.	750.00	750.00
Fire Protection: 1-23-350-00 FROM OTHER LOCAL GOVERNMENTS 1-23-510-00 FIRE - RECOVERED COSTS	2,500.00 26,717.29	2,500.00	2,500.00	10,000.00
Total Fire Protection	29,217.29	2,500.00	12,500.00	10,000.00
Utilities/ByLaw Enforcement: 1-26-510-08 ANIMAL CONTROL - IMPOUND FEES 1-26-525-08 ANIMAL CONTROL - TAGS/LICENSES 1-26-530-08 ANIMAL CONTROL - FINES/PENALTIES 1-26-590-00 OTHER REVENUE	270.00 340.00 100.00 227.00	40.00 240.00 50.00	300.00 350.00 100.00	260.00 110.00 50.00
Total Utilities/ByLaw Enforcement	937.00	330.00	750.00	420.00

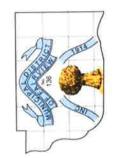
Public Works:



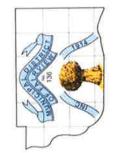
	Prior year	Year to date	2019 Budget YTD	Variance
1-32-413-00 SALES - DUST CONTROL 1-32-841-00 COND GRANT-FED GAS TAX FLIND (ndcc)	21,665.14	64,050.73	40,000.00	(24,050.73)
1-32-900-00 OTHER REVENUES 1-32-410-00 SALE OF GOODS AND SERVICES 1-32-410-00 SALE OF SNOWPI OW FI AGS	19,432.67 10.00	12,923.12	12,000.00	(923.12)
1-32-4 12-00 SALE OF SNOWPLOW FLAGS 1-32-414-00 OVERWEIGHT PERMIT FEES 1-32-764-00 DUE FROM RESERVES 1-32-843-00 COND GRANT - PROV DISASTER RECOVERY PRGM	4,400.00 875.71		500.00 223,700.00 150,000.00	500,00 223,700,00 150,000.00
Total Public Works Safety	46,383.52	76,973.85	606,200.00	529, 226.15
Airport: 1-33-350-00 FROM OTHER LOCAL GOVERNMENTS 1-33-410-00 SALE OF GOODS AND SERVICES-FUEL 1-33-590-00 AIRPORT PARKING & RENTAL 1-33-590-00 OTHER REVENUES 1-33-900-00 OTHER REVENUES 1-33-900-00 OTHER REVENUES	31,042.82 32,271.82 1,033.34 4,571.73	19,190.16 31,336.33 1,033.34 1,801.95 5,228.01	71,000.00 45,000.00 1,000.00 1,800.00 6,500.00	51,809.84 13,663.67 (33.34) (1.95) 1,271.99
Total Airport	68,919.71	58,589.79	173,800.00	115,210.21
Gravel: 1-35-430-10 SALE OF GOODS AND SERVICES	57,628.48	28,021.47	75,000.00	46,978.53
Total Gravel	57,628.48	28,021.47	75,000.00	46,978.53
Water: 1-41-410-00 SALE OF GOODS AND SERVICES-PENALTIES 1-41-410-16 SALE OF GOODS AND SERVICES - Bluesky 1-41-410-17 SALE OF GOODS AND SERVICES - Whitelaw 1-41-420-16 BLUESKY HAMLET WATER TRUCK FILL STATION 1-41-420-17 WHITELAW HAMLET WATER TRUCK FILL STATION 1-41-590-00 OTHER REVENUE FROM OWN SOURCES 1-41-764-00 DUE FROM RESERVE	957.81 35,835.63 13,117.70 27,704.88 8,847.67 12,193.50	1,477.15 36,637.90 14,063.10 25,296.70 10,410.05 14,884.85	1,200.00 54,000.00 20,000.00 34,000.00 13,000.00 20,000.00	(277.15) 17,362.10 5,936.90 8,703.30 2,589.95 5,115.15
Total Water	98,657.19	102,769.75	153,700.00	50,930.25
Sewer: 1-42-410-16 SALE OF GOODS AND SERVICES 1-42-410-17 SALE OF GOODS AND SERVICES 1-42-764-00 DUE FROM RESERVE	7,468.07 7,475.00	9,293.40 9,173.00	11,000.00 10,000.00 6,000.00	1,706.60 827.00 6,000.00
Total Sewer	14,943.07	18,466.40	27,000.00	8,533.60
Waste Management: 1-43-410-16 SALE OF GOODS AND SERVICES 1-43-410-17 SALE OF GOODS AND SERVICES	6,101.20 6,048.00	8,482.50 7,840.50	8,400.00	(82.50) (240.50)
Total Waste Management	12,149.20	16,323.00	16,000.00	(323,00)
Cemeteries: 1-56-350-00 CONTRIBUTIONS FROM OTHER LOCAL GOVERNMENT	7,500.00	7,500.00	27,500.00	20,000.00



1-56-410-00 SALE OF GOODS AND SERVICES 1-56-590-00 REVENUE FROM OWN SOURCES 1-56-920-00 TRANSFERRED FROM RESERVE	Prior year 1,500.00	Year to date 800.00	2019 Budget YTD 1,500.00 18,000.00 39,000.00	Variance 700.00 18,000.00 39,000.00
Total Cemeteries	00.000,6	8,300.00	86,000.00	77,700.00
Economic and Land Development:: 1-61-410-00 SALE OF GOODS & SER REZONING FEE 1-61-510-00 DEVELOPMENT PERMITS 1-61-560-00 Rental / Lease Revenue (MD Land)	400.00 1,790.00 20,849.13	200.00 3,492.00 21,310.43	400.00 5,000.00 20,000.00	200.00 1,508.00 (1,310.43)
Total Economic and Land Development	23,039.13	25,002.43	25,400.00	397.57
ASB: 1-62-560-00 EQUIPMENT RENTAL AND LEASE REVENUE 1-62-590-00 OTHER REVENUE FROM OWN SOURCES 1-62-840-00 COND. GRANT - PROV ASB 1-62-900-00 OTHER REVENUES 1-62-410-00 SALE OF GOODS AND SERVICES 1-62-920-00 TRANSFERRED FROM RESERVES	2,250.00 168,359.00 5,376.25	3,055.00 25.00 168,359.00 205.50	3,500.00	445.00 (25.00) 1.00 (205.50) 17,770.00
Total ASB	175,985.25	171,644.50	189,630.00	17,985.50
Parks & Rec: 1-72-840-00 PVCRTS ACP GRANT 2019 1-72-764-00 DUE FROM RESERVES 1-72-900-00 OTHER REVENUES		100,000.00	100,000.00 118,000.00 7,000.00	118,000.00 7,000.00
Total Parks & Rec Total Revenues	7,559,287.22	100,000.00	225,000.00 9,644,693.00	125,000.00 837,635.34
EXPENSES				
General: 2-00-751-00 GRANDE PRAIRIE CATHOLIC SCHOOL DIVISION #28 2-00-752-00 SCHOOL FOUNDATION PROGRAM 2-00-753-00 DESIGNATED PROPERTY ASSESSMENT REQUISITION 2-00-755-00 NORTH PEACE FOUNDATION	76,633.71 578,630.15 5,403.21 112,409.16	51,089.14 578,630.15 12,644.06 112,480.90	102,178.00 771,507.00 12,644.00 149,975.00	51,088.86 192,876.85 (0.06) 37,494.10
Total General	773,076.23	754,844.25	1,036,304.00	281,459.75
Council: 2-11-132-00 AMEB BENEFITS 2-11-141-00 COUNCIL TRAINING 2-11-151-11 MEETING FEES (DIVISION 1) 2-11-151-12 MEETING FEES (DIVISION 3) 2-11-151-14 MEETING FEES (DIVISION 4) 2-11-151-15 MEETING FEES (DIVISION 5) 2-11-211-11 MILEAGE & LODGING (DIV. 1) 2-11-211-12 MILEAGE & LODGING (DIV. 2)	8,010.71 800.00 16,918.16 11,982.32 7,952.90 9,625.00 11,062.60 4,414.74 2,445.25	8,144.01 7,120.75 16,365.78 14,668.66 11,450.16 9,750.00 11,005.16 6,138.14 4,749.17	11,000.00 7,000.00 30,000.00 30,000.00 25,000.00 36,000.00 30,000.00 7,000.00 7,000.00	2,855.99 (120.75) 13,634.22 15,331.34 13,549.84 26,250.00 18,994.84 861.86 2,250.83

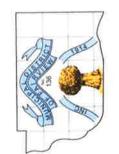


Variance 4,492,43 5,733.13 5,820.64 (114.29) 142.86 328.57 328.57 242.85 (4,540.28) 3,500.00	109,542.65	156,061.17 5,813.90 14,310.18 17,722.37 2,950.70 4,299.76 5,090.01 1,518.00 1,132.70 3,148.84 10,933.86 2,274.43 9,204.44 12,553.39 20,973.86 2,244.38 9,204.44 12,553.39 20,973.86 2,349.63 3,338.63 3,338.63 3,338.63 3,338.63 3,338.63 3,338.63 3,572.57 (1,852.28) 3,572.57 (10,000.00 10,000.00	366,673.84
7,000.00 8,000.00 8,000.00 500.00 500.00 500.00 500.00 7,300.00 3,500.00	219,300.00	488,800.00 23,468.00 30,780.00 30,780.00 62,147.00 8,399.00 12,000.00 12,000.00 3,500.00 3,500.00 13,000.00 13,000.00 20,000.00 28,000.00 28,000.00 15,000.00 16,000.00 15,000.00 16,000.00 16,000.00 17,000.00 18,000.00 18,000.00 19,000.00 11,500.00 11,500.00 11,500.00 11,500.00	1,090,194.00
Year to date 2,507.57 2,266.87 2,179.36 614.29 357.14 171.43 171.43 257.15	109,757.35	332,738.83 17,654.10 16,469.82 34,424.63 5,448.30 700.24 6,909.99 911.13 1,982.00 11,244.23 4,367.30 11,785.62 22,795.56 7,446.61 54,020.18 30,548.72 5,020.18 30,548.72 5,020.18 30,548.72 5,020.18 30,548.72 5,020.18 30,548.72 5,020.18 30,548.72 5,020.18 11,661.37 9,852.28 11,661.37 9,852.28 14,661.37 9,852.28 14,661.37 9,852.28 14,660.56 22,643.05 14,27.43 16,289.88 16,289.88 16,289.88	723,520.16
Prior year 1,975.31 2,651.74 3,153.56 242.86 200.00 114.29 264.84 371.44 4,145.00	86,330.72	299,623.60 15,813.81 17,333.74 35,233.72 3,913.18 1,776.86 7,588.57 9,035.85 2,035.85 10,400.14 14,539.91 13,743.32 6,26.23 10,38.55 1,038.55 1,038.55 1,038.55 1,038.55 1,038.55 1,555.49 52,777.45 7,676.12 15,742.90 23,752.63 16,289.88 16,289.88 16,289.88	809,450.71
2-11-211-13 MILEAGE & LODGING (DIV. 3) 2-11-211-14 MILEAGE & LODGING (DIV. 4) 2-11-211-15 MILEAGE & LODGING (DIV. 5) 2-11-213-11 MEAL ALLOWANCE (DIV. 1) 2-11-213-12 MEAL ALLOWANCE (DIV. 2) 2-11-213-13 MEAL ALLOWANCE (DIV. 3) 2-11-213-15 MEAL ALLOWANCE (DIV. 4) 2-11-213-15 MEAL ALLOWANCE (DIV. 5) 2-11-213-00 COUNCILOR CONFERENCE FEES	Total Council	Administration: 2-12-11-00 SALARIES 2-12-130-00 ER SHARE - CPPIEI 2-12-130-00 EMPLOYER'S SHARE LAPP 2-12-130-00 WORKERS COMPENSATION BOARD 2-12-134-00 EMPLOYER'S SHARE LAPP 2-12-14-00 STAFF TRAINING 2-12-213-00 MEAL ALLOWANCE 2-12-213-00 MEAL ALLOWANCE 2-12-214-00 EMPLOYEE MEMBERSHIP&CONFERENCE FEES 2-12-214-00 EMPLOYEE MEMBERSHIP ACONFERENCE FEES 2-12-214-00 MUNICIPAL MEMBERSHIP FEES 2-12-210-00 ADVERTISING 2-12-221-00 ADVERTISING 2-12-230-00 COMPUREN SERVICES 2-12-230-00 COMPUREN SERVICES 2-12-230-00 COMPUREN SERVICES 2-12-250-00 REPAIRS OF BUILDING 2-12-250-00 REPAIRS OF BUILDING 2-12-250-00 REPAIRS OF BUILDING 2-12-250-00 CONTRACTED SERVICES - JANITOR 2-12-250-00 CONTRACTED SERVICES - JANITOR 2-12-250-00 RENTAL & LEASE OF EQUIPMENT 2-12-27-00 ONTRACTED SERVICES 2-12-30-00 UNBUR CHARGES 2-12-30-00 UNBUR CHARGES 2-12-30-00 CANCELLATION OF TAXES 2-12-30-00 CANCELLATION OF TAXES 2-12-30-00 CANCELLATION SERVICES 2-12-30-00 CANCELLATION SERVICES 2-12-30-00 CASH OVER/SHORT 2-12-30-00 ORNITE-OFF OF BAD DEBT 2-12-20-00 ASSESSMENT REVIEW BOARD MEMBER COSTS 2-12-20-00 TRANSTER TO OPERATING RESERVE	Total Administration



	Prior year	Year to date	2019 Budget YTD	Variance
Policing: 2-21-256-00 RURAL CRIME WATCH COSTS			1,500.00	1,500.00
Total Policing			1,500.00	1,500.00
Fire Protection: 2-23-256-00 FIRE DEPT. EXPENSES 2-23-274-00 INSURANCE 2-23-770-00 GRANTS TO ORGANIZATIONS 2-23-764-00 TRANSFER TO RESERVE	29,976.47 1,459.19 500.00	39,278.20 959.16	93,000.00 1,500.00 500.00 30,000.00	53,721.80 540.84 500.00 30,000.00
Total Fire Protection	31,935.66	40,237.36	125,000.00	84,762.64
Public Safety: 2-24-141-00 EMERGENCY PLANNING - TRAINING 2-24-213-00 EMERGENCY PLANNING - MEAL ALLOWANCE 2-24-256-00 CONTRACTED SERVICES - DISPATCH SERVICES 2-24-520-00 EMERG. PLAN SMALLS TOOLS/SUPPLIES 2-24-211-00 EMERGENCY PLANNING- LODGING AND MILAGE	752.44 76.72 5,397.72 838.83	775.32 133.78 5,613.63 1,174.25	2,500.00 300.00 5,400.00 2,500.00 500.00	1,724.68 166.22 (213.63) 1,325.75 500.00
Total Public Safety	7,065.71	7,696.98	11,200.00	3,503.02
Ambulance and Health: 2-25-256-00 MEDICAL CLINIC OPERATING COSTS 2-25-770-00 GRANTS TO ORGANIZATIONS	8,049.00 2,509.50	35,558.50	35,550.00	(8.50)
Total Ambulance and Health	10,558.50	35,558.50	35,550.00	(8.50)
Utilities/Bylaw Enforcement: 2-26-111-00 SALARIES 2-26-130-00 ER SHARE - CPP/EI 2-26-132-00 AMEB BENEFITS 2-26-134-00 EMPLOYER'S SHARE LAPP 2-26-134-00 EMPLOYER'S SHARE LAPP 2-26-141-00 STAFF TRAINING 2-26-141-00 STAFF TRAINING 2-26-211-00 LODGING AND MILEAGE 2-26-211-00 TELEPHONE 2-26-211-00 TELEPHONE 2-26-211-00 GPS Equip and Fees 2-26-211-00 GPS Equip and Fees 2-26-211-00 GPS Equip and Fees 2-26-211-00 FELEPHONE 2-26-211-00 FUEL AND OIL 2-26-221-00 FUEL AND OIL 2-26-521-00 FUEL PARTS & REPAIRS 2-26-211-00 EMPLOYEE MEMBERSHIP&CONFERENCE FEES 2-26-211-00 EMPLOYEE MEMBERSHIP&CONFERENCE FEES 2-26-211-00 FREIGHT & EXPRESS	5,075.31 288.99 370.23 532.30 428.02 1,226.92 660.00 1,316.24 1,363.04 2,582.57 6,379.30 2,231.86 2,231.86 157.14 114.56	5,097.50 301.11 378.00 495.27 1,096.87 285.72 3,856.65 414.28 471.14 400.00 1,863.75 1,419.04 1,106.52 4,268.51 112.90 48.08	7,391.00 316.00 503.00 819.00 919.00 1,000.00 750.00 1,700.00 1,700.00 2,500.00 2,500.00 2,500.00 2,000.00 150.00 2,000.00 2,000.00 2,000.00 3,000.00	2,293.50 14.89 125.00 323.73 (177.87) 714.28 143.35 335.72 528.86 500.00 3,136.25 280.96 1,393.48 4,731.49 2,387.10 451.92 2,000.00 150.00 3,000.00 3,000.00
i otal Utilities/bylaw Entorcement	25,040,54	21,013.34	44, 140.00	22, 332.00



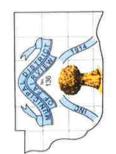


Variance

Year to date 2019 Budget YTD

Prior year

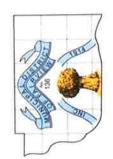
Airport: 2-33-111-00 SALARIES 2-33-130-00 ER SHARE CPP/EI 2-33-132-00 AMEB BENEFITS	6,344.01 361.24 462.09	6,371.98 376.53 471.32	9,239.00 400.00 630.00	2,867.02 23.47 158.68
2-33-134-00 ER SHARE LAPP 2-33-135-00 WORKERS COMPENSATION BOARD	665.41 346.50	619.12 488.96	1,000.00 750.00	380.88
2-33-210-00 FREIGHT & EXPRESS 2-33-217-00 TELEPHONE 2-33-224-00 MFMRERSHIPS	2,257.42	2,112.96 650.00	3,500.00	(24.32) 1,387.04 100.00
2-33-256-00 CONTRACTED SERVICES (GENERAL) 2-33-256-00 CONTRACTED SERVICES (JANITOR)	14,410.00	23,015.00	28,000.00	4,985.00
2-33-270-00 LICENTIS & PERMITS 2-33-274-00 INSTIBANCE	395.00	395.00	450.00	55.00
2-33-518-00 PROMOTIONS/PUBLIC RELATIONS	1,500.00	1,500.00	1,500.00	00.4
2-33-520-00 SMALL TOOLS/SUPPLIES 2-33-521-00 FUEL AND OIL	2,087.64 22,275.21	13,926.08 12,800.00	7,500.00	(6,426.08) 27,200.00
2-33-525-00 PARTS FOR REPAIRS	1,920.00	1,989.60	7,500.00	5,510.40
Z-33-540-00 UTILITIES 2-33-810-00 BANK/VISA CHARGES	8,994.75	8,823.13	13,000.00	4,176.87
	860.14		2,500.00	2,500.00
2-33-211-00 LODGING AND MILEAGE 2-33-213-00 MFAL ALLOWANCE	1,073.51 157 14		2,500.00	2,500.00
2-33-221-00 ADVERTISING	1,429.50		1,500.00	1,500.00
2-33-258-00 MONITORING & MAINTENANCE 2-33-764-00 TRANSFER TO RESERVE			10,500.00	10,500.00
Total Airport	72,614.61	80,343.46	240,619.00	160,275.54
in a discontinuo.				
2-34-111-00 Salaries	251,769.26	269,150.34	319,045.00	49,894.66
2-34-130-00 ER SHARECPP/EI	16,000.55	17,470.59	17,394.00	(76.59)
2-34-132-00 AMEB BENEFITS	13,298,28	14,984.60	19,685,00	4,700.40
2-34-134-00 EK SHAKE LAFF 2-34-135-00 WORKFRS COMPENSATION BOARD	1,589.73	3,477,55	3,412.00	0,774.04
2-34-215-00 FREIGHT & EXPRESS	4,444.70	2,882.67	4,000.00	1,117.33
2-34-219-00 GPS EQUIPMENT & FEES	3,291.50	2,470.01	4,200.00	1,729.99
2-34-251-00 CONTRACTED LABOUR - GRADERS	12,407.71	(2,188.68)	7,500.00	9,688.68
2-34-520-00 SMALL TOOLS & SUPPLIES	1.623.97	4.270.61	3,500.00	(770.61)
2-34-521-00 FUEL & OIL	185,853.39	135,737.88	275,000.00	139,262.12
2-34-522-00 BLADES & PICKS	31,821.58	27,740.40	45,000.00	17,259.60
Z-34-3Z4-UU IIKES & IIKE KEPAIKS - GRADEKS 2-34-525-00 PARTS FOR GRADERS	069.30 17 914 68	17 768 31	25,000,00	7 231 69
2-34-540-00 UTILITIES	1,056.10	961.37	1,500.00	538.63
2-34-217-00 TELEPHONE	515.48		1,000.00	1,000.00
Total Grading	568,512.10	537,714.56	775,385.00	237,670.44
Gravel:	04 070 90	00 696 90	704 050 00	4 106 00
2-35-111-00 SALARIES HAULING 2-35-111-10 SALARIES LOADING 2-35-130-00 FR SHARE CPP/EI-HAULING	27,421.56 5.700.60	29,779.65 6,440.95	34,632.00	4, 130.00 4, 852.35 2,653.05
ב-20-100-00 בוז כן ולודו כן ולודו כן היודו מייסרים בייסרים ביי)		1



Year to date 2019 Budget YTD Variance 2,007.59 2,460.00 452.41 5,991.66 6,500.00 508.34 2,500.70 3,000.00 1,869.89 7,130.11 4,000.00 1,071.31 3,230.61 2,537.00 693.61 494.65 5,000.00 5,35 42,871.73 45,000.00 2,128.27 1,015.19 125,000.00 2,128.27 28,875.00 50,000.00 2,128.00 9,778.39 10,000.00 21,125.00 9,778.39 10,000.00 21,125.00 11,020.11 10,000.00 21,125.00 11,020.11 10,000.00 27,125.00 12,838.69 30,000.00 17,161.31 1,777.30 2,500.00 722.70		7,646.35 11,087.00 3,440.65 15,292.73 22,173.00 6,880.27 451.78 22,173.00 6,880.27 451.78 474.00 22.22 903.57 949.00 45,43 903.57 949.00 45,43 903.57 949.00 45,43 903.57 1,509.00 1,89.49 1,131.56 1,509.00 1,89.49 1,131.56 1,509.00 377.44 1,131.56 1,509.00 377.44 1,131.56 1,509.00 377.44 1,131.56 1,509.00 377.44 1,228.00 377.44 485.11 1,485.75 2,456.00 970.25 1,485.75 2,456.00 1,287.05 2,726.11 3,000.00 3,147.05 3,500.00 1,673.25 3,662.83 3,500.00 1,673.25 3,662.83 3,500.00 1,673.25 3,462.94 4,000.00 1,673.25 3,216.65 4,000.00 1,805.78 2,194.22 4,000.00 2,761.76
Prior year 1,835.84 5,793.92 2,422.50 7,425.26 3,032.83 1,182.12 1,557.56 29,277.95 41,906.74 8,547.94 364.10 66,992.56 6,525.19 1,570.82 180,000.00	501,870.51	7,612.82 15,225.62 433.48 867.02 867.02 867.02 867.02 1,109.24 1,109.24 1,596.98 1,596.98 1,596.98 1,596.98 1,913.45 2,655.00 1,913.45 2,398.90 1,907.55 4,795.05 658.90 1,008.37 658.90 658.90 1,008.37 7,444.23 7,383.98
2-35-130-10 ER SHARE CPP/EI-LOADING 2-35-132-00 GRAVEL HAULING - AMEB 2-35-132-10 AMEB BENEFITS 2-35-134-10 GRAVEL HAULING-ER SHARE LAPP 2-35-134-10 GRAVEL LOADING-ER SHARE LAPP 2-35-135-00 WORKERS COMPENSATION BOARD 2-35-215-00 FREIGHT & EXPRESS - GRAVEL 2-35-217-00 TELEPHONE 2-35-251-00 CONTRACTED SERVICES 2-35-250-00 SMALL TOOLS/SUPPLIES 2-35-274-00 INSURANCE 2-35-274-00 INSURANCE 2-35-254-00 TIRES & TIRE REPAIR - GRAVEL EQUIP 2-35-524-00 UTILITIES 2-35-524-00 UTILITIES 2-35-510-00 INV ADJ - Whitelaw Pit 2-35-510-00 INV ADJ - Whitelaw Pit	Total Gravel	Water: 2-41-111-10 SALARIES 2-41-111-16 SALARIES 2-41-130-10 ER SHARE CPP/EI 2-41-130-10 ER SHARE CPP/EI 2-41-130-10 ER SHARE CPP/EI 2-41-130-10 ER SHARE CPP/EI 2-41-132-10 AMEB BENEFITS 2-41-132-10 ER SHARE LAPP 2-41-134-10 ER SHARE LAPP 2-41-217-17 FREIGHT & EXPRESS 2-41-215-10 FREIGHT & EXPRESS 2-41-217-17 TELEPHONE - BLUESKY 2-41-217-17 TELEPHONE - BLUESKY 2-41-256-10 CONTRACTED SERVICES (GENERAL) 2-41-256-10 CONTRACTED SERVICES (GENERAL) 2-41-256-10 CONTRACTED SERVICES 2-41-256-10 CONTRACTED SERVICES 2-41-256-10 CONTRACTED SERVICES 2-41-256-10 CONTRACTED SERVICES 2-41-250-17 SMALL TOOLS/SUPPLIES 2-41-520-16 PARTS FOR REPAIRS 2-41-520-10 UTILITIES 2-41-540-10 UTILITIES 2-41-540-10 UTILITIES

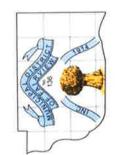


Variance 49,090.24 500.00 50,000.00	137,149.67	3,153.82	3,153.82	20.88 20.88	173.68	173.68	445.11	129.60	3,693.96	611.35	957.50	947.24	890.04	100.00	100.00	4,000.00 50.000.00	70,973.17	i.	0.35	2,170.37	1,640.00	898.76	8,123.61	00 034	2,839.41	2,989.41		17,560.68	632.99	119.87	(121.00) (146.26)	
2019 Budget YTD 90,000.00 200.00 50,000.00	276,618,00	10,163.00	10,163.00	435.00	692.00	692.00	1,126.00	800.00	4,000.00	1,000.00	3,500.00	3,000.00	4,000.00	100.00	100.00	4,000.00	99,831.00		111,880.00	2,100.00	4,000.00	4,000.00	136,480.00	000	39,900.00	40,200.00		40,778.00	1,662.00	350.00		
Year to date 40,909.76 200.00	139,468.33	7,009.18	7,009.18	414.12	518.32	518.32	680.89	670.40	306.04	388.65	2,542.50	2,052.76	3,109.96				28,857.83		111,879.65	5,929.69	2,360.00	3,101.24	128,356.39	000	37,060.59	37,210.59		23,217.32	1,029.01	230.13	146.26	
Prior year 60,452,91 200.00	155,876.20	6,978.39	6,978.39	397.38	508.27	508.27	731.96	731.96 520.36	390.00	196.67	2,392.50	1,853.79	2,907.12	67.07			27,955.19		100,332.18	5 037 28	2,846.69	4,074.17	118,775.00	00	26,852.77	27,102.77		20,372.38	774.46	245.02	141.70	
2-41-541-16 UTILITIES-BLUESKY LINE 2-41-770-00 CONTRIB TO OTHER ORGANIZATIONS 2-41-520-10 SMALL TOOLS/SUPPLIES 2-41-764-16 TRANSFER TO RESERVES	Total Water	Sewer. 2-42-111-16 SALARIES	2-42-111-17 SALARIES 2 42 420 46 EB SHABE CBREI	2-42-130-10 ER SHARE CPP/EI 2-42-130-17 ER SHARE CPP/EI	2-42-132-16 AMEB BENEFITS	2-42-132-17 AMEB BENEFITS	2-42-134-16 ER SHARE LAPP 2-42-43-47 FB SHARE LAPP	2-42-134-17 EK SHAKE LAPP 2-42-217-16 TELEPHONE	2-42-256-16 CONTRACTED SERVICES (GENERAL)	2-42-525-16 REPAIRS & MTNCE	2-42-531-17 CHEMICALS	2-42-540-16 UTILITIES	2-42-540-17 UTILITIES	2-42-525-17 REPAIRS & MINCE 2-42-215-16 FREIGHT AND EXPRESS	2-42-215-17 FREIGHT AND EXPRESS	2-42-256-17 CONTRACTED SERVICES (GENERAL) 2-42-764-16 TRANSFER TO RESERVE	Total Sewer	Waste Management:	2-43-256-10 NORTH REGIONAL LANDFILL FILL REQUISITION	2-43-236-10 CONTRACTED SERVICES (GENERAL) 2-43-256-17 CONTRACTED SERVICES (GENERAL)	2-43-259-16 RECYCLE CONTRACT FEES-BLUESKY	2-43-259-17 RECYCLE CONTRACT FEES-WHITELAW	Total Waste Management		2-51-151-00 IMEE LING FEES (MEMBER AT LARGE) 2-51-770-00 GRANTS TO ORGANIZATIONS	Total FCSS	Cemeteries:	2-56-111-00 SALARIES	2-56-135-00 WORKERS COMPENSATION BOARD	2-56-136-00 EMPLOYER'S SHARE RRSP	2-56-224-00 MEMBERSHIP FEES 2-56-256-00 CONTRACTED SERVICES	



STATE PARTIES STATE STAT	The Service Control of Ser	2-56-274-00 INSURANCE 2-56-520-00 SMALL TOOLS/SUPPLIES 2-56-521-00 FUEL AND OII	Prior year 160.62 1,391.19	Year to date 166.60 336.36	2019 Budget YTD 200.00 1,000.00	Variance 33.40 663.64 (668.55)
### SALARY S. ANE DINSPECTORS (WIN) S. ANE DINSPECTORS WORKSHOP WORKSHOP T. CONSERVATION PRGM WORKSHOP WORKSHOP WORKSHOP WARNING C. ANE BE SED INSPECTORS WARNING C. ANE WARNING C. ANE BE SED INSPECTORS WARNING C. ANE WARNING C. ANE BE SED INSPECTORS WARNING C. ANE WARNING C. ANE BE SED INSPECTORS WANNING C. AN	### Part	OD PARTS FOR REPAIRS OD TRANSFER TO CAPITAL FUNCTIONS OD TRANSFER TO RESERVE	342.67	2,881.74	500.00 38,000.00 25,000.00	(2,381.74) 38,000.00 25,000.00
## Proprient: ##	Second Residue	neteries	24,665.20	30,199.21	110,495.00	80,295.79
SING-LAND DEVELOPMENT 5,212.39 2,279.56 5,000.00 8,000.00 8,000.00 8,000.00 8,000.00 8,000.00 8,000.00 8,000.00 8,000.00 8,000.00 8,000.00 8,000.00 8,000.00 8,000.00 8,000.00 8,000.00 8,000.00 8,000.00 8,000.00 7,178.95 7,178.95 7,178.95 7,178.95 7,178.99 7,178.90 8,000.00 17,900.00 10.0	SING-LAND DEVELOPMENT 5,212.39 SING-LAND DEVELOPMENT 103,429.34 SING-LAND DEVELOR 103,600.00 11,300.00	'Land Development: 00 Staff and Member Training 00 Member-at-large meeting fees 00 LODGING AD MILEAGE	250.00 843.82	52.01 150.00 111.05	500.00	447.99 450.00 (111.05)
### Solution Programment	### 103,429.94 90,479.12 7,500.00 7 7 7 7 7 7 7 7 7	00 MEMBERSHIF FEES 00 ADVERTISING-LAND DEVELOPMENT 00 LAND DEVELOPMENT - CONTRACTED SERVICES 00 Planning Contract Services (MMSA) 00 GRANTS	5,212.39 5,527.92 83,766.00 600.00	2,279.56 1,507.50 86,279.00	5,000.00 3,500.00 86,500.00	2,720.44 1,992.50 221.00
### SALARY ### SA	### SET NOTECTORS (WI)	00 Meal Allowance 00 LAND DEVELOPMENT - SURVEY/ENGINEERING	50.86 7,178.95		7,500.00	7,500.00
g/Promotion ECON DEV TO IND/ORGS - (Econ Dev) TO OTHER LOCAL GOVT (ECON DEV) TO OTHER CON DEV TO OTHER LOCAL GOVT (ECON DEV) TO OTHER CON DEV TO O	gPromotion ECON DEV TO IND/ORGS - (Econ Dev) TO OTHER LOCAL GOVT (EVEN DEV) TO OTHER LOCAL GO	division/ Land Development	103,429.94	90,479.12	103,600.00	13,120.88
18,800.00 12,970.40 37,300.00 24 52,489.44 55,821.96 72,086.00 16 33,178.91 31,243.56 38,225.00 64,386.00 3,524.39 3,764.76 3,955.00 37,240.32 2,269.04 2,160.70 2,280.00 37,47.00 1,598.53 1,932.63 4,811.00 2,280.00 1,598.53 1,932.63 4,811.00 2,280.00 1,598.78 5,303.84 6,710.00 1,890.00 168.78 81.90 1,890.00 1,890.00 168.78 81.90 1,890.00 1,800.00 316.03 466.72 796.00 1,200.00 38.73 52.18 83.00 1,500.00 250.00 250.36 1,500.00 1,500.00 2,520.77 801.84 5,700.00 4,375.00 1,200.00 2,520.77 801.84 5,700.00 4,200.00 2,622.50 5,288.11 1,500.00 4,500.00 2,622.50 5,288.11 1,500.00 4,500.00 2,620.07 2,288.11 1,500.00 4,500.00 2,622.50 5,288.11 1,500.00 4,500.00 2,622.60 5,288.11 1,500.00 4,500.00 </td <td>52,489.44 55,821.96 72,086.00 76 33,178.91 31,243.56 38,225.00 16 22,868.98 27,240.32 64,386.00 37 3,524.39 3,764.76 3,955.00 37 2,269.04 2,160.70 2,280.00 37 1,598.53 1,932.63 4,811.00 2 4,815.78 5,810.04 7,747.00 1 85.44 1,093.40 1,890.00 1 168.78 81.90 1,88.00 1 85.44 611.58 1,177.00 1 85.44 611.58 1,500.00 1 467.13 611.58 1,500.00 1 250.00 250.36 1,500.00 1 4,375.00 10,950.00 12,000.00 1 2,622.50 5,288.11 7,000.00 4 2,779.00 3,293.32 4,000.00 1 2,779.00 3,293.32 4,000.00 1</td> <td>bevelopment: 02 Advertising/Promotion ECON DEV 02 GRANTS TO IND/ORGS - (Econ Dev) 02 GRANTS TO OTHER LOCAL GOVT (ECON DEV)</td> <td>18,800.00</td> <td>4,170.40 8,500.00 300.00</td> <td>4,200.00 17,900.00 15,200.00</td> <td>29.60 9,400.00 14,900.00</td>	52,489.44 55,821.96 72,086.00 76 33,178.91 31,243.56 38,225.00 16 22,868.98 27,240.32 64,386.00 37 3,524.39 3,764.76 3,955.00 37 2,269.04 2,160.70 2,280.00 37 1,598.53 1,932.63 4,811.00 2 4,815.78 5,810.04 7,747.00 1 85.44 1,093.40 1,890.00 1 168.78 81.90 1,88.00 1 85.44 611.58 1,177.00 1 85.44 611.58 1,500.00 1 467.13 611.58 1,500.00 1 250.00 250.36 1,500.00 1 4,375.00 10,950.00 12,000.00 1 2,622.50 5,288.11 7,000.00 4 2,779.00 3,293.32 4,000.00 1 2,779.00 3,293.32 4,000.00 1	bevelopment: 02 Advertising/Promotion ECON DEV 02 GRANTS TO IND/ORGS - (Econ Dev) 02 GRANTS TO OTHER LOCAL GOVT (ECON DEV)	18,800.00	4,170.40 8,500.00 300.00	4,200.00 17,900.00 15,200.00	29.60 9,400.00 14,900.00
52,489.44 55,821.96 72,086.00 16 33,178.91 31,243.56 38,225.00 64,386.00 37 22,868.98 27,240.32 64,386.00 37 3,524.39 3,764.76 3,955.00 37 2,269.04 2,160.70 2,280.00 2,280.00 1,598.53 1,932.63 4,811.00 2,280.00 4,815.78 5,030.84 6,710.00 1,890.00 168.78 1,093.40 1,890.00 1,890.00 168.78 466.72 796.00 1,800.00 85.44 611.58 1,177.00 1,200.00 38.73 52.18 83.00 1,500.00 1,200.00 4,375.00 10,950.00 1,500.00 1,500.00 1,200.00 2,520.77 801.84 1,200.00 1,500.00 1,200.00 4,08.72 1,200.00 1,12.31 1,500.00 1,12.00 1,200.00 2,520.77 801.84 1,500.00 1,12.00 1,12.00 1,12.00 1,12.00 1,12.00 1,12.00 1,12.00 1,12.00 1,12.00 1,12.00 1	52,489.44 55,821.96 72,086.00 16 33,178.91 31,243.56 38,225.00 64,386.00 22,868.98 27,240.32 64,386.00 37,240.00 2,269.04 2,160.70 2,280.00 37,550.00 1,598.53 1,932.63 4,811.00 2,280.00 4,815.78 5,030.84 6,710.00 1,890.00 880.44 1,093.40 1,890.00 1,880.00 168.78 81.90 1,880.0 1,880.00 316.03 466.72 736.00 796.00 447.13 611.58 1,177.00 1,500.00 250.00 250.36 1,500.00 1,500.00 2,520.77 801.84 5,700.00 4,200.00 2,520.77 801.84 5,700.00 4,000.00 2,779.00 3,293.32 4,000.00 1,500.00 2,779.00 3,293.32 4,000.00 1,500.00	iomic Development	18,800.00	12,970.40	37,300.00	24,329.60
2,269.04 2,160.70 2,280.00 1,598.53 1,932.63 4,811.00 2 4,815.78 5,030.84 6,710.00 1 880.44 1,093.40 1,890.00 168.78 81.90 188.00 316.03 466.72 796.00 85.44 661.58 1,177.00 38.73 52.18 83.00 250.00 250.36 1,500.00 1,200.00 4,375.00 10,950.00 12,000.00 1,200.00 2,622.50 5,288.11 7,000.00 1,200.00 2,622.50 5,288.11 7,000.00 1,200.00 2,622.50 5,288.11 7,000.00 1,2	2,269.04 2,160.70 2,280.00 1,598.53 1,932.63 4,811.00 2,923.80 5,030.84 6,710.00 880.44 1,093.40 1,890.00 168.78 81.90 188.00 316.03 466.72 796.00 85.44 611.58 1,177.00 85.44 611.58 1,770.00 250.00 250.36 1,500.00 100.72 100.72 350.00 4,375.00 10,950.00 12,000.00 2,520.77 801.84 5,700.00 2,520.77 801.84 5,700.00 2,779.00 3,293.32 4,000.00	17 AG. FIELDMAN SALARY 33 SALARIES - WEED INSPECTORS (WI) 35 SALARY -BRUSHER/MOWER OP 17 CPP/EI - AF	52,489.44 33,178.91 22,868.98 3,524.39	55,821.96 31,243.56 27,240.32 3,764.76	72,086.00 38,225.00 64,386.00 3,955.00	16,264.04 6,981.44 37,145.68 190.24
4,815.78 5,030.84 6,710.00 1,109.340 1,890.00 1,890.00 1,890.00 1,890.00 1,890.00 1,890.00 1,890.00 1,890.00 1,890.00 1,890.00 1,890.00 1,890.00 1,990.00 1,	4,815.78 5,030.84 6,710.00 11 880.04 880.44 1,093.40 1,890.00 168.72 85.44 66.72 796.00 85.44 467.13 611.58 11,7700 38.73 52.18 83.00 250.00 10,072 100.72 100.72 100.72 100.72 100.72 100.72 100.72 100.72 100.72 2,520.77 801.84 5,700.00 12,779.00 3,293.32 4,000.00 12,779.00 3,293.32 4,000.00 1	33 CPP/UIC - WI 35 CPP/IIC - MO	2,269.04 1 598 53	2,160.70	2,280.00	719.30
5,923.80 5,810.04 7,747.00 1,880.00 168.78 81.90 1,890.00 188.00 316.03 466.72 796.00 85.44 66.72 796.00 38.73 52.18 83.00 250.00 250.36 1,500.00 1,00.72 100.72 100.72 100.72 350.00 4,375.00 10,950.00 12,000.00 1,200.00	5,923.80 5,810.04 7,747.00 1,890.00 880.44 1,093.40 1,890.00 168.78 81.90 188.00 188.00 316.03 466.72 796.00 85.44 611.58 1,177.00 38.73 52.18 83.00 250.00 100.72 100.72 350.00 12,000.00 2,622.50 5,288.11 7,000.00 12,520.77 801.84 5,700.00 12,779.00 3,293.32 4,000.00 1	7 BENEFITS - AF	4,815.78	5,030.84	6,710.00	1,679.16
M 168.78 81.90 188.00 316.03 466.72 796.00 85.44 611.58 1,177.00 38.73 52.18 83.00 100.72 100.72 350.00 4,375.00 10,950.00 12,000.00 2,622.50 5,288.11 7,000.00 2,520.77 801.84 5,700.00 4,08.72 112.31 1,500.00	M 168.78 81.90 188.00 316.03 466.72 796.00 85.44 611.58 1,177.00 38.73 52.18 83.00 250.00 250.36 1,500.00 100.72 100.72 100.72 350.00 4,375.00 10,950.00 12,000.00 2,622.50 5,288.11 7,000.00 2,520.77 801.84 5,700.00 408.72 112.31 1,500.00 1,200.00 1,500.00 2,779.00 3,293.32 4,000.00	17 LAPP - AF 17 WCB-AF	5,923.80 880 44	5,810.04	7,747.00	1,936.96 796.60
85.44 467 13 67.13 85.44 467 13 85.44 467 13 83.00 38.73 52.18 83.00 100.72 100.72 100.72 100.72 4,375.00 10,950.00 12,622.50 5,288.11 7,000.00 12,520.77 801.84 5,700.00 14,08.72 112.31 1500.00	85.44 467.13 67.13 67.14 467.13 67.15 83.00 38.73 52.18 83.00 250.00 100.72 100.72 100.72 100.72 2,622.50 5,288.11 7,000.00 2,520.77 801.84 5,700.00 408.72 112.31 1,500.00 1	20 WCB - SOIL CONSERVATION PRGM 33 WCB - WEED INSPECTORSI	168.78	81.90	188.00	106.10
38.73 52.18 83.00 250.00 250.36 1,500.00 1 100.72 100.72 350.00 4,375.00 10,950.00 12,000.00 2,622.50 5,288.11 7,000.00 2,520.77 801.84 5,700.00 408.72 112.31 1,500.00	38.73 52.18 83.00 250.00 250.36 1,500.00 1 100.72 100.72 350.00 4,375.00 10,950.00 12,000.00 2,622.50 5,288.11 7,000.00 2,520.77 801.84 5,700.00 276.28 581.67 1,200.00 408.72 112.31 1,500.00 1 2,779.00 3,293.32 4,000.00	34 WCB - TOWN WEED INSPECTOR 35 WCR-BRUSHER/MOWER OP	85.44	611.58	1 177 00	565 42
250.00 250.36 1,500.00 1,100.72 100.72 350.00 1,200.00 1,2,622.50 10,950.00 12,000.00 1,2,520.77 801.84 5,700.00 4,276.28 581.67 1,200.00	250.00 250.36 1,500.00 1 100.72 100.72 350.00 4,375.00 10,950.00 12,000.00 1 2,522.50 5,288.11 7,000.00 1 2,520.77 801.84 5,700.00 4 276.28 581.67 1,200.00 4 2,779.00 3,293.32 4,000.00 1	9 WCB-BLACK LEG INSPECTOR	38.73	52.18	83.00	30.82
4,375.00 10,950.00 12,000.00 1,2,622.50 5,288.11 7,000.00 1,2,520.77 801.84 5,700.00 4,276.28 581.67 1,200.00 1,408.72 112.31 1,500.00 1,408.72 112.31	4,375.00 10,950.00 12,000.00 2,622.50 5,288.11 7,000.00 2,520.77 801.84 5,700.00 276.28 581.67 1,200.00 408.72 112.31 1,500.00 2,779.00 3,293.32 4,000.00	7 STAFF TRAINING - AF 3 STAFF TRAINING - WI WORKSHOP	250.00 100 72	250.36 100.72	1,500.00	1,249.64
B 2,622.50 5,288.11 7,000.00 1, 2,520.77 801.84 5,700.00 4, 276.28 581.67 1,200.00 4,	B 2,622.50 5,288.11 7,000.00 1, 2,520.77 801.84 5,700.00 4, 276.28 581.67 1,200.00 408.72 112.31 1,500.00 1, 2,779.00 3,293.32 4,000.00	6 BOARD MEMBERS - PER DIEMS	4,375.00	10,950.00	12,000.00	1,050.00
276.28 581.67 1,200.00 408.72 112.31 1,500.00	276.28 581.67 1,200.00 408.72 112.31 1,500.00 1 2,779.00 3,293.32 4,000.00	6 LODGING & MILEAGE - ASB 7 LODGING & MILEAGE - AF	2,622.50 2,520.77	5,288.11 801.84	7,000.00	1,711.89 4,898.16
77 TOTAL	SB 2,779.00 3,293.32 4,000.00	6 MEAL ALLOWANCE - ASB	276.28	581.67	1,200.00	618.33





	Prior year	Year to date	2019 Budget YTD	Variance
Total ASB	340,174.82	337,037.54	585,751.00	248,713.46
Parks & Recreation: 2-72-111-00 SALARIES 2-72-130-00 EMPLOYER'S SHARE - CPP/EI 2-72-135-00 WORKERS COMPENSATION BOARD 2-72-136-00 EMPLOYER'S SHARE RRSP 2-72-151-00 MEETING FEES (MEMBER AT LARGE) 2-72-256-00 CONTRACTED SERVICES (GENERAL)	21,482.51 1,236.94 774.46 244.94 125.00	24,248.56 1,401.93 1,029.00 230.06 450.00 2.553.75	40,778.00 3,005.00 1,662.00 273.00 500.00	16,529.44 1,603.07 633.00 42.94 50.00
2-72-274-00 INSURANCE 2-72-520-00 SMALL TOOLS/SUPPLIES 2-72-521-00 FUEL AND OIL 2-72-525-00 REPAIRS AND MAINTENANCE	7,205.37 1,431.16 3,190.53 342.69	7,781.35 1,109.38 1,556.85 980.89	9,000.00 3,000.00 5,000.00 5,000.00	1,218.65 1,890.62 3,443.15 4,019.11
2-72-540-00 UTILITIES 2-72-770-00 GRANTS TO INDIVIDUALS/ORGS. 2-72-771-00 PRATT'S LANDING 2-72-772-00 MAPLES PARK 2-72-773-00 GRANTS TO OTHER LOCAL GOVT 2-72-774-00 PVCRTS ACP GRANT EXPENDITURES 2-72-764-00 RECREATION - LAND LEASE 2-72-764-00 TRANSFER TO OPERATING RESERVE	3,182.98 11,000.00 520.00 650.00 130,721.02	3,338.69 94,600.00 872.67 2,423.05 113,500.00 9,246.85	4,500.00 138,000.00 226,675.00 100,000.00 8,000.00 25,000.00	1, 161.31 43,400.00 (872.67) (2,423.05) 113,175.00 90,753.15 8,000.00
Total Parks & Recreation	183,748.07	265,323.03	572,893.00	307,569.97
Culture: 2-74-151-00 MEETING FEES (MEMBER AT LARGE) 2-74-261-00 RENTAL OF LIBRARY 2-74-750-00 LIBRARY REQUISITION 2-74-770-00 GRANTS TO INDIVIDUALS/ORGSCULTURE 2-74-773-00 GRANTS TO OTHER LOCAL GOVT	1,625.00 8,427.95 63,057.49 7,496.00 7,069.85	450.00 8,591.30 37,929.98	3,000.00 12,000.00 64,645.00 7,000.00	2,550.00 3,408.70 26,715.02 7,000.00
Total Culture Total Expenses Net Surplus (Deficit)	87,676.29 4,973,696.25 2,585,590.97	46,971.28 4,870,736.33 3,936,321.33	86,645.00	39,673,72 4,773,956.67 (3,936,321.33)