#### MAR. 10, 2020

AGENDA OF A MEETING OF THE COUNCIL OF THE MUNICIPAL DISTRICT OF FAIRVIEW NO. 136, TO BE HELD IN THE COUNCIL CHAMBERS, MUNICIPAL DISTRICT OF FAIRVIEW NO. 136, FAIRVIEW, ALBERTA AT 9:00 A.M. ON **TUESDAY, MARCH 10, 2020.** 

#### 9:00 A.M.

- 1. CALL TO ORDER
- 2. ADOPTION OF AGENDA
- 3. ADOPTION OF MINUTES
- A. Council Meeting Minutes, February 25, 2020
- 4. FINANCE
- A. Payment of AccountsB. Bank ReconciliationC. Financial Statements
- - i. December 31, 2019 Unaudited
  - ii. January 31, 2020
- 5. STAFF REPORTS
- A. Director, Agriculture and Parks Report
- B. Director, Public Works Report
- C. CAO Report
- 6. COUNCILLOR CONCERNS

#### 11:30 A.M.

- 7. DELEGATION Glenda Farnden, STARS
- 8. DEVELOPMENT & SUBDIVISIONS
- 9. COMMITTEE/BOARD REPORTS
- 10. OLD BUSINESS
- A. Pending report from February 25, 2020
- B. Sturgeon County FCM Alberta Focused Reception

#### 11. NEW BUSINESS

- A. Peace Regional Subdivision and Development Appeal Board Clerk Appointment
- B. Berwyn Multi-Coveralls 4H Club Funding Request
- C. Airport Hangar Lot Lease Renewals Draft Lease
- D. Bylaw No. 966/DEV/2020 LUB Amendment SDAB/Development Permits
- E. PCBFA Request to Sublease

#### 12. INFORMATION ITEMS

- A. Alberta Municipal Affairs Budget 2020
- RMA Bulletin & Backgrounder Budget 2020
- C. Honourable Marc Garneau, Minister of Transportation ACAP Funding Response
- D. Barrhead & Area Regional Crime Coalition Trade Show & Conference
- E. Peace Library System Board Meeting Highlights
- F. Clear Hills County Agricultural Service Board Grant
- G. RMA Follow up from Budget 2020 discussion
- 13. NEXT MEETING
- 14. CLOSED SESSION
  - A. Fairview Co-op Seed Cleaning Plant Closed per Section of FOIP ACT RSA 2000, Chapter F-25
- 15. ADJOURNMENT

NOTE: ATTENDANCE MAY BE VIA ELECTRONIC MEANS

MAR. 10, 2020

MINUTES OF A COUNCIL MEETING OF THE COUNCIL OF THE MUNICIPAL DISTRICT OF FAIRVIEW NO. 136, HELD IN COUNCIL CHAMBERS, THE MUNICIPAL DISTRICT OF FAIRVIEW MUNICIPAL OFFICE, FAIRVIEW ALBERTA ON TUESDAY, MARCH 10, 2020 COMMENCING AT 9:00 A.M.

#### PRESENT AT THE MEETING:

#### **COUNCIL MEMBERS PRESENT:**

Peggy Johnson Reeve Ray Skrepnek Councillor James Adams Councillor Phil Kolodychuk Councillor

**REGRETS:** 

Bev Wieben

Councillor

#### **OTHERS IN ATTENDANCE**

Chief Administrative Officer Sandra Fox

Sandra Rendle Recorder Chris Eakin The Post

CALL TO <u>ORDER</u>

Reeve Johnson called the meeting to order at 9:03 a.m.

AGENDA\_

Addition: 11E - PCBFA - Request to Sublease

14A - Closed Session - Fairview Co-op Seed Cleaning Plant Closed per Section 16(1)(a)(ii) of the

**FOIP Act** 

**MOTION #20-103** 

Moved that Council adopt the agenda Councillor Skrepnek

for the March 10, 2020 regular Council meeting as presented with

above noted additions.

CARRIED.

MINUTES -

FEB. 25, 2020

**MOTION #20-104** 

Councillor Kolodychuk

Moved that Council approve the February 25, 2020 regular Council

Meeting Minutes as presented.

CARRIED.

#### **FINANCE**

**PAYMENT OF** ACCOUNTS

A list of expenditures for the period was provided for Council's review.

**MOTION #20-105** 

Councillor Adams

Moved that Council accept the Accounts Payable Report in the

amount of \$157,341.30 as

presented.

CARRIED.

**BANK** 

**RECONCILIATION** 

The Bank Reconciliation ending January 31, 2020 was provided for Council's

review. Attached as Schedule "A".

MOTION #20-106 Councillor Skrepnek

Moved that the Bank Reconciliation ending January 31, 2020 be accepted as presented.

CARRIED.

FINANCIAL STATEMENTS – DECEMBER 31, 2019 –

UNAUDITED

The unaudited Financial Statement ending December 31, 2019 was provided for Council's review. Attached as Schedule "B".

**MOTION #20-107** 

Councillor Kolodychuk

Moved that the unaudited Financial Statements ending December 31, 2019 be accepted as presented.

CARRIED.

FINANCIAL STATEMENTS – JANUARY 31, 2020

The Financial Statement ending January 31, 2020 was provided for Council's review. Attached as Schedule "C".

**MOTION #20-108** 

Councillor Adams

Moved that the Financial

Statements ending January 31, 2020

be accepted as presented.

CARRIED.

DIRECTOR, AGRICULTURE AND PARKS REPORT

The Director, Agriculture and Parks, Fred Sawchuk's report was provided to Council for review.

**MOTION #20-109** 

Councillor Kolodychuk

Moved that Council receive the Director, Agriculture and Parks

report as presented.

CARRIED.

DIRECTOR, PUBLIC WORKS REPORT

The Director, Public Works, Kevin Morrison's report was provided to Council for review.

**MOTION #20-110** 

Councillor Skrepnek

Moved that Council receive the Director, Public Works report as

presented.

CARRIED.

CAO REPORT

The Chief Administrative Officer, Sandra Fox presented her report to Council.

**MOTION #20-111** 

Councillor Adams

Moved that Council receive the Chief

Administrative Officer's report as

presented.

CARRIED.

MOTION #20-112 Councillor Skrepnek

Moved that Council appoint Councillor Adams as member to the Peace Valley Conservation Recreation and Tourism Society.

CARRIED.

**DEVELOPMENT &** 

**SUBDIVISIONS** 

No new development or subdivisions were brought forward.

COMMITTEE/
BRD REPORTS

Councillors reported on the following Board/Committee meetings they attended:

**Councillor Skrepnek** reported on the following Committee/Board Meetings from February 26, 2020 to March 10, 2020:

- March 3, 2020 - Fairview Public Library Seminar

- March 4, 2020 - North Peace Housing Foundation Meeting

**Councillor Adams** reported on the following Committee/Board Meetings from February 26, 2020 to March 10, 2020:

- February 27, 2020 - Chamber of Commerce Meeting.

- March 5, 2020 - Special Chamber of Commerce Directors Meeting.

Councillor Kolodychuk reported on the following Committee/Board Meetings from February 26, 2020 to March 10, 2020:

- March 2, 2020 Health Professional Enhancement Committee Luncheon.
- March 4, 2020 Fairview Ski Hill Meeting.
- March 5, 2020 North Peace Regional Landfill Meeting.

**Councillor Wieben** reported on the following Committee/Board Meetings from February 26, 2020 to March 10, 2020:

- Not in attendance.

**Reeve Johnson** reported on the following Committee/Board Meetings from February 26, 2020 to March 10, 2020:

- March 7, 2020 Rotary Anniversary Event.
- March 9, 2020 PVCRTS Meeting.

# UNFINISHED BUSINESS

PENDING

REPORT

**MOTION #20-113** 

**Councillor Adams** 

Moved that the February 25, 2020 Pending Report be accepted as

presented.

CARRIED.

STURGEON
COUNTY FCM ALBERTA
FOCUSED
RECEPTION

**MOTION #20-114** 

Councillor Kolodychuk

Moved that Council accept the letter from Surgeon County regarding an Alberta-focused reception at FCM as information.

CARRIED.

## **NEW BUSINESS**

PEACE REGIONAL SUBDIVISON AND DEVELOPMENT APPEAL

BOARD -

**APPOINTMENT** 

**MOTION #20-115** 

Councillor Skrepnek

Moved that Fiona Ness be designated as the MD of Fairview No. 136 nominee as a clerk to the Peace Regional Subdivision and Development Appeal Board.

CARRIED.

BERWYN MULTI-COVERALLS 4H CLUB – FUNDING

**MOTION #20-116** 

Councillor Kolodychuk

Moved that Council accept the Berwyn Multi-Coveralls 4H Club – Funding Request as information. CARRIED.

AIRPORT HANGAR LOT LEASE RENEWALS –

REQUEST

DRAFT LEASE

**MOTION #20-117** 

Councillor Adams

Moved that Council approve the Airport Hangar Lot Land Lease Agreement as presented.

CARRIED.

BYLAW NO. 966/DEV/2020 – LUB AMENDMENT – SDAB/ DEVELOPMENT

PERMITS

**MOTION #20-118** 

Councillor Skrepnek

Moved that Council give first reading to Bylaw No. 966/DEV/2020 – LUB Amendment – SDAB/Development Permits. Further, schedule a Public Hearing for 9:00 a.m., Tuesday April 14, 2020.

CARRIED.

PEACE COUNTRY BEEF & FORAGE ASSOCIATION – REQUEST TO

**SUBLEASE** 

**MOTION #20-119** 

Councillor Adams

Moved that Council allow Peace Country Beef & Forage Association to sublease the MD Farmland for the 2020 cropping year as requested. CARRIED.

# INFORMATION ITEMS

Council was presented with the following information for review:

- 12A Alberta Municipal Affairs Budget 2020
- 12B RMA Bulletin & Backgrounder Budget 2020
- 12C Honourable Marc Garneau, Minister of Transportation ACAP Funding Response
- Barrhead & Area Regional Crime Coalition Trade Show & Conference
- Peace Library System Board Meeting Highlights
- Clear Hills County Agriculture Service Board Grant
- RMA Follow up from Budget 2020 decision

#### **MOTION #20-120**

Councillor Kolodychuk

Moved that Council accept the information items as presented.

CARRIED.

# COUNCIL MEETING

Next meeting scheduled for March 24, 2020.

Chris Eakin with the Fairview Post left at 10:44 a.m.

Council broke at 10:45 a.m. Resumed at 10:50 a.m.

# CLOSED SESSION

#### **MOTION #20-121**

Councillor Skrepnek

Moved that Council close the meeting to the public for Agenda item 14A – Fairview Coop Seed Cleaning Plant - Closed Per Section 16(1)(a)(ii) of the FOIP ACT RSA 2000, Chapter F-25 at 10:50 a.m.

CARRIED.

Recorder, Sandra Rendle left at 10:50 a.m.

#### **MOTION #20-122**

Councillor Adams

Moved that Council return to the public meeting at 11:25 a.m.

CARRIED.

Meeting recessed at 11:25 a.m. to allow the return of public to the meeting.

Meeting resumed at 11:30 a.m.

Recorder, Sandra Rendle returned at 11:30 a.m.

Chris Eakin with the Fairview Post returned at 11:30 a.m.

# **DELEGATION**

Glenda Farnden and Jon Gogan with STARS Air Ambulance arrived at 11:30 a.m.

Glenda Farnden provided Council with an update on STARS.

- > Thanked Council for their continued support.
- MD of Fairview has committed \$20,000.00 per year for 2019, 2020 and 2021.
- ➤ Glenda also thanked the MD for their \$5,000.00 contribution in 2019 to the Capital Fleet Renewal Campaign.

> Since 2010 STARS has flown 116 missions in our area. This averages 11.4 missions per year.

Chris Eakin with the Fairview Post left at 11:54 a.m.

Glenda Farnden and Jon Gogan with STARS Air Ambulance left at 12:24 p.m.

**ADJOURNMENT** MOTION #20-123


Reeve Johnson

Moved that the March 10, 2020 Council Meeting be adjourned at 12:25 p.m.

CARRIED.



# **MUNICIPAL DISTRICT OF FAIRVIEW #136**



# **Bank Reconciliation**

January 31, 2020

	r									
		CREDIT UNION								
		General		Cemetery	ı	Public Land		Tax Sale	1	Total
		Account	Tı	rust Account	Т	rust Account	Pı	roceeds Acct.		All Accounts
Balance Forward	\$	8,477,385.99	\$	19,355.86	\$	10,309.68	\$	41,481.64	\$	8,548,533.17
Current Month Deposits	\$	62,052.23	\$	160.00	\$	=	\$	=	\$	62,212.23
Interest Earned	\$	15,711.35	\$	1.65	\$	6.57	\$	26.42	\$	15,745.99
Subtotal	\$	8,555,149.57	\$	19,517.51	\$	10,316.25	\$	41,508.06	\$	8,626,491.39
A/P Disbursements	\$	650,569.94	\$	<b></b>	\$	-	\$	<b>.</b>	\$	650,569.94
Payroll	\$	102,798.83	\$	<b>44</b> 9	\$	28	\$	=	\$	102,798.83
Utilities	\$	15,761.13	\$	-	\$	<b>=</b> :	\$	-	\$	15,761.13
NSF/Stop Pmt/Service Charges/Adj	\$	92.88	\$	-	\$	3.00	\$	40	\$	95.88
Net Balance Month End	\$	7,785,926.79	\$	19,517.51	\$	10,313.25	\$	41,508.06	\$	7,857,265.61
			-							
Bank Statement Balance	\$	8,171,715.57	\$	19,517.51	\$	10,313.25	\$	41,508.06	\$	8,243,054.39
Outstanding Deposits	\$	2,628.98	\$	-	\$	<b>#</b> 8	\$	-	\$	2,628.98
Subtotal	\$	8,174,344.55	\$	19,517.51	\$	10,313.25	\$	41,508.06	\$	8,245,683.37
Less Outstanding Cheques	\$	388,417.76	\$	-	\$	<b></b>	\$		\$	388,417.76
Net Balance Month End	\$	7,785,926.79	\$	19,517.51	\$	10,313.25	\$	41,508.06	\$	7,857,265.61

Signature





Unaudited
Before 2019 Audit and
Auditor year-end
Journal Entries

	Prior year	Year to date	2019 Budget YTD	Variance
REVENUES				
General	6,423,242.70	6,447,876,10	6,471,463.00	23,586.90
Administration	1,832,224.19	239,505.95	1,581,500,00	1,341,994.05
Policing	700.00	20,000,00	750,00	750.00
Fire Protection	29,217.29	2,500.00	12,500.00	10,000.00
Utilities/ByLaw Enforcement	1,057.00	5,667.08	750.00	(4,917.08)
Public Works	152,173.51	252,765.82	606,200.00	353,434.18
Safety	102, 17 0.0 1	202,700.02	000,200.00	333,434.10
Airport	130,939.13	129,870.05	173,800.00	43,929.95
Gravel	64,318.75	29,869.21	75,000.00	45,130.79
Water	128,696.35	138,008.72	153,700.00	15,691.28
Sewer	20,829.87	24,658.40	27,000.00	2,341.60
Waste Management	16,209.90	22,077.00	16,000.00	(6,077.00)
Cemeteries	23,403.62	31,829.83	86,000.00	54,170.17
Economic and Land Development	23,462.46	25,512.43	25,400.00	(112.43)
ASB	177,005.25	215,814.50	189,630.00	(26,184.50)
Parks & Rec	7,000.00	182,000.00	225,000.00	43,000.00
Total Revenues		7,747,955.09	9.644.693.00	
Total Neverlues	9,030,480.02	1,747,955,09	9,044,093.00	1,896,737.91
EXPENSES				
EXI ENGES				
General	1,029,118.96	1,037,667.65	1,036,304.00	(1,363.65)
Council	202,134.90	254,154.42	219,300.00	(34,854.42)
Administration	1,037,668.86	1,007,637.44	1,090,194.00	82,556.56
Policing			1,500.00	1,500.00
Fire Protection	111,164.83	119,352,15	125,000.00	5,647.85
Public Safety	10,926,59	11,662.78	11,200.00	(462.78)
Ambulance and Health	30,558.50	35,558.50	35,550.00	(8.50)
Utilities/Bylaw Enforcement	42,348,66	38,751,76	44,148,00	5,396.24
Public Works	2,146,443.58	1,989,830,80	3,250,298.00	1,260,467.20
Safety	9,478.18	39,836.01	44,100.00	4,263.99
Airport	223,883.32	222,015.12	240,619.00	18,603.88
Grading	769,863.04	760,229.83	775,385.00	15,155.17
Gravel	596,442.67	773,982.06	721,282.00	(52,700.06)
Water	254,540.72	257,176.40	276,618,00	19,441.60
Sewer	57,559.81	105,584.15	99,831.00	(5,753.15)
Waste Management	125,228.48	134,059.90	136,480.00	2,420.10
FCSS	28,102.77	43,810.59	40,200.00	(3,610.59)
Cemeteries	30,909.82	79,893.23	110,495.00	30,601.77
Subdivision/ Land Development	105,350.94	92,264.79	103,600.00	11,335.21
Economic Development	20,629.40	14,070.40	37,300.00	23,229.60
ASB	480,363.36	463,105.20	585,751.00	122,645.80
Parks & Recreation	337,766.22	505,626.36	572,893.00	67,266.64
Culture	93,950.87	88,777.44	86,645.00	(2,132.44)
Total Expenses	7,744,434.48	8,075,046.98	9,644,693.00	1,569,646.02
Net Surplus (Deficit)	1,286,045.54	(327,091.89)		327,091.89



REVENUES	Prior year	Year to date	2019 Budget YTD	Variance
General:				
1-00-111-00 RESIDENTIAL TAXES	1,516,624.06	1,165,869.67	1,169,135.00	3,265.33
1-00-112-00 COMMERCIAL TAXES	166,259.87	151,199.86	148,927.00	(2,272.86)
1-00-113-00 INDUSTRIAL TAXES	1,549,994.20	1,440,407.38	1,441,844.00	1,436.62
1-00-114-00 FARMLAND TAXES	625,197.77	518,793.53	518,580.00	(213.53)
1-00-116-00 REQUISITION - Designated Industrial Property	5,552.64	12,643.95	12,644.00	0.05
1-00-117-00 REQUISITION - Provincial School Tax		890,868.96	873,685.00	(17,183.96)
1-00-118-00 REQUISITION - North Peace Housing Foundation		149,850.41	149,975.00	124.59
1-00-190-00 POWER/PIPELINE INDUSTRIAL TAX	2,355,500.53	1,953,423.55	1,953,423.00	(0.55)
1-00-510-00 PENALTIES ON TAXES	30,731.95	39,610.20	30,000.00	(9,610.20)
1-00-528-00 DRILLING TAX	00,701.00	290.00	30,000.00	(290.00)
1-00-529-00 OTHER INTEREST CHG ON ALL A/R	523.91	442.33	750.00	307.67
1-00-551-00 INTEREST EARNED ON GENERAL ACCOUNTS	170,515.90		170,000.00	
1-00-557-00 DIVIDENDS		121,902.56		48,097.44
1-00-557-00 DIVIDENDS	2,341.87	2,573.70	2,500.00	(73.70)
Total General	6,423,242.70	6,447,876.10	6,471,463.00	23,586.90
Administration:				
1-12-410-00 SALE OF GOODS AND SERVICES	31,334.01	31,455.72	32,000.00	544.28
1-12-411-00 SALE OF GOODS AND SERVICES	1,614.39			
		1,347.72	2,500.00	1,152.28
1-12-415-00 TAX CERTIFICATES	1,495.00	1,350.00	1,500.00	150.00
1-12-580-00 MISC. REVENUE	14,372.87	950.00	1,500.00	550.00
1-12-590-00 OTHER REVENUES FROM OWN SOURCES	9,689.11	915.51	1,000.00	84.49
1-12-750-00 Due from Operations			938,000.00	938,000.00
1-12-764-00 TRANSFER FROM OPERATING RESERVE		129,532,00	132,000.00	2,468.00
1-12-850-00 MSI GRANT-CAPITAL	1,689,251.00		400,000.00	400,000.00
1-12-860-00 MSI GRANT - OPERATING	73,971.00	73,955.00	73,000.00	(955.00)
1-12-551-01 INT EARNED - FV Co-op Seed Cleaning Plant Loan	6,826.31			
1-12-840-00 CONDITIONAL GRANT - STEP	3,670.50			
Total Administration	1,832,224.19	239,505.95	1,581,500.00	1,341,994.05
<b>-</b>				
Policing:			LC2 V4	
1-21-530-00 FINES	700.00		750.00	750.00
Total Policing	700.00		750.00	750.00
Total Foliding	700.00		750.00	750.00
Fire Protection:				
1-23-350-00 FROM OTHER LOCAL GOVERNMENTS	2,500.00	2,500.00	2,500.00	
1-23-510-00 FIRE - RECOVERED COSTS	26,717.29	_,-,-,-,-	10,000.00	10,000.00
Total Fire Protection	29,217.29	2,500.00	12,500.00	10,000.00
Utilities/ByLaw Enforcement:				
1-26-510-08 ANIMAL CONTROL - IMPOUND FEES	390.00	40.00	300.00	260.00
1-26-525-08 ANIMAL CONTROL - TAGS/LICENSES	340.00	410.00	350.00	(60.00)
1-26-530-08 ANIMAL CONTROL - FINES/PENALTIES	100.00	50.00	100.00	50.00
1-26-590-00 OTHER REVENUE	227.00	5,167.08	100.00	(5,167.08)
1-20-000-00 OTTEN NEVENOL	221,00	J, 107,00		(0, 101.00)
Total Utilities/ByLaw Enforcement	1,057.00	5,667.08	750.00	(4,917.08)
Total Station Dynam Emolocitions	1,007.00	0,007,00	7 30.00	(7,311.00)




	Prior year	Year to date	2019 Budget YTD	Variance
Public Works: 1-32-413-00 SALES - DUST CONTROL 1-32-590-00 OTHER REVENUE FROM OWN SOURCES	21,665.14	64,050.73 8,350.00	40,000.00	(24,050.73) (8,350.00)
1-32-764-00 DUE FROM RESERVES	00 407 00	86,201.00	223,700.00	137,499.00
1-32-841-00 COND. GRANT-FED GAS TAX FUND (ndcc) 1-32-900-00 OTHER REVENUES	88,467.00 24,555.66	79,737.07 14,427.02	180,000.00	100,262.93
1-32-410-00 SALE OF GOODS AND SERVICES	10.00	14,427.02	12,000.00	(2,427.02)
1-32-412-00 SALE OF SNOWPLOW FLAGS	16,600.00			
1-32-414-00 OVERWEIGHT PERMIT FEES	875.71		500.00	500.00
1-32-843-00 COND GRANT - PROV DISASTER RECOVERY PRGM			150,000.00	150,000.00
Total Public Works Safety	152,173.51	252,765.82	606,200.00	353,434.18
Airport:				
1-33-350-00 FROM OTHER LOCAL GOVERNMENTS	84,064.71	76,973.66	71,000.00	(5,973.66)
1-33-410-00 SALE OF GOODS AND SERVICES-FUEL	39,575,46	40,927.95	45,000.00	4,072.05
1-33-560-00 AIRPORT PARKING & RENTAL	1,071,43	1,242.87	1,000.00	(242.87)
1-33-590-00 OTHER REVENUE		1,801.95	1,800.00	(1.95)
1-33-764-00 DUE FROM CAPITAL RESERVE 1-33-900-00 OTHER REVENUES	6,227.53	1,924.00 6,999.62	48,500.00 6,500.00	46,576.00 (499.62)
1-33-900-00 OTHER REVENUES	0,227.33	0,999.02	0,300,00	(499.02)
Total Airport	130,939.13	129,870.05	173,800.00	43,929.95
Gravel:				
1-35-430-10 SALE OF GOODS AND SERVICES	64,318.75	29,869.21	75,000.00	45,130.79
Total Gravel	64,318.75	29,869.21	75,000.00	45,130.79
Water:				
1-41-410-00 SALE OF GOODS AND SERVICES-PENALTIES	1,531.78	1,935.98	1,200.00	(735.98)
1-41-410-16 SALE OF GOODS AND SERVICES - Bluesky	47,975.63	48,239.15	54,000.00	5,760.85
1-41-410-17 SALE OF GOODS AND SERVICES - Whitelaw	17,898.50	18,915.30	20,000.00	1,084.70
1-41-420-16 BLUESKY HAMLET WATER TRUCK FILL STATION	33,125.72	30,517.01	34,000.00	3,482.99
1-41-420-17 WHITELAW HAMLET WATER TRUCK FILL STATION	11,118.22	13,221.43	13,000.00	(221.43)
1-41-590-00 OTHER REVENUE FROM OWN SOURCES 1-41-764-00 DUE FROM RESERVE	17,046.50	19,995.85 5,184.00	20,000.00 11,500.00	4.15 6,316.00
1-41-704-00 DOE FROM RESERVE		3, 104.00	11,500.00	0,370.00
Total Water	128,696.35	138,008.72	153,700.00	15,691.28
Sewer:				
1-42-410-16 SALE OF GOODS AND SERVICES	10,403.87	12,413.40	11,000.00	(1,413.40)
1-42-410-17 SALE OF GOODS AND SERVICES	10,426.00	12,245.00	10,000.00	(2,245.00)
1-42-764-00 DUE FROM RESERVE			6,000.00	6,000.00
Total Sewer	20,829.87	24,658.40	27,000.00	2,341.60
Wasta Management				
Waste Management: 1-43-410-16 SALE OF GOODS AND SERVICES	8,148.70	11,491.50	8,400.00	(3,091.50)
1-43-410-10 SALE OF GOODS AND SERVICES	8,061.20	10,585.50	7,600.00	(2,985.50)
	40.000.00	00.077.05	10.000.00	
Total Waste Management	16,209.90	22,077.00	16,000.00	(6,077.00)




	Prior year	Year to date	2019 Budget YTD	Variance
Cemeteries: 1-56-350-00 CONTRIBUTIONS FROM OTHER LOCAL GOVERNMENT 1-56-410-00 SALE OF GOODS AND SERVICES 1-56-920-00 TRANSFERRED FROM RESERVE 1-56-590-00 REVENUE FROM OWN SOURCES	21,603.62 1,800.00	19,264.83 800.00 11,765.00	27,500.00 1,500.00 39,000.00 18,000.00	8,235.17 700.00 27,235.00 18,000.00
Total Cemeteries	23,403.62	31,829.83	86,000.00	54,170.17
Economic and Land Development: 1-61-410-00 SALE OF GOODS & SER REZONING FEE 1-61-510-00 DEVELOPMENT PERMITS 1-61-560-00 Rental / Lease Revenue (MD Land) 1-61-900-00 OTHER REVENUES	400.00 1,880.00 21,182.46	200.00 3,952.00 21,310.43 50.00	400.00 5,000.00 20,000.00	200.00 1,048.00 (1,310.43) (50.00)
Total Economic and Land Development	23,462.46	25,512.43	25,400.00	(112.43)
ASB: 1-62-560-00 EQUIPMENT RENTAL AND LEASE REVENUE 1-62-590-00 OTHER REVENUE FROM OWN SOURCES 1-62-840-00 COND. GRANT - PROV ASB 1-62-900-00 OTHER REVENUES	3,270.00 168,359.00	3,430.00 26,050.00 168,359.00 205.50	3,500.00 168,360.00	70.00 (26,050.00) 1.00 (205.50)
1-62-920-00 TRANSFERRED FROM RESERVES 1-62-410-00 SALE OF GOODS AND SERVICES	5,376.25	17,770.00	17,770.00	(200.00)
Total ASB	177,005.25	215,814.50	189,630.00	(26,184.50)
Parks & Rec: 1-72-764-00 DUE FROM RESERVES 1-72-840-00 PVCRTS ACP GRANT 2019 1-72-900-00 OTHER REVENUES	7,000.00	75,000.00 100,000.00 7,000.00	118,000.00 100,000.00 7,000.00	43,000.00
Total Parks & Rec Total Revenues	7,000.00 9,030,480.02	182,000.00 7,747,955.09	225,000.00 9,644,693.00	43,000.00 1,896,737.91
EXPENSES				
General: 2-00-751-00 GRANDE PRAIRIE CATHOLIC SCHOOL DIVISION #28 2-00-752-00 SCHOOL FOUNDATION PROGRAM 2-00-753-00 DESIGNATED PROPERTY ASSESSMENT REQUISITION 2-00-755-00 NORTH PEACE FOUNDATION	102,178.28 771,506.87 5,554.93 149,878.88	102,416.36 772,632.70 12,644.06 149,974.53	102,178.00 771,507.00 12,644.00 149,975.00	(238.36) (1,125.70) (0.06) 0.47
Total General	1,029,118.96	1,037,667.65	1,036,304.00	(1,363.65)
Council: 2-11-130-00 ER SHARE - CPP/EI 2-11-132-00 AMEB BENEFITS 2-11-141-00 COUNCIL TRAINING 2-11-151-11 MEETING FEES (DIVISION 1) 2-11-151-12 MEETING FEES (DIVISION 2)	3,105.25 10,641.86 800.00 34,625.00 26,875.00	6,668.33 10,858.68 7,120.75 40,350.00 35,950.00	3,500.00 11,000.00 7,000.00 30,000.00 30,000.00	(3,168.33) 141.32 (120.75) (10,350.00) (5,950.00)



	Prior year	Year to date	2019 Budget YTD	Variance
2-11-151-13 MEETING FEES (DIVISION 3)	22,750.00	25,500.00	25,000.00	(500.00)
2-11-151-14 MEETING FEES (DIVISION 4)	34,250.00	42,900.00	36,000.00	(6,900.00)
2-11-151-15 MEETING FEES (DIVISION 5)	27,625.00	33,125.00	30,000.00	(3,125.00)
2-11-211-11 MILEAGE & LODGING (DIV. 1)	8,797.27	11,303.52	7,000.00	(4,303.52)
2-11-211-12 MILEAGE & LODGING (DIV. 2)	5,051.55	8,377.47	7,000.00	(1,377.47)
2-11-211-13 MILEAGE & LODGING (DIV. 3)	4,184.41	4,490.76	7,000.00	2,509.24
2-11-211-14 MILEAGE & LODGING (DIV. 4)	6,140.15	6,932.18	8,000.00	1,067.82
2-11-211-15 MILEAGE & LODGING (DIV. 5)	7,954.55	6,208.85	8,000.00	1,791.15
2-11-213-11 MEAL ALLOWANCE (DIV. 1)	400.00	842.86	500.00	(342.86)
2-11-213-12 MEAL ALLOWANCE (DIV. 2)	300.00	528.57	500.00	(28.57)
2-11-213-13 MEAL ALLOWANCE (DIV. 3)	214.29	285.72	500.00	214.28
2-11-213-14 MEAL ALLOWANCE (DIV. 4)	364.84	342.86	500.00	157.14
2-11-213-15 MEAL ALLOWANCE (DIV. 5)	785.73	528.59	500.00	(28.59)
2-11-214-00 COUNCILOR CONFERENCE FEES	7,270.00	11,840.28	7,300.00	(4,540.28)
	.,		.,000.00	(1,010.20)
Total Council	202,134.90	254,154.42	219,300.00	(34,854.42)
Administration:				
2-12-111-00 SALARIES	406,473.32	447,672.49	488,800.00	41,127.51
2-12-130-00 ER SHARE - CPP/EI	17,568.52	19,888.65	23,468.00	3,579.35
2-12-132-00 AMEB BENEFITS	23,876,56	23,297.28	30,780.00	7,482.72
2-12-134-00 EMPLOYER'S SHARE LAPP	47,124.01	46,491.56	52,147,00	5,655.44
2-12-135-00 WORKERS COMPENSATION BOARD	5,650.18	7,750.95	8,399.00	648.05
2-12-141-00 STAFF TRAINING	1,776.86	1,675.24	5,000.00	3,324.76
2-12-211-00 LODGING AND MILEAGE	10,559.26	10,641.92	12,000.00	1,358.08
2-12-213-00 MEAL ALLOWANCE	1,337.30	1,153.99	1,500.00	346.01
2-12-214-00 EMPLOYEE MEMBERSHIP&CONFERENCE FEES	2,660.85	1,982.00	3,500.00	1,518.00
2-12-215-00 FREIGHT & EXPRESS	381.82	1,244.23	300.00	(944.23)
2-12-216-00 POSTAGE	4,983.02	4,381.59	5,500.00	1,118.41
2-12-217-00 TELEPHONE	13,825.75	14,419.29	15,000.00	580.71
2-12-221-00 ADVERTISING	15,518.29	9,764.14	20,000.00	10,235.86
2-12-224-00 MUNICIPAL MEMBERSHIP FEES	13,763.14	10,785.62	13,000.00	2,214.38
2-12-231-00 ACCOUNTANT SERVICES	31,535.06	31,318.29	32,000.00	681.71
2-12-231-00 AGGOONTANT GERVICES	7,865.52	14,485.98	20,000.00	5,514.02
2-12-239-00 COMPUTER SERVICES	57,354.59	64,875.17	75,000.00	10,124.83
2-12-253-00 COMING TER SERVICES 2-12-252-00 REPAIRS OF BUILDING	2,202.25	31,384.08	28,000.00	(3,384.08)
2-12-253-00 EQUIPMENT & FURNISHINGS (non-capital)	2,202.20	5,023.00	5,000.00	(23.00)
2-12-256-00 CONTRACTED SERVICES (GENERAL)	2,600.28	3,438.63	2,800.00	(638.63)
2-12-257-00 CONTRACTED SERVICES (GENERAL)	9,375.00	8,796.43	10,000.00	1,203.57
2-12-263-00 RENTAL & LEASE OF EQUIPMENT	4.416.18	10,757.75	8,000.00	(2,757.75)
2-12-274-00 INSURANCE	15,069.59	15,024.39	15,000.00	(24.39)
2-12-342-00 ASSESSMENT SERVICES	85,539.25	88,970.27		(2,970.27)
2-12-510-00 STATIONERY & OFFICE SUPPLIES	9,337.06	10,398.72	86,000.00 15,000.00	4,601.28
	22,754.45			
2-12-518-00 PUBLIC RELATIONS (COUNCIL)	8.493.19	25,468.33	20,000.00 9.000.00	(5,468.33) 794.55
2-12-540-00 UTILITIES 2-12-590-00 MISC EXPENSE	0,493.19	8,205 <u>.</u> 45 1.03	9,000.00	(1.03)
			10,000.00	
2-12-762-00 TRANS. TO CAPITAL FUNCTIONS		12,892-10 57,500.00	50,000.00	(2,892.10)
2-12-764-00 TRANSFER TO OPERATING RESERVE 2-12-810-00 BANK CHARGES	20.066-26		5,000.00	(7,500.00)
	20,066.26	1,659.83		3,340.17
2-12-910-00 CANCELLATION OF TAXES	16,289.88	16,289.88	16,500.00	210.12
2-12-950-00 CASH OVER/SHORT	(15.07)	(0.77)		0.77
2-12-990-00 PENNY ADJUSTMENTS	(0.03)	(0.07)	4 500 00	0.07
2-12-341-00 LAND TITLES SERVICES	1,260.73		1,500.00	1,500.00
2-12-900-00 ANNUAL AMORTIZATION - GENERAL ADMIN	35,083.06			



0.40.000.00 MIDITE OFF OF DAD DEDT	Prior year	Year to date	2019 Budget YTD	Variance
2-12-920-00 WRITE-OFF OF BAD DEBT 2-12-220-00 ASSESSMENT REVIEW BOARD MEMBER COSTS	142,942.73		2,000.00	2,000.00
Total Administration	1,037,668.86	1,007,637.44	1,090,194.00	82,556.56
Policing: 2-21-256-00 RURAL CRIME WATCH COSTS			1,500,00	1,500.00
Total Policing	*	2	1,500.00	1,500.00
Fire Protection: 2-23-256-00 FIRE DEPT. EXPENSES 2-23-274-00 INSURANCE 2-23-764-00 TRANSFER TO RESERVE 2-23-770-00 GRANTS TO ORGANIZATIONS	80,484.24 1,651.03 500.00	88,203.32 1,148.83 30,000.00	93,000.00 1,500.00 30,000.00 500.00	4,796.68 351.17 500.00
2-23-900-00 ANNUAL AMORTIZATION - FIRE HALL	28,529.56			
Total Fire Protection	111,164.83	119,352.15	125,000.00	5,647.85
Public Safety: 2-24-141-00 EMERGENCY PLANNING - TRAINING 2-24-213-00 EMERGENCY PLANNING - MEAL ALLOWANCE 2-24-256-00 CONTRACTED SERVICES - DISPATCH SERVICES 2-24-520-00 EMERG. PLAN SMALLS TOOLS/SUPPLIES 2-24-211-00 EMERGENCY PLANNING- LODGING AND MILAGE	3,439.10 76.72 5,397.72 2,013.05	775.32 133.78 5,613.63 5,140.05	2,500.00 300.00 5,400.00 2,500.00 500.00	1,724.68 166.22 (213.63) (2,640.05) 500.00
Total Public Safety	10,926.59	11,662.78	11,200.00	(462.78)
Ambulance and Health: 2-25-256-00 MEDICAL CLINIC OPERATING COSTS 2-25-770-00 GRANTS TO ORGANIZATIONS	8,049.00 22,509.50	35,558.50	35,550,00	(8.50)
Total Ambulance and Health	30,558.50	35,558.50	35,550.00	(8.50)
Utilities/Bylaw Enforcement: 2-26-111-00 SALARIES-DO NOT USE 2-26-130-00 ER SHARE - CPP/EI - DO NOT USE 2-26-132-00 AMEB BENEFITS - DO NOT USE 2-26-134-00 EMPLOYER'S SHARE LAPP - DO NOT USE 2-26-135-00 WORKERS COMPENSATION BOARD 2-26-141-00 STAFF TRAINING 2-26-211-00 LODGING AND MILEAGE 2-26-213-00 MEAL ALLOWANCE 2-26-213-00 MEAL ALLOWANCE 2-26-214-00 EMPLOYEE MEMBERSHIP&CONFERENCE FEES 2-26-217-00 TELEPHONE 2-26-219-00 GPS Equip and Fees 2-26-256-08 ANIMAL CONTROL - CONTRACTED SERVICES 2-26-274-00 INSURANCE 2-26-520-00 SMALL TOOLS/SUPPLIES 2-26-521-00 FUEL AND OIL 2-26-522-00 VEHICLE PARTS & REPAIRS 2-26-525-00 PARTS FOR REPAIRS	6,922.01 288.99 494.11 725.22 618.01 608.44 3,756.51 612.85 157.14 1,416.24 810.00 4,676.08 1,646.85 3,289.18 9,148.01 2,286.67 1,478.57	8,256.34 321.56 513.46 800.33 1,724.44 285.72 5,454.95 657.14 750.00 728.71 600.00 4,780.65 1,704.10 1,766.08 8,371.42 323.81 118.08 3.27	7,391.00 316.00 503.00 819.00 919.00 1,000.00 4,000.00 750.00 2,000.00 1,000.00 900.00 5,000.00 1,700.00 2,500.00 9,000.00 2,500.00	(865.34) (5.56) (10.46) 18.67 (805.44) 714.28 (1,454.95) 92.86 1,250.00 271.29 300.00 219.35 (4.10) 733.92 628.58 2,176.19 381.92 (3.27)



	Prior year	Year to date	2019 Budget YTD	Variance
2-26-770-08 ANIMAL CONTROL CONTRIB TO OTHER LOCAL GOVT	3,299.22	1,591.70	3,000.00	1,408.30
2-26-215-00 FREIGHT & EXPRESS	114.56		150.00	150.00
2-26-520-08 ANIMAL CONTROL - SUPPLIES/SMALL TOOLS			200,00	200.00
Total Utilities/Bylaw Enforcement	42,348.66	38,751.76	44,148.00	5,396.24
Public Works:				
2-32-111-00 SALARIES	563,215.44	671,536.77	700,174,00	28,637.23
2-32-130-00 ER SHARE CPP/EI	26,379.84	34,211.56	43,068.00	8,856.44
2-32-132-00 AMEB BENEFITS	32,439.33	37,845.85	37,233.00	(612.85)
2-32-134-00 EMPLOYER'S SHARE LAPP	60,660.43	65,632.19	65,713.00	80.81
2-32-135-00 WORKERS COMPENSATION BOARD	13,595.67	13,049.46	20,210.00	7,160.54
2-32-136-00 EMPLOYER'S SHARE RRSP		321.21		(321.21)
2-32-141-00 STAFF TRAINING	258.01	768.00	2,000.00	1,232.00
2-32-211-00 LODGING AND MILEAGE	1,320.93	2,163.99	1,500.00	(663.99)
2-32-213-00 MEAL ALLOWANCE	396.53	305,40	1,000.00	694.60
2-32-214-00 EMPLOYEE MEMBERSHIP&CONFERENCE FEES	2,380.00	1,175.00	2,500.00	1,325.00
2-32-215-00 FREIGHT & EXPRESS	2,633.01	9,334.47	3,000.00	(6, 334.47)
2-32-217-00 TELEPHONE	4,668.90	4,066,56	5,000.00	933.44
2-32-219-00 GPS Equipment & Fees	2,172.00	2,244.00	3,000.00	756.00
2-32-251-00 CONTRACTED LABOR - HEAVY EQUIPMENT	9,000.22	2,275.30	9,000.00	6,724.70
2-32-252-00 REPAIRS OF BUILDING	3,407.42	2,018.76	90,000.00	87,981.24
2-32-256-00 CONTRACTED SERVICES (GENERAL)	54,474.48	79,169.89	95,500.00	16,330.11
2-32-257-00 CONTRACTED REPAIRS (PARTS & LABOR) -VEHICLES	15,755.78	10,428.45	15,000.00	4,571,55
2-32-258-00 CONTRACTED SERVICES- (DUST CONTROL)	89,834.83	87,395.32	110,000.00	22,604.68
2-32-259-00 RECYCLE CONTRACT FEES-SHOP	4,256.67	1,944.00	4,500.00	2,556.00
2-32-270-00 LICENCES & PERMITS	2,736.00	2,268.35	2,000.00	(268.35)
2-32-274-00 INSURANCE	14,297.07	15,697.53	15,000.00	(697.53)
2-32-510-00 STATIONERY & OFFICE SUPPLIES	2,059.97	1,479.69	2,500.00	1,020.31
2-32-520-00 SMALL TOOLS/SUPPLIES	33,678.50	32,170.60	35,000.00	2,829.40
2-32-521-00 FUEL AND OIL	109,929.76	89,180.48	120,000.00	30,819.52
2-32-522-00 SIGNAGE	13,207.45	6,906.52	15,000.00	8,093.48
2-32-523-00 BRIDGE AND CULVERT MATERIALS	98,853.09	87,870,76	150,000.00	62,129.24
2-32-524-00 TIRES AND TIRE REPAIR	7,186.90	2,481.34	5,000.00	2,518.66
2-32-525-00 PARTS FOR HEAVY EQUIPMENT	77,070.02	31,974.16	75,000.00	43,025.84
2-32-540-00 UTILITIES	37,039.64	38,624.34	35,000.00	(3,624.34)
2-32-590-00 MISC. EXPENSE	498.24	159.60	027 000 00	(159.60)
2-32-762-00 TRANS. TO CAPITAL FUNCTIONS		55,131.25	937,900.00	882,768.75
2-32-764-00 TRANSFER TO CAPITAL RESERVE	1 575 00	600,000.00	600,000.00	40,000.00
2-32-233-00 ENGINEERING BRIDGES 2-32-263-00 RENTAL & LEASE OF EQUIP and LAND	1,575.00 1,600.00		40,000.00 2,000.00	2,000.00
	·		2,000.00	2,000.00
2-32-527-00 In-house Capital Projects 2-32-900-00 ANNUAL AMORTIZATION - PUBLIC WORKS	(27,907.25) 872,769.70			
2-32-940-00 (GAIN)/LOSS ON DISPOSAL OF ASSETS - PUBLIC WORKS				
2-32-34-00 ENGINEERING - OTHER	15,000.00		7,500.00	7,500.00
2-32-234-00 ENGINEERING - OTHER			7,500.00	7,500.00
Total Public Works	2,146,443.58	1,989,830.80	3,250,298.00	1,260,467.20
Safety:				
2-32-111-10 SALARIES		21,239.55	22,500.00	1,260.45
2-32-130-10 EMPLOYER'S SHARE - CPP/UIC		1,460.95	1,250.00	(210.95)
2-32-132-10 AMEB BENEFITS		954.08		(954.08)
2-32-134-10 EMPLOYER'S SHARE LAPP		586.97		(586.97)
2-32-135-10 WORKERS COMPENSATION BOARD		487.20		(487.20)



0.00.444.40.07455.045574.774.0000	Prior year	Year to date	2019 Budget YTD	Variance
2-32-141-10 STAFF SAFETY TRAINING		5,084.10	1,500.00	(3,584.10)
2-32-211-10 LODGING AND MILEAGE - safety		1,764.24	3,000.00	1,235.76
2-32-213-10 MEAL ALLOWANCE safety		700.96	750.00	49.04
2-32-256-10 CONTRACTED SERVICES (Safety)		4,188.85	5,000.00	811.15
2-32-510-10 STATIONERY & OFFICE SUPPLIES (Safety)		94.58	2,000.00	1,905.42
2-32-520-10 SAFETY SUPPLIES	9,478,18	3,274,53	7,500.00	4,225.47
2-32-214-10 EMPLOYEE MEMBERSHIP&CONFERENCE FEES Safety			500.00	500.00
2-32-215-10 FREIGHT & EXPRESS Safety			100.00	100.00
Total Safety	9,478.18	39,836.01	44,100.00	4,263.99
Airport:				
2-33-111-00 SALARIES	8,652.38	10,320.58	9,239.00	(1,081.58)
2-33-130-00 ER SHARE CPP/EI	361.24	402.13	400.00	(2.13)
2-33-132-00 AMEB BENEFITS	616.67	640.50	630.00	(10.50)
2-33-134-00 ER SHARE LAPP	906.54	1,000.43	1,000.00	(0.43)
2-33-135-00 WORKERS COMPENSATION BOARD	500.31	697.76	750.00	52.24
2-33-141-00 STAFF TRAINING	860.14	669.27	2,500.00	1,830.73
2-33-215-00 FREIGHT & EXPRESS	77.00	150.82	100.00	(50.82)
2-33-217-00 TELEPHONE	3,082.07	2,935.81	3,500,00	564.19
2-33-224-00 MEMBERSHIPS	650.00	650.00	750.00	100.00
2-33-256-00 CONTRACTED SERVICES (GENERAL)	32,366.88	23,787.96	28,000.00	4,212.04
2-33-257-00 CONTRACTED SERVICES (JANITOR)	2,310.00	2,260.00	2,500.00	240.00
2-33-258-00 MONITORING & MAINTENANCE	8,574.86	2,973.81	10,500.00	7,526.19
2-33-270-00 LICENCES & PERMITS	395.00	395.00	450.00	55.00
2-33-274-00 INSURANCE	3,942.42	4,319.92	4,000.00	(319.92)
2-33-518-00 PROMOTIONS/PUBLIC RELATIONS	1,500.00	1,500.00	1,500.00	
2-33-520-00 SMALL TOOLS/SUPPLIES	7,509.58	17,916.13	7,500.00	(10,416.13)
2-33-521-00 FUEL AND OIL	32,654.99	32,846.56	40,000.00	7,153.44
2-33-525-00 PARTS FOR REPAIRS	3,603.46	3,068.50	7,500.00	4,431.50
2-33-540-00 UTILITIES	12,030.71	11,434.49	13,000.00	1,565.51
2-33-760-00 TRANSFER TO CAPITAL FUNCTION		1,923.56		(1,923.56)
2-33-764-00 TRANSFER TO RESERVE		100,000.00	100,000.00	, ,
2-33-810-00 BANK/VISA CHARGES	2,025.47	2,121.89	2,500.00	378.11
2-33-211-00 LODGING AND MILEAGE	2,192.14	112	2,500.00	2,500.00
2-33-213-00 MEAL ALLOWANCE	285.71		300.00	300.00
2-33-221-00 ADVERTISING	1,429.50		1,500.00	1,500.00
2-33-900-00 ANNUAL AMORTIZATION - AIRPORT	97,356.25			,
Total Airport	223,883.32	222,015.12	240,619.00	18,603.88
Grading:				
2-34-111-00 Salaries	343,446.07	362,995.68	319,045.00	(43,950.68)
2-34-130-00 ER SHARECPP/EI	18,958.03	19,709.55	17,394.00	(2,315.55)
2-34-132-00 AMEB BENEFITS	18,841.46	18,825.47	19,685.00	859.53
2-34-134-00 ER SHARE LAPP	27,446.57	30,336.06	30,149.00	(187.06)
2-34-135-00 WORKERS COMPENSATION BOARD	2,295.39	5,989.00	3,412.00	(2,577.00)
2-34-215-00 FREIGHT & EXPRESS	4,977.76	3,742.77	4,000.00	257.23
2-34-217-00 TELEPHONE	1,086,92	1,285.74	1,000.00	(285.74)
2-34-219-00 GPS EQUIPMENT & FEES	4,214.50	3,710,01	4,200,00	489.99
2-34-251-00 CONTRACTED LABOUR - GRADERS	12,427.71	(1,001.83)	7,500.00	8,501.83
2-34-274-00 INSURANCE	8,706.77	9,338.95	9,000.00	(338.95)
2-34-520-00 SMALL TOOLS & SUPPLIES	2,654.68	6,289.04	3,500.00	(2,789.04)
2-34-521-00 FUEL & OIL	258,229.15	217,804.67	275,000.00	57,195.33



	Prior year	Year to date	2019 Budget YTD	Variance
2 24 522 00 DI ADEC 9 DIOVO				
2-34-522-00 BLADES & PICKS	41,641.77	39,015.81	45,000.00	5,984.19
2-34-524-00 TIRES & TIRE REPAIRS - GRADERS	1,235.10	12,971.80	10,000.00	(2,971.80)
2-34-525-00 PARTS FOR GRADERS	22,330.49	27,940.97	25,000.00	(2,940.97)
2-34-540-00 UTILITIES	1,370.67	1,276.14	1,500.00	223.86
Total Grading	769,863.04	760,229.83	775,385.00	15,155.17
Gravel:				
2-35-111-00 SALARIES HAULING	101,721.04	124,573.26	101,059.00	(23,514,26)
2-35-111-10 SALARIES LOADING	34,944.66	39,205,27	34,632.00	(4,573.27)
2-35-130-00 ER SHARE CPP/EI-HAULING	6,339.58	7,534.00	9,094.00	1,560.00
2-35-130-10 ER SHARE CPP/EI-LOADING	2,135.09	2,117.01	2,460.00	342.99
2-35-132-00 GRAVEL HAULING - AMEB	7,075.20	7,414.36	6,500.00	(914.36)
2-35-132-10 AMEB BENEFITS	2,907.00	3,250.91	3,000.00	(250.91)
2-35-134-00 GRAVEL HAULING-ER SHARE LAPP	9,145.95	9,291.81	9,000.00	(291.81)
2-35-134-10 GRAVEL LOADING-ER SHARE LAPP	3,644.11	3,807.30	4,000.00	192.70
2-35-135-00 WORKERS COMPENSATION BOARD	1,706.85	4,486.92	2,537.00	(1,949.92)
2-35-215-00 FREIGHT & EXPRESS - GRAVEL	130.05	547.34	500.00	(47.34)
2-35-217-00 TELEPHONE	3,025.74	2,186.91	2,000.00	(186.91)
2-35-251-00 Contracted Labour - Heavy Equipment GRAVEL	31,525.95	43,311.73	45,000.00	1,688.27
2-35-256-00 CONTRACTED SERVICES	47,856.80	5,110.19	125,000.00	119,889.81
2-35-263-00 RENTAL/LEASE OF EQUIPMENT	9,640.00	28,875.00	50,000.00	21,125.00
2-35-263-00 RENTABLEASE OF EQUIPMENT 2-35-274-00 INSURANCE	8,822.01	11,425.18	10,000.00	(1,425.18)
	153,340,15	66,225.60	10,000.00	(66,225.60)
2-35-510-00 INV AD J. Porder Bit	155,540,15			
2-35-511-00 INV ADJ - Border Pit	440.62	73,207.79	2 000 00	(73,207.79)
2-35-520-00 SMALL TOOLS/SUPPLIES	410.63	4,311.79	3,000.00	(1,311.79)
2-35-521-00 FUEL & OIL	120,526.12	153,585.24	121,000.00	(32,585.24)
2-35-524-00 TIRES & TIRE REPAIR - GRAVEL EQUIP	8,408.16	15,981.51	10,000.00	(5,981.51)
2-35-525-00 PARTS - HEAVY EQUIPMENT	35,125.95	15,255.44	30,000.00	14,744.56
2-35-540-00 UTILITIES	2,049.86	2,277.50	2,500,00	222.50
2-35-764-00 TRANSFER TO OPERATING RESERVE	F 004 77	150,000.00	150,000.00	
2-35-900-00 ANNUAL AMORTIZATION - GRAVEL	5,961.77			
Total Gravel	596,442.67	773,982.06	721,282.00	(52,700.06)
Water:				
2-41-111-10 SALARIES	10,382.87	12,384.67	11,087.00	(1,297.67)
2-41-111-16 SALARIES	20,765.74	24,769.38	22,173.00	(2,596.38)
2-41-111-17 SALARIES	20,765.74	24,769.38	22,173.00	(2,596.38)
2-41-130-10 ER SHARE CPP/EI	433.48	482.49	474.00	(8.49)
2-41-130-16 ER SHARE CPP/EI	867.02	964.99	949.00	(15.99)
2-41-130-17 ER SHARE CPP/EI	867.02	964.99	949.00	(15.99)
2-41-132-10 AMEB BENEFITS	739.90	768.51	755.00	(13.51)
2-41-132-16 AMEB BENEFITS	1,480.28	1,537.58	1,509.00	(28.58)
2-41-132-17 AMEB BENEFITS	1,480.28	1,537.58	1,509.00	(28.58)
2-41-134-10 ER SHARE LAPP	1,087,83	1,200.44	1,228.00	27.56
2-41-134-16 ER SHARE LAPP	2,175.67	2,400.81	2,456.00	55.19
2-41-134-17 ER SHARE LAPP	2,175.67	2,400.81	2,456.00	55.19
2-41-215-10 FREIGHT & EXPRESS	2,368.77	1,212.06	2,500.00	1,287.94
2-41-215-16 FREIGHT & EXPRESS	418.25	899.57	300.00	(599.57)
2-41-215-17 FREIGHT & EXPRESS	439.55	1,047.65	300.00	(747.65)
2-41-217-16 TELEPHONE - BLUESKY	1,310.59	1,153.71	1,300.00	146.29
2-41-217-17 TELEPHONE	3,666.60	3,711.63	3,600.00	(111.63)
2-41-256-10 CONTRACTED SERVICES (GENERAL)	665.00	450.54	3,000.00	2,549.46
,			-, <del>-</del>	,



	Prior year	Year to date	2019 Budget YTD	Variance
2-41-256-16 CONTRACTED SERVICES	3,629.45	5,812.06	3,500.00	(2,312.06)
2-41-256-17 CONTRACTED SERVICES (GENERAL)	2,156.79	8,545.34	3,500.00	(5,045.34)
2-41-274-10 INSURANCE	1,219.25	1,468.05	1,200.00	(268.05)
2-41-520-10 SMALL TOOLS/SUPPLIES	2,191.18	184.47	500.00	315.53
2-41-520-16 SMALL TOOLS/SUPPLIES	3,475.94	5,640.65	4,000.00	(1,640.65)
2-41-520-17 SMALL TOOLS/SUPPLIES	2,579.87	4,983.04	4,000.00	(983.04)
2-41-525-16 PARTS FOR REPAIRS	9,457.23	2,194.22	4,000.00	1,805.78
2-41-525-17 PARTS AND REPAIRS	6,740.43	5,472.60	4,000.00	(1,472.60)
2-41-531-16 CHEMICAL	1,008.37	719.14	1,500.00	780.86
2-41-531-17 CHEMICAL	658.90	883.60	1,500.00	616.40
2-41-540-10 UTILITIES	6,912.26	6,594.23	8,000.00	1,405.77
2-41-540-16 UTILITIES	10,278.01	10,765.22	12,000.00	1,234.78
2-41-540-17 UTILITIES	9,104.18	8,589.28	10,000.00	1,410.72
2-41-541-16 UTILITIES-BLUESKY LINE	83,032.73	57,283.71	90,000.00	32,716.29
2-41-762-16 TRANSFER TP CAPITAL FUNCTIONS	63,032.73		90,000.00	
		5,184.00	E0 000 00	(5,184.00)
2-41-764-16 TRANSFER TO RESERVES	200.00	50,000.00	50,000.00	
2-41-770-00 CONTRIB TO OTHER ORGANIZATIONS	200.00	200.00	200.00	
2-41-900-00 ANNUAL AMORTIZATION - WATER	39,805.87			
Total Water	254,540.72	257,176.40	276,618.00	19,441.60
Sewer:				
2-42-111-16 SALARIES	9,517.61	11,352.63	10,163.00	(1,189.63)
2-42-111-17 SALARIES	9,517,61	11,352.63	10,163.00	(1,189.63)
2-42-130-16 ER SHARE CPP/EI	397.38	442.28	435.00	(7.28)
2-42-130-17 ER SHARE CPP/EI	397.38	442.28	435.00	(7.28)
2-42-132-16 AMEB BENEFITS	678.27	704.34	692.00	(12.34)
2-42-132-17 AMEB BENEFITS	678.27	704.34	692.00	(12.34)
2-42-134-16 ER SHARE LAPP	997.19	1,100.25	1,126.00	`25.75
2-42-134-17 ER SHARE LAPP	997.19	1,100.25	1,125.00	24.75
2-42-215-16 FREIGHT AND EXPRESS	90.66	105.37	100.00	(5.37)
2-42-215-17 FREIGHT AND EXPRESS	90.64	105.36	100.00	(5.36)
2-42-217-16 TELEPHONE	780.56	865.55	800.00	(65.55)
2-42-256-16 CONTRACTED SERVICES (GENERAL)	3,541.50	3,653.83	4,000.00	346.17
2-42-256-17 CONTRACTED SERVICES (GENERAL)	2,643.50	3,347.79	4,000.00	652.21
2-42-525-16 REPAIRS & MTNCE	394.10	444.64	1,000.00	555.36
2-42-525-17 REPAIRS & MTNCE	70.25	75.98	1,000.00	924.02
2-42-531-16 CHEMICALS	3,350.50	6,552.00	3,500.00	(3,052.00)
2-42-531-17 CHEMICALS	3,350.50	6,552.00	3,500.00	(3,052.00)
2-42-540-16 UTILITIES	2,621.39	2,648.87	3,000.00	351.13
2-42-540-17 UTILITIES	3,863.23	4,033.76	4,000.00	(33.76)
2-42-764-16 TRANSFER TO RESERVE	0,000.20	50,000.00	50,000.00	(00,70)
2-42-900-00 ANNUAL AMORTIZATION - SEWER	13,582.08	30,000.00	30,000.00	
Total Sewer	57,559.81	105,584.15	99,831.00	(5,753.15)
Wasta Managament				
Waste Management: 2-43-256-10 NORTH REGIONAL LANDFILL FILL REQUISITION	100,332.18	111,879.65	111,880.00	0.35
	•			580.43
2-43-256-16 CONTRACTED SERVICES (GENERAL)	9,074.52	8,519.57	9,100.00	
2-43-256-17 CONTRACTED SERVICES (GENERAL)	7,430.92	7,479.44	7,500.00	20.56
2-43-259-16 RECYCLE CONTRACT FEES-BLUESKY	3,581.69	2,720.00	4,000.00	1,280.00 539.76
2-43-259-17 RECYCLE CONTRACT FEES-WHITELAW	4,809.17	3,461.24	4,000,00	538.76
Total Waste Management	125,228.48	134,059.90	136,480.00	2,420.10



	Prior year	Year to date	2019 Budget YTD	Variance
FCSS:				
2-51-151-00 MEETING FEES (MEMBER AT LARGE)	250.00	150.00	300.00	150.00
2-51-770-00 GRANTS TO ORGANIZATIONS	27,852.77	43,660.59	39,900.00	(3,760.59)
	187		,	( ) %
Total FCSS	28,102.77	43,810.59	40,200.00	(3,610.59)
Cemeteries:				
2-56-111-00 SALARIES	24,527.02	32,387.68	40,778.00	8,390.32
2-56-130-00 EMPLOYER'S SHARE - CPP/EI	1,551.49	2,060.78	3,005.00	944.22
2-56-135-00 WORKERS COMPENSATION BOARD	1,118.23	1,447.78	1,662.00	214.22
2-56-136-00 EMPLOYER'S SHARE RRSP	333.64	375.45	350.00	(25.45)
2-56-217-00 TELEPHONE		190.48		(190.48)
2-56-224-00 MEMBERSHIP FEES		121.00		(121.00)
2-56-256-00 CONTRACTED SERVICES	141.70	146.26		(146.26)
2-56-274-00 INSURANCE	193.94	203.95	200.00	(3.95)
2-56-520-00 SMALL TOOLS/SUPPLIES	1,391.19	336.36	1,000.00	663.64
2-56-521-00 FUEL AND OIL		1,322.94		(1,322.94)
2-56-525-00 PARTS FOR REPAIRS	342.67	2,881.74	500.00	(2,381.74)
2-56-762-00 TRANSFER TO CAPITAL FUNCTIONS		13,418.81	38,000.00	24,581.19
2-56-764-00 TRANSFER TO RESERVE		25,000.00	25,000.00	
2-56-900-00 ANNUAL AMORTIZATION - CEMETARIES	1,309.94			
Total Cemeteries	30,909.82	79,893.23	110,495.00	30,601.77
Subdivision/ Land Development:				
2-61-141-00 Staff and Member Training	398.85	247.01	500.00	252.99
2-61-151-00 Member-at-large meeting fees	250.00	450.00	600.00	150.00
2-61-211-00 LODGING AND MILEAGE	843.82	488.90	000.00	(488.90)
2-61-214-00 MEMBERSHIP FEES	0.000	100.00		(100.00)
2-61-221-00 ADVERTISING-LAND DEVELOPMENT	5,493.39	2,279.56	5,000.00	2,720.44
2-61-256-00 LAND DEVELOPMENT - CONTRACTED SERVICES	5,996.57	2,420.32	3,500.00	1,079.68
2-61-257-00 Planning Contract Services (MMSA)	83,766.00	86,279.00	86,500.00	221.00
2-61-770-00 GRANTS	1,372.50	2	χ	
2-61-213-00 Meal Allowance	50.86			
2-61-234-00 LAND DEVELOPMENT - SURVEY/ENGINEERING	7,178.95		7,500.00	7,500.00
Total Subdivision/ Land Development	105,350.94	92,264.79	103,600.00	11,335.21
Economic Development:				
2-61-221-02 Advertising/Promotion ECON DEV	1,329.40	4,170.40	4,200,00	29.60
2-61-770-02 GRANTS TO IND/ORGS - (Econ Dev)	19,300.00	9,600.00	17,900,00	8,300.00
2-61-773-02 GRANTS TO OTHER LOCAL GOVT (ECON DEV)		300.00	15,200.00	14,900.00
Total Economic Development	20,629.40	14,070.40	37,300.00	23,229.60
ASB:				
2-62-111-17 AG. FIELDMAN SALARY	69,985.92	74,429.28	72,086.00	(2,343.28)
2-62-111-20 SALARY - SOIL CONSERVATION PRGM	3,200.00	4,000.00	4,000.00	(2,040.20)
2-62-111-33 SALARIES - WEED INSPECTORS (WI)	25,236.76	28,886.89	38,225.00	9.338.11
2-62-111-35 SALARY -BRUSHER/MOWER OP	63,935.92	39,153.88	64,386.00	25,232.12
2-62-111-49 SALARY - BLACKLEG INPSECTOR	6,000.00	6,000.00	6.000.00	,- <del></del>
2-62-130-17 CPP/EI - AF	3,612.46	3,764.76	3,955.00	190.24
2-62-130-33 CPP/UIC - WI	1,676.89	2,414.26	2,280.00	(134.26)
	.,3. 0,00	_, 0	_,	(101125)



	Drieswass	Vacata data	2040 D. H+ VTD	1/2======
0.00.400.05.CDD////CMO	Prior year	Year to date	2019 Budget YTD	Variance
2-62-130-35 CPP/UIC - MO	4,441,18	3,060.37	4,811.00	1,750.63
2-62-132-17 BENEFITS - AF 2-62-134-17 LAPP - AF	6,435:86	6,705.50	6,710.00	4.50
2-62-135-17 WCB-AF	7,898.40 1,271.25	7,746.72	7,747.00	0.28
2-62-135-17 WCB-AP 2-62-135-20 WCB - SOIL CONSERVATION PRGM	207.69	1,512.16 103.38	1,890.00 188.00	377.84 84.62
2-62-135-33 WCB - WEED INSPECTORSI	480.67	633.76	796.00	162,24
2-62-135-34 WCB - TOWN WEED INSPECTOR	99.00	033,70	790.00	102,24
2-62-135-35 WCB-BRUSHER/MOWER OP	710.49	820.38	1,177.00	356.62
2-62-135-49 WCB-BLACK LEG INSPECTOR	55.92	73.66	83.00	9.34
2-62-141-17 STAFF TRAINING - AF	970.24	250:36	1,500.00	1,249.64
2-62-141-33 STAFF TRAINING - WI WORKSHOP	100.72	100.72	350.00	249.28
2-62-151-16 BOARD MEMBERS - PER DIEMS	6,875.00	13,500.00	12,000.00	(1,500.00)
2-62-211-16 LODGING & MILEAGE - ASB	2,805.74	5,495.01	7,000.00	1,504.99
2-62-211-17 LODGING & MILEAGE - AF	5,470.20	801.84	5,700.00	4,898.16
2-62-211-49 MILEAGE - PEST INPECTIONS	600.00	600.00	600.00	.,0000
2-62-213-16 MEAL ALLOWANCE - ASB	276.28	581.67	1,200.00	618.33
2-62-213-17 MEAL ALLOWANCE - AF	1,000.40	400.61	1,500.00	1,099.39
2-62-214-16 CONFERENCE FEES - ASB	2,936.14	3,308.32	4,000.00	691.68
2-62-214-17 CONFERENCE FEES - AF	1,332.38	775.00	2,600.00	1,825.00
2-62-215-16 FREIGHT- ASB	129.42	512,31	750.00	237.69
2-62-216-16 POSTAGE/FREIGHT - ASB	600.00	600.00	800.00	200.00
2-62-217-16 TELEPHONE - ASB	2,580.61	2,489.37	2,800.00	310.63
2-62-217-20 TELEPHONE - SOIL CONSERVATION PRGM	100.00	100,00	100.00	
2-62-219-33 GPS Equipment & Fees	2,880.00	2,880,00	3,000.00	120.00
2-62-221-16 ADVERTISING - ASB	1,384.68	255.28	1,900.00	1,644.72
2-62-223-33 PUBLICATIONS - WEED BROCHURES	74.00	245.38	300,00	54.62
2-62-251-16 REPAIRS & MTNCE - Unit #300 only	28.00	2,259.33	2,100,00	(159.33)
2-62-251-20 REPAIRS - SOIL CONSERVATION	1,100.00	800.00	800.00	
2-62-251-35 Repairs - Heavy Equipment	6,470.53	6,967,22	10,000.00	<i>3,0</i> 32.78
2-62-252-35 BLDG MAINT - CHEM SHED	1,480.36	114,47	500.00	385.53
2-62-253-41 REPAIRS - RENTAL EQUIPMENT	370.75	313.56	6,500.00	6,186.44
2-62-256-35 ROADSIDE SPRAYING CONTRACTING	34,350.00	33,160.00	30,320.00	(2,840.00)
2-62-274-16 INSURANCE - ASB	5,483.85	5,756,12	5,600.00	(156.12)
2-62-510-16 OFFICE SUPPLIES & SMALL FURNISHINGS- ASB	1,851.45	1,783.92	1,500.00	(283.92)
2-62-519-40 BSE/SCRAPPIE TESTING	975.00	300.00	1,500.00	1,200.00
2-62-520-33 Small Tools & Supplies -WEED INSPECTION	803.77	921.48	600.00	(321.48)
2-62-520-40 SUPPLIES/REPAIRS - AG FARM	3.663.95	7.94	500.00	492.06
2-62-520-41 SMALL TOOLS/SUPPLIES - RENTAL EQUIPMENT	3,003.93	1,235,20 12.00	2,200.00 200.00	964.80
2-62-520-49 SUPPLIES - AG PEST PROGRAMS	2 028 17	2,017.33	3,700.00	188.00 1,682.67
2-62-521-16 FUEL - AF Vehicle UNIT #300 only 2-62-521-20 FUEL - SOIL CONSERVATION	3,038.17 900.00	750.00	1,100.00	350.00
2-62-521-33 FUEL-Weed Inspector Vehicles	1,905.67	1,655.87	3,100.00	1,444.13
2-62-521-35 FUEL & OIL - Brushing/Mowing	30,157.93	9,119.09	25,000.00	15,880.91
2-62-531-35 HERBICIDES	41,913.54	46,092.71	49,200.00	3,107.29
2-62-540-16 UTILITIES - ASB	1,500.00	1,500.00	2,500.00	1,000.00
2-62-540-40 UTILITIES - RESEARCH FARM	3,645.61	11.79	2,000,00	(11.79)
2-62-590-00 Miscellaneous Expenses	0,010.01	1,956.30		(1,956.30)
2-62-762-35 TRANSFER TO CAPITAL FUNCTIONS		17,770.00	33,270.00	15,500.00
2-62-764-17 TRANSFER TO RESERVE		8,250.00	8,250.00	,
2-62-764-33 TRANSFER TO RESERVE		7,000.00	7,000.00	
2-62-764-35 TRANSFER TO RESERVES		28,000.00	28,000.00	
2-62-764-41 TRANSFER TO RESERVES		3,000.00	3,000.00	
2-62-770-40 GRANT - TO ORGANIZATIONS	43,110.00	36,750.00	47,150.00	10,400.00
2-62-770-41 V.S.I. GRANT	24,600.00	33,400.00	30,500.00	(2,900.00)



0.00.444.04.044.077. TOWNUMEED INCORPORTED	Prior year	Year to date	2019 Budget YTD	Variance
2-62-111-34 SALARY - TOWN WEED INSPECTOR 2-62-130-20 CPP/EI - SOIL CONSERVATION PRGM 2-62-130-34 CPP/UIC EMPLOYER SHARE	4,600.00 232.77 334.60		365,00	365.00
2-62-130-49 CPP/UIC - BLACKLEG INPSECTOR 2-62-211-34 MILEAGE	436.44 365.00		444.00	444.00
2-62-221-40 ADVERTISING - AB AG	100.00		200.00	200.00
2-62-251-33 REPAIRS & MTNCE - WEED INSPECTOR VEHICLES	455.00		1,200.00	1,200.00
2-62-256-49 CONTRACTED - PEST CONTROL	1,368.50		7,500.00	7,500.00
2-62-518-16 PUBLIC RELATIONS - Farm Family Awards	5,870.22		3,500.00	3,500.00
2-62-518-40 PUBLIC RELATIONS - FIELD DAY / MTGS	1,148.24		1,500.00	1,500.00
2-62-520-35 SUPPLIES- TOOLS GRASS SEED/FERTILIZER	111.40		500.00	500.00
2-62-540-35 UTILITIES - BRUSHING/MOWING	160.71		350.00	350.00
2-62-900-00 ANNUAL AMORTIZATION - ASB	32,467,68			
2-62-132-35 AMSC BENEFITS - BRUSHER OPERATOR			2,000.00	2,000.00
2-62-134-35 EMPLOYER'S SHARE LAPP - BRUSHER OPERATOR			2,418.00	2,418.00
2-62-136-35 GROUP RRSP-BRUSHER/MOWER OP			700.00	700.00
2-62-141-49 STAFF TRAINING			200.00	200.00
2-62-216-49 POSTAGE - PEST CONTROL NEWSLETTER			150.00	150.00
2-62-520-20 SMALL TOOLS/SUPPLIES- SOIL CONSV PRGM			200.00	200.00
Total ASB	480,363.36	463,105.20	585,751.00	122,645.80
Parks & Recreation:				
2-72-111-00 SALARIES	26,189.27	34,079.19	40,778.00	6,698.81
2-72-111-00 SALARIES 2-72-130-00 EMPLOYER'S SHARE - CPP/EI	1,551.22	2,060.37	3,005.00	944.63
2-72-135-00 WORKERS COMPENSATION BOARD	1,118.23	1,447.75	1,662.00	214.25
2-72-136-00 EMPLOYER'S SHARE RRSP	333.54	375.37	273.00	(102.37)
	500.00	750.00	500.00	(250.00)
2-72-151-00 MEETING FEES (MEMBER AT LARGE)	300.00	190.48	300.00	(190.48)
2-72-217-00 TELEPHONE	1 000 47		2 500 00	
2-72-256-00 CONTRACTED SERVICES (GENERAL)	1,900.47	2,748.75	2,500.00	(248.75)
2-72-274-00 INSURANCE	8,798.67	9,716,83	9,000.00	(716.83)
2-72-520-00 SMALL TOOLS/SUPPLIES	1,448.37	1,340.82	3,000.00	1,659.18
2-72-521-00 FUEL AND OIL	3,991.32	2,552.19	5,000.00	2,447.81
2-72-525-00 REPAIRS AND MAINTENANCE	2,079.69	1,026.69	5,000.00	3,973.31
2-72-540-00 UTILITIES	4,284.38	4,580.65	4,500.00	(80.65)
2-72-764-00 TRANSFER TO OPERATING RESERVE	54.450.00	25,000.00	25,000.00	0.400.00
2-72-770-00 GRANTS TO INDIVIDUALS/ORGS.	54,150.00	134,600.00	138,000.00	3,400.00
2-72-771-00 PRATT'S LANDING	650.00	1,067.67		(1,067.67)
2-72-772-00 MAPLES PARK	909.49	2,780.65	000 075 00	(2,780.65)
2-72-773-00 GRANTS TO OTHER LOCAL GOVT	216,402.48	226,375.00	226,675.00	300.00
2-72-774-00 PVCRTS ACP GRANT EXPENDITURES	10 150 00	54,933.95	100,000.00	<i>45,066.05</i>
2-72-900-00 ANNUAL AMORTIZATION - RECREATION	13,459.09			
2-72-263-00 RECREATION - LAND LEASE			8,000.00	8,000.00
Total Parks & Recreation	337,766.22	505,626.36	572,893.00	67,266.64
Culture:				
2-74-151-00 MEETING FEES (MEMBER AT LARGE)	2,750.00	1,050.00	3,000.00	1,950.00
2-74-261-00 RENTAL OF LIBRARY	11,277.56	11,440.91	12,000.00	559.09
2-74-261-00 RENTAL OF LIBRARY 2-74-750-00 LIBRARY REQUISITION	63,057.49	65,642.48	64,645.00	(997.48)
2-74-750-00 LIBRARY REQUISITION 2-74-770-00 GRANTS TO INDIVIDUALS/ORGS,-CULTURE	9,795.97	3,135.21	U-1,U-0.UU	(3,135.21)
	•	7,508.84	7,000.00	(508.84)
2-74-773-00 GRANTS TO OTHER LOCAL GOVT	7,069.85	1,000.04	7,000,00	(500.04)
Total Culture	93,950,87	88,777.44	86,645.00	(2,132.44)



Total Expenses

Net Surplus (Deficit)

Prior year	Year to date	2019 Budget YTD	Variance
7,744,434.48	8,075,046.98	9,644,693.00	1,569,646.02
1,286,045.54	(327,091.89)		327,091.89





2019 Budget Numbers until 2020 Budget is Finalized.

	Prior year_	Year to date	2019 Budget YTD	Variance
REVENUES				
General	17,342.79	19,527.46	6,471,463.00	6,451,935.54
Administration	211.44	266.68	1,581,500.00	1,581,233.32
Policing			750.00	750.00
Fire Protection	2,500.00	2,500.00	12,500.00	10,000.00
ByLaw Enforcement	200.00	140.00	750.00	610.00
Public Works	1,998.55	253.28	606,200.00	605,946.72
Safety			470.000.00	474 500 44
Airport	2,392.98	2,293.89	173,800.00	171,506.11
Gravel	40 500 07	40.070.00	75,000.00	75,000.00
Water	10,569.67	10,978.62	153,700.00	142,721.38
Sewer	1,957.60	2,064.00	27,000.00	24,936.00
Waste Management	1,354.50	1,890.00	16,000.00	14,110.00
Cemeteries	0.070.00	200.00	86,000.00	85,800.00
Economic and Land Development	2,373.00	3,993.00	25,400.00	21,407.00
ASB	231.00	182.00	189,630.00	189,448.00
Parks & Rec			225,000.00	225,000.00
Total Revenues	41,131.53	44,288.93	9,644,693.00	9,600,404.07
EXPENSES				
General			1,036,304.00	1,036,304.00
Council	2,402.53	488.25	219,300.00	218,811.75
Administration	64,416.37	61,843.20	1,090,194.00	1,028,350.80
Policing			1,500.00	1,500.00
Fire Protection			125,000.00	125,000.00
Public Safety			11,200.00	11,200.00
Ambulance and Health			35,550.00	35,550.00
Bylaw Enforcement	890.92		44,148.00	44,148.00
Public Works	86,324.05	92,604.74	3,250,298.00	3,157,693.26
Safety		3,629.25	44,100.00	40,470.75
Airport	6,648.04	2,267.72	240,619.00	238,351.28
Grading	41,196.21	40,942.34	775,385.00	734,442.66
Gravel	3,416.82	1,645.50	721,282.00	719,636.50
Water	9,727.05	11,868.38	276,618.00	264,749.62
Sewer	2,612.61	2,730.73	99,831.00	97,100.27
Waste Management		76,140.87	136,480.00	60,339.13
FCSS			40,200.00	40,200.00
Cemeteries	235.59	139.59	110,495.00	110,355.41
Planning and Development	86,279.00	85,000.00	103,600.00	18,600.00
Economic Development		2,587.96	37,300.00	34,712.04
ASB	19,655.33	34,369.67	585,751.00	551,381.33
Parks & Recreation	979.36	610.33	572,893.00	572,282.67
Culture	6,208.61	6,058.61	86,645.00	80,586.39
Total Expenses	330,992.49	422,927.14	9,644,693.00	9,221,765.86
Net Surplus (Deficit)	(289,860.96)	(378,638.21)		378,638.21



REVENUES	Prior year	Year to date	2019 Budget YTD	<u>Variance</u>
General:  1-00-510-00 PENALTIES ON TAXES  1-00-529-00 OTHER INTEREST CHG ON ALL A/R  1-00-551-00 INTEREST EARNED ON GENERAL ACCOUNTS  1-00-111-00 RESIDENTIAL TAXES  1-00-112-00 COMMERCIAL TAXES  1-00-113-00 INDUSTRIAL TAXES  1-00-114-00 FARMLAND TAXES  1-00-116-00 REQUISITION - Designated Industrial Property  1-00-117-00 REQUISITION - Provincial School Tax  1-00-118-00 REQUISITION - North Peace Housing Foundation  1-00-190-00 POWER/PIPELINE INDUSTRIAL TAX  1-00-557-00 DIVIDENDS	2,644.82 42.97 14,655.00	3,772.64 43.47 15,711.35	30,000.00 750.00 170,000.00 1,169,135.00 148,927.00 1,441,844.00 518,580.00 12,644.00 873,685.00 149,975.00 1,953,423.00 2,500.00	26,227.36 706.53 154,288.65 1,169,135.00 148,927.00 1,441,844.00 518,580.00 12,644.00 873,685.00 149,975.00 1,953,423.00 2,500.00
Total General	17,342.79	19,527.46	6,471,463.00	6,451,935.54
Administration: 1-12-411-00 SALE OF MAPS 1-12-415-00 TAX CERTIFICATES 1-12-580-00 MISC. REVENUE 1-12-590-00 OTHER REVENUES FROM OWN SOURCES 1-12-410-00 SALE OF GOODS AND SERVICES 1-12-750-00 Due from Operations 1-12-764-00 TRANSFER FROM OPERATING RESERVE 1-12-850-00 MSI GRANT - OPERATING	104.77 50.00 56.67	166.68 50.00 50.00	2,500.00 1,500.00 1,500.00 1,000.00 32,000.00 938,000.00 132,000.00 400,000.00 73,000.00	2,333.32 1,450.00 1,450.00 1,000.00 32,000.00 938,000.00 132,000.00 400,000.00 73,000.00
Total Administration	211.44	266.68	1,581,500.00	1,581,233.32
Policing: 1-21-530-00 FINES  Total Policing			750.00	750.00
Fire Protection: 1-23-350-00 FROM OTHER LOCAL GOVERNMENTS 1-23-510-00 FIRE - RECOVERED COSTS	2,500.00	2,500.00	2,500.00 10,000.00	10,000.00
Total Fire Protection	2,500.00	2,500.00	12,500.00	10,000.00
ByLaw Enforcement: 1-26-510-08 ANIMAL CONTROL - IMPOUND FEES 1-26-525-08 ANIMAL CONTROL - TAGS/LICENSES 1-26-530-08 ANIMAL CONTROL - FINES/PENALTIES	200.00	40.00 50.00 50.00	300.00 350.00 100.00	260.00 300.00 50.00
Total ByLaw Enforcement	200.00	140.00	750.00	610.00
Public Works: 1-32-900-00 OTHER REVENUES 1-32-413-00 SALES - DUST CONTROL	1,998.55	253.28	12,000.00 40,000.00	11,746.72 40,000.00



	Prior year	Year to date	2019 Budget YTD	Variance
1-32-414-00 OVERWEIGHT PERMIT FEES			500.00	500.00
1-32-764-00 DUE FROM RESERVES 1-32-841-00 COND. GRANT-FED GAS TAX FUND (ndcc)			223,700.00	223,700.00
1-32-843-00 COND GRANT - PROV DISASTER RECOVERY PRGM			180,000.00 150,000.00	180,000.00 150,000.00
1 02 0 10 00 00 NO WITH THOU BIONOTEK REGOVERY THOU				
Total Public Works Safety	1,998.55	253.28	606,200.00	605,946.72
Airport:				
1-33-410-00 SALE OF GOODS AND SERVICES-FUEL 1-33-900-00 OTHER REVENUES	1,771.08 621.90	1,548.01 745.88	45,000.00 6,500.00	43,451.99 5,754.12
1-33-350-00 FROM OTHER LOCAL GOVERNMENTS	021.90	745.00	71,000.00	71,000.00
1-33-560-00 AIRPORT PARKING & RENTAL			1,000.00	1,000.00
1-33-590-00 OTHER REVENUE			1,800.00	1,800.00
1-33-764-00 DUE FROM CAPITAL RESERVE			48,500.00	48,500.00
Total Airport	2,392.98	2,293.89	173,800.00	171,506.11
Gravel:			75 000 00	75 000 00
1-35-430-10 SALE OF GOODS AND SERVICES			75,000.00	75,000.00
Total Gravel		·	75,000.00	75,000.00
Water:				
1-41-410-00 SALE OF GOODS AND SERVICES-PENALTIES	154.81	194.60	1,200.00	1,005.40
1-41-410-16 SALE OF GOODS AND SERVICES - Bluesky 1-41-410-17 SALE OF GOODS AND SERVICES - Whitelaw	4,002.40 1,620.20	3,656.50 1,402.80	54,000.00 20,000.00	50,343.50 18,597.20
1-41-420-16 BLUESKY HAMLET WATER TRUCK FILL STATION	2,195.61	1,335.31	34,000.00	32,664.69
1-41-420-17 WHITELAW HAMLET WATER TRUCK FILL STATION	839.45	689.16	13,000.00	12,310.84
1-41-590-00 OTHER REVENUE FROM OWN SOURCES	1,757.20	3,700.25	20,000.00	16,299.75
1-41-764-00 DUE FROM RESERVE			11,500.00	11,500.00
Total Water	10,569.67	10,978.62	153,700.00	142,721.38
Sewer:				
1-42-410-16 SALE OF GOODS AND SERVICES 1-42-410-17 SALE OF GOODS AND SERVICES	978.60 979.00	1,040.00 1,024.00	11,000.00 10,000.00	9,960.00 8,976.00
1-42-764-00 DUE FROM RESERVE	373.00	1,024.00	6,000.00	6,000.00
1 42 704 00 BOLTHOWINESERVE		-		
Total Sewer	1,957.60	2,064.00	27,000.00	24,936.00
Waste Management:			- !	
1-43-410-16 SALE OF GOODS AND SERVICES	682.50	975.00	8,400.00	7,425.00
1-43-410-17 SALE OF GOODS AND SERVICES	672.00	915.00	7,600.00	6,685.00
Total Waste Management	1,354.50	1,890.00	16,000.00	14,110.00
Cemeteries:				
1-56-410-00 SALE OF GOODS AND SERVICES		200.00	1,500.00	1,300.00
1-56-350-00 CONTRIBUTIONS FROM OTHER LOCAL GOVERNMENT 1-56-590-00 REVENUE FROM OWN SOURCES			27,500.00 18,000.00	27,500.00 18,000.00
1-56-920-00 TRANSFERRED FROM RESERVE			39,000.00	39,000.00
. Jo Jan de l'innière al l'india l'inqui l'incomme			_ 5,555.55	,




	Prior year	Year to date	2019 Budget YTD	Variance
Total Cemeteries		200.00	86,000.00	85,800.00
Economic and Land Development:				
1-61-510-00 DEVELOPMENT PERMITS	50.00	50.00	5,000.00	4,950.00
1-61-560-00 Rental / Lease Revenue (MD Land) 1-61-410-00 SALE OF GOODS & SER REZONING FEE	2,323.00	3,943.00	20,000.00 400.00	16,057.00 400.00
Total Economic and Land Development	2,373.00	3,993.00	25,400.00	21,407.00
ASB:				
1-62-560-00 EQUIPMENT RENTAL AND LEASE REVENUE	180.00	70.00	3,500.00	3,430.00
1-62-900-00 OTHER REVENUES	51.00	112.00	400,000,00	(112.00)
1-62-840-00 COND. GRANT - PROV ASB 1-62-920-00 TRANSFERRED FROM RESERVES			168,360.00 17,770.00	168,360.00 17,770.00
Total ASB	231.00	182.00	189,630.00	189,448.00
Parks & Rec:				
1-72-764-00 DUE FROM RESERVES			118,000.00	118,000.00
1-72-840-00 PVCRTS ACP GRANT 2019 1-72-900-00 OTHER REVENUES			100,000.00 7,000.00	100,000.00 7,000.00
Total Parks & Rec	44 404 50	44.000.00	225,000.00	225,000.00
Total Revenues	41,131.53	44,288.93	9,644,693.00	9,600,404.07
EXPENSES				
General:				
2-00-751-00 GRANDE PRAIRIE CATHOLIC SCHOOL DIVISION #28			102,178.00	102,178.00
2-00-752-00 SCHOOL FOUNDATION PROGRAM 2-00-753-00 DESIGNATED PROPERTY ASSESSMENT REQUISITION			771,507.00 12,644.00	771,507.00 12,644.00
2-00-755-00 DESIGNATED PROPERTY ASSESSMENT REQUISITION 2-00-755-00 NORTH PEACE FOUNDATION			149,975.00	149,975.00
Tatal Canaral			1,036,304.00	1,036,304.00
Total General			1,030,304.00	1,030,304.00
Council: 2-11-132-00 AMEB BENEFITS	904.89		11,000.00	11,000.00
2-11-132-00 AMEE BENEFITS 2-11-151-11 MEETING FEES (DIVISION 1)	18.42		30,000.00	30,000.00
2-11-151-11 MEETING FEES (DIVISION 2)	118.74		30,000.00	30,000.00
2-11-151-13 MEETING FEES (DIVISION 3)	122.24		25,000.00	25,000.00
2-11-151-15 MEETING FEES (DIVISION 5)	42.24		30,000.00	30,000.00
2-11-211-13 MILEAGE & LODGING (DIV. 3)	1 100 00	488.25	7,000.00	6,511.75 7,300.00
2-11-214-00 COUNCILOR CONFERENCE FEES	1,196.00		7,300.00 3,500.00	7,300.00 3,500.00
2-11-130-00 ER SHARE - CPP/EI 2-11-141-00 COUNCIL TRAINING			7,000.00	7,000.00
2-11-151-14 MEETING FEES (DIVISION 4)			36,000.00	36,000.00
2-11-211-11 MILEAGE & LODGING (DIV. 1)			7,000.00	7,000.00
2-11-211-12 MILEAGE & LODGING (DIV. 2)			7,000.00	7,000.00
2-11-211-14 MILEAGE & LODGING (DIV. 4)			8,000.00 8,000.00	8,000.00 8,000.00
2-11-211-15 MILEAGE & LODGING (DIV. 5)			0,000.00	0,000.00



	Prior year	Year to date	2019 Budget YTD	Variance
2-11-213-11 MEAL ALLOWANCE (DIV. 1)			500.00	500.00
2-11-213-12 MEAL ALLOWANCE (DIV. 2)			500.00	500.00
2-11-213-13 MEAL ALLOWANCE (DIV. 3)			500.00	500.00
2-11-213-14 MEAL ALLOWANCE (DIV. 4)			500.00	500.00
2-11-213-15 MEAL ALLOWANCE (DIV. 5)			500.00	500.00
Total Council	2,402.53	488.25	219,300.00	218,811.75
Administration:				
2-12-111-00 SALARIES	36,722.73	40,394.66	488,800.00	448,405.34
2-12-130-00 ER SHARE - CPP/EI	2,516.72	2,797.38	23,468.00	20,670.62
2-12-132-00 AMEB BENEFITS	2,217.50	2,255.06	30,780.00	28,524.94
2-12-134-00 EMPLOYER'S SHARE LAPP	4,021.37	4,173.77	52,147.00	47,973.23
2-12-135-00 WORKERS COMPENSATION BOARD	579.00	767.55	8,399.00	7,631.45
2-12-141-00 STAFF TRAINING	180.00		5,000.00	5,000.00
2-12-214-00 EMPLOYEE MEMBERSHIP&CONFERENCE FEES	500.00	250.00	3,500.00	3,250.00
2-12-216-00 POSTAGE		476.19	5,500.00	5,023.81
2-12-217-00 TELEPHONE	1,401.15	1,261.27	15,000.00	13,738.73
2-12-221-00 ADVERTISING		875.00	20,000.00	19,125.00
2-12-224-00 MUNICIPAL MEMBERSHIP FEES	2,495.95	1,415.00	13,000.00	11,585.00
2-12-239-00 COMPUTER SERVICES	3,125.00	3,425.00	75,000.00	71,575.00
2-12-252-00 REPAIRS OF BUILDING	4,094.70		28,000.00	28,000.00
2-12-256-00 CONTRACTED SERVICES (GENERAL)		151.14	2,800.00	<i>2,648.86</i>
2-12-263-00 RENTAL & LEASE OF EQUIPMENT	1,281.89	186.96	8,000.00	7,813.04
2-12-274-00 INSURANCE		37.65	15,000.00	14,962.35
2-12-342-00 ASSESSMENT SERVICES		197.50	86,000.00	85, 802. 50
2-12-510-00 STATIONERY & OFFICE SUPPLIES	332.73	92.83	15,000.00	14,907.17
2-12-518-00 PUBLIC RELATIONS (COUNCIL)	1,682.00	118.60	20,000.00	19,881.40
2-12-540-00 UTILITIES	3,030.39	2,874.75	9,000.00	6,125.25
2-12-810-00 BANK CHARGES	235.27	92.88	5,000.00	4,907.12
2-12-990-00 PENNY ADJUSTMENTS	(0.03)	0.01		(0.01)
2-12-211-00 LODGING AND MILEAGE			12,000.00	12,000.00
2-12-213-00 MEAL ALLOWANCE			1,500.00	1,500.00
2-12-215-00 FREIGHT & EXPRESS			300.00	300.00
2-12-220-00 ASSESSMENT REVIEW BOARD MEMBER COSTS			2,000.00	2,000.00
2-12-231-00 ACCOUNTANT SERVICES			32,000.00	32,000.00
2-12-232-00 LEGAL SERVICES			20,000.00	20,000.00
2-12-253-00 EQUIPMENT & FURNISHINGS (non-capital)			5,000.00	5,000.00
2-12-257-00 CONTRACTED SERVICES - JANITOR			10,000.00	10,000.00
2-12-341-00 LAND TITLES SERVICES			1,500.00	1,500.00
2-12-762-00 TRANS. TO CAPITAL FUNCTIONS			10,000.00	10,000.00
2-12-764-00 TRANSFER TO OPERATING RESERVE			50,000.00	50,000.00
2-12-910-00 CANCELLATION OF TAXES			16,500.00	16,500.00
Total Administration	64,416.37	61,843.20	1,090,194.00	1,028,350.80
Policing:				
2-21-256-00 RURAL CRIME WATCH COSTS			1,500.00	1,500.00
Total Policing	-	-	1,500.00	1,500.00
Fire Protection: 2-23-256-00 FIRE DEPT. EXPENSES			93,000.00	93,000.00
2-20-200-00 FINE DEFT. LAFLINGES			33,000.00	33,000.00



	Prior year	Year to date	2019 Budget YTD	Variance
2-23-274-00 INSURANCE			1,500.00	1,500.00
2-23-764-00 TRANSFER TO RESERVE			30,000.00	30,000.00
2-23-770-00 GRANTS TO ORGANIZATIONS			500.00	500.00
			000.00	000.00
Total Fire Protection	<del>=</del> 0		125,000.00	125,000.00
D.11. O.61				
Public Safety:			0.500.00	0.500.00
2-24-141-00 EMERGENCY PLANNING - TRAINING			2,500.00	2,500.00
2-24-211-00 EMERGENCY PLANNING- LODGING AND MILAGE			500.00	500.00
2-24-213-00 EMERGENCY PLANNING - MEAL ALLOWANCE			300.00	300.00
2-24-256-00 CONTRACTED SERVICES - DISPATCH SERVICES			5,400.00	5,400.00
2-24-520-00 EMERG. PLAN SMALLS TOOLS/SUPPLIES			2,500.00	2,500.00
Total Public Safety	3		11,200.00	11,200.00
,				•
Ambulance and Health:				
2-25-770-00 GRANTS TO ORGANIZATIONS			35,550.00	35, 550.00
T (-1 A - 6 1 111 - 16			05.550.00	05.550.00
Total Ambulance and Health			35,550.00	35,550.00
Bylaw Enforcement:				
2-26-111-00 SALARIES-DO NOT USE	571.76		7,391.00	7,391.00
2-26-130-00 ER SHARE - CPP/EI - DO NOT USE	39.12		316.00	316.00
2-26-132-00 AMEB BENEFITS - DO NOT USE	42.16		503.00	503.00
2-26-134-00 EMPLOYER'S SHARE LAPP - DO NOT USE	62.11		819.00	819.00
2-26-135-00 WORKERS COMPENSATION BOARD	63.33		919.00	919.00
2-26-217-00 TELEPHONE	62.44		1,000.00	1,000.00
2-26-219-00 GPS Equip and Fees	50.00		900.00	900.00
2-26-141-00 STAFF TRAINING			1,000.00	1,000.00
2-26-211-00 LODGING AND MILEAGE			4,000.00	4,000.00
2-26-213-00 MEAL ALLOWANCE			750.00	750.00
2-26-214-00 EMPLOYEE MEMBERSHIP&CONFERENCE FEES			2,000.00	2,000.00
2-26-215-00 FREIGHT & EXPRESS			150.00	150.00
2-26-256-08 ANIMAL CONTROL - CONTRACTED SERVICES			5,000.00	5,000.00
2-26-274-00 INSURANCE			1,700.00	1,700.00
2-26-520-00 SMALL TOOLS/SUPPLIES			2,500.00	2,500.00
2-26-520-08 ANIMAL CONTROL - SUPPLIES/SMALL TOOLS			200.00	200.00
2-26-521-00 FUEL AND OIL			9,000.00	9,000.00
2-26-522-00 VEHICLE PARTS & REPAIRS			2,500.00	2,500.00
2-26-524-00 TIRES AND TIRE REPAIR			500.00	500.00
2-26-770-08 ANIMAL CONTROL CONTRIB TO OTHER LOCAL GOVT			3,000.00	3,000.00
Total Bylaw Enforcement	890.92	·	44,148.00	44,148.00
Public Works:				
2-32-111-00 SALARIES	62,322.32	70,970.55	700,174.00	629, 203. 45
2-32-111-00 SALAKIES 2-32-130-00 ER SHARE CPP/EI	4,259.13	4,556.16	43,068.00	38,511.84
2-32-130-00 EN SHARE OF THE 2-32-132-00 AMEB BENEFITS	4,339.07	3,911.85	37,233.00	33,321.15
2-32-134-00 EMPLOYER'S SHARE LAPP	6,274.25	6,389.36	65,713.00	59,323.64
2-32-135-00 WORKERS COMPENSATION BOARD	1,393.21	1,046.74	20,210.00	19,163.26
2-32-136-00 EMPLOYER'S SHARE RRSP	51.15	.,515.14	_0,_ 10.00	,
2-32-214-00 EMPLOYEE MEMBERSHIP&CONFERENCE FEES	400.00		2,500.00	2,500.00
2-32-215-00 FREIGHT & EXPRESS	31.70	213.93	3,000.00	2,786.07
= == <del> </del>			-,	, =



	Prior year	Year to date	2019 Budget YTD	Variance
2-32-217-00 TELEPHONE	218.32		5,000.00	5,000.00
2-32-219-00 GPS Equipment & Fees	181.00	690.81	3,000.00	2,309.19
2-32-256-00 CONTRACTED SERVICES (GENERAL)	4,002.00	266.26	95,500.00	95, 233.74
2-32-257-00 CONTRACTED REPAIRS (PARTS & LABOR) -VEHICLES	•	28.13	15,000.00	14,971.87
2-32-270-00 LICENCES & PERMITS		97.00	2,000.00	1,903.00
2-32-274-00 INSURANCE		(512.94)	15,000.00	15,512.94
2-32-510-00 STATIONERY & OFFICE SUPPLIES	240.38	38.94	2,500.00	2,461.06
2-32-520-00 SMALL TOOLS/SUPPLIES	869.16	814.23	35,000.00	34,185.77
2-32-521-00 FUEL AND OIL	207.12		120,000.00	120,000.00
2-32-524-00 TIRES AND TIRE REPAIR		1,360.00	5,000.00	3,640.00
2-32-525-00 PARTS FOR HEAVY EQUIPMENT		1,081.85	75,000.00	73,918.15
2-32-540-00 UTILITIES	1,535.24	1,651.87	35,000.00	33,348.13
2-32-141-00 STAFF TRAINING	.,	1,00	2,000.00	2,000.00
2-32-211-00 LODGING AND MILEAGE			1,500.00	1,500.00
2-32-213-00 MEAL ALLOWANCE			1,000.00	1,000.00
2-32-233-00 ENGINEERING BRIDGES			40,000.00	40,000.00
2-32-234-00 ENGINEERING - OTHER			7,500.00	7,500.00
2-32-251-00 CONTRACTED LABOR - HEAVY EQUIPMENT			9,000.00	9,000.00
2-32-252-00 REPAIRS OF BUILDING			90,000.00	90,000.00
2-32-258-00 CONTRACTED SERVICES- (DUST CONTROL)			110,000.00	110,000.00
2-32-259-00 RECYCLE CONTRACT FEES-SHOP			4,500.00	4,500.00
2-32-263-00 RENTAL & LEASE OF EQUIP and LAND			2,000.00	2,000.00
2-32-522-00 SIGNAGE			15,000.00	15,000.00
2-32-523-00 BRIDGE AND CULVERT MATERIALS			150,000.00	150,000.00
2-32-762-00 TRANS. TO CAPITAL FUNCTIONS			937,900.00	937,900.00
2-32-764-00 TRANSFER TO CAPITAL RESERVE			600,000.00	600,000.00
2-32-704-00 HAROLEN TO OAI HAE NEGERVE			500,000.00	000,000.00
Total Public Works	86,324.05	92,604.74	3,250,298.00	3,157,693.26
	86,324.05	92,604.74	3,250,298.00	3,157,693.26
Safety:	86,324.05			
Safety: 2-32-111-10 SALARIES	86,324.05	92,604.74 2,722.96 186.40	3,250,298.00 22,500.00 1,250.00	19,777.04
Safety:	86,324.05	2,722.96 186.40	22,500.00	19,777.04 1,063.60
Safety: 2-32-111-10 SALARIES 2-32-130-10 EMPLOYER'S SHARE - CPP/UIC 2-32-132-10 AMEB BENEFITS	86,324.05	2,722.96	22,500.00	19,777.04 1,063.60 (244.56)
Safety: 2-32-111-10 SALARIES 2-32-130-10 EMPLOYER'S SHARE - CPP/UIC	86,324.05	2,722.96 186.40 244.56	22,500.00	19,777.04 1,063.60 (244.56) (268.01)
Safety: 2-32-111-10 SALARIES 2-32-130-10 EMPLOYER'S SHARE - CPP/UIC 2-32-132-10 AMEB BENEFITS 2-32-134-10 EMPLOYER'S SHARE LAPP 2-32-135-10 WORKERS COMPENSATION BOARD	86,324.05	2,722.96 186.40 244.56 268.01 69.60	22,500.00 1,250.00	19,777.04 1,063.60 (244.56) (268.01) (69.60)
Safety: 2-32-111-10 SALARIES 2-32-130-10 EMPLOYER'S SHARE - CPP/UIC 2-32-132-10 AMEB BENEFITS 2-32-134-10 EMPLOYER'S SHARE LAPP 2-32-135-10 WORKERS COMPENSATION BOARD 2-32-520-10 SAFETY SUPPLIES	86,324.05	2,722.96 186.40 244.56 268.01	22,500.00 1,250.00 7,500.00	19,777.04 1,063.60 (244.56) (268.01) (69.60) 7,362.28
Safety: 2-32-111-10 SALARIES 2-32-130-10 EMPLOYER'S SHARE - CPP/UIC 2-32-132-10 AMEB BENEFITS 2-32-134-10 EMPLOYER'S SHARE LAPP 2-32-135-10 WORKERS COMPENSATION BOARD 2-32-520-10 SAFETY SUPPLIES 2-32-141-10 STAFF SAFETY TRAINING	86,324.05	2,722.96 186.40 244.56 268.01 69.60	22,500.00 1,250.00 7,500.00 1,500.00	19,777.04 1,063.60 (244.56) (268.01) (69.60) 7,362.28 1,500.00
Safety: 2-32-111-10 SALARIES 2-32-130-10 EMPLOYER'S SHARE - CPP/UIC 2-32-132-10 AMEB BENEFITS 2-32-134-10 EMPLOYER'S SHARE LAPP 2-32-135-10 WORKERS COMPENSATION BOARD 2-32-520-10 SAFETY SUPPLIES 2-32-141-10 STAFF SAFETY TRAINING 2-32-211-10 LODGING AND MILEAGE - safety	86,324.05	2,722.96 186.40 244.56 268.01 69.60	22,500.00 1,250.00 7,500.00 1,500.00 3,000.00	19,777.04 1,063.60 (244.56) (268.01) (69.60) 7,362.28 1,500.00 3,000.00
Safety: 2-32-111-10 SALARIES 2-32-130-10 EMPLOYER'S SHARE - CPP/UIC 2-32-132-10 AMEB BENEFITS 2-32-134-10 EMPLOYER'S SHARE LAPP 2-32-135-10 WORKERS COMPENSATION BOARD 2-32-520-10 SAFETY SUPPLIES 2-32-141-10 STAFF SAFETY TRAINING 2-32-211-10 LODGING AND MILEAGE - safety 2-32-213-10 MEAL ALLOWANCE safety	86,324.05	2,722.96 186.40 244.56 268.01 69.60	22,500.00 1,250.00 7,500.00 1,500.00 3,000.00 750.00	19,777.04 1,063.60 (244.56) (268.01) (69.60) 7,362.28 1,500.00 3,000.00 750.00
Safety: 2-32-111-10 SALARIES 2-32-130-10 EMPLOYER'S SHARE - CPP/UIC 2-32-132-10 AMEB BENEFITS 2-32-134-10 EMPLOYER'S SHARE LAPP 2-32-135-10 WORKERS COMPENSATION BOARD 2-32-520-10 SAFETY SUPPLIES 2-32-141-10 STAFF SAFETY TRAINING 2-32-211-10 LODGING AND MILEAGE - safety 2-32-213-10 MEAL ALLOWANCE safety 2-32-214-10 EMPLOYEE MEMBERSHIP&CONFERENCE FEES Safety	86,324.05	2,722.96 186.40 244.56 268.01 69.60	22,500.00 1,250.00 7,500.00 1,500.00 3,000.00 750.00 500.00	19,777.04 1,063.60 (244.56) (268.01) (69.60) 7,362.28 1,500.00 3,000.00 750.00 500.00
Safety: 2-32-111-10 SALARIES 2-32-130-10 EMPLOYER'S SHARE - CPP/UIC 2-32-132-10 AMEB BENEFITS 2-32-134-10 EMPLOYER'S SHARE LAPP 2-32-135-10 WORKERS COMPENSATION BOARD 2-32-520-10 SAFETY SUPPLIES 2-32-141-10 STAFF SAFETY TRAINING 2-32-211-10 LODGING AND MILEAGE - safety 2-32-213-10 MEAL ALLOWANCE safety 2-32-214-10 EMPLOYEE MEMBERSHIP&CONFERENCE FEES Safety 2-32-215-10 FREIGHT & EXPRESS Safety	86,324.05	2,722.96 186.40 244.56 268.01 69.60	22,500.00 1,250.00 7,500.00 1,500.00 3,000.00 750.00 500.00 100.00	19,777.04 1,063.60 (244.56) (268.01) (69.60) 7,362.28 1,500.00 3,000.00 750.00 500.00
Safety: 2-32-111-10 SALARIES 2-32-130-10 EMPLOYER'S SHARE - CPP/UIC 2-32-132-10 AMEB BENEFITS 2-32-134-10 EMPLOYER'S SHARE LAPP 2-32-135-10 WORKERS COMPENSATION BOARD 2-32-520-10 SAFETY SUPPLIES 2-32-141-10 STAFF SAFETY TRAINING 2-32-211-10 LODGING AND MILEAGE - safety 2-32-213-10 MEAL ALLOWANCE safety 2-32-214-10 EMPLOYEE MEMBERSHIP&CONFERENCE FEES Safety 2-32-215-10 FREIGHT & EXPRESS Safety 2-32-256-10 CONTRACTED SERVICES (Safety)	86,324.05	2,722.96 186.40 244.56 268.01 69.60	22,500.00 1,250.00 7,500.00 1,500.00 3,000.00 750.00 500.00 100.00 5,000.00	19,777.04 1,063.60 (244.56) (268.01) (69.60) 7,362.28 1,500.00 3,000.00 750.00 500.00 5,000.00
Safety: 2-32-111-10 SALARIES 2-32-130-10 EMPLOYER'S SHARE - CPP/UIC 2-32-132-10 AMEB BENEFITS 2-32-134-10 EMPLOYER'S SHARE LAPP 2-32-135-10 WORKERS COMPENSATION BOARD 2-32-520-10 SAFETY SUPPLIES 2-32-141-10 STAFF SAFETY TRAINING 2-32-211-10 LODGING AND MILEAGE - safety 2-32-213-10 MEAL ALLOWANCE safety 2-32-214-10 EMPLOYEE MEMBERSHIP&CONFERENCE FEES Safety 2-32-215-10 FREIGHT & EXPRESS Safety	86,324.05	2,722.96 186.40 244.56 268.01 69.60	22,500.00 1,250.00 7,500.00 1,500.00 3,000.00 750.00 500.00 100.00	19,777.04 1,063.60 (244.56) (268.01) (69.60) 7,362.28 1,500.00 3,000.00 750.00 500.00
Safety: 2-32-111-10 SALARIES 2-32-130-10 EMPLOYER'S SHARE - CPP/UIC 2-32-132-10 AMEB BENEFITS 2-32-134-10 EMPLOYER'S SHARE LAPP 2-32-135-10 WORKERS COMPENSATION BOARD 2-32-520-10 SAFETY SUPPLIES 2-32-141-10 STAFF SAFETY TRAINING 2-32-211-10 LODGING AND MILEAGE - safety 2-32-213-10 MEAL ALLOWANCE safety 2-32-214-10 EMPLOYEE MEMBERSHIP&CONFERENCE FEES Safety 2-32-215-10 FREIGHT & EXPRESS Safety 2-32-256-10 CONTRACTED SERVICES (Safety)	86,324.05	2,722.96 186.40 244.56 268.01 69.60	22,500.00 1,250.00 7,500.00 1,500.00 3,000.00 750.00 500.00 100.00 5,000.00	19,777.04 1,063.60 (244.56) (268.01) (69.60) 7,362.28 1,500.00 3,000.00 750.00 500.00 5,000.00
Safety: 2-32-111-10 SALARIES 2-32-130-10 EMPLOYER'S SHARE - CPP/UIC 2-32-132-10 AMEB BENEFITS 2-32-134-10 EMPLOYER'S SHARE LAPP 2-32-135-10 WORKERS COMPENSATION BOARD 2-32-520-10 SAFETY SUPPLIES 2-32-141-10 STAFF SAFETY TRAINING 2-32-211-10 LODGING AND MILEAGE - safety 2-32-213-10 MEAL ALLOWANCE safety 2-32-214-10 EMPLOYEE MEMBERSHIP&CONFERENCE FEES Safety 2-32-215-10 FREIGHT & EXPRESS Safety 2-32-256-10 CONTRACTED SERVICES (Safety) 2-32-510-10 STATIONERY & OFFICE SUPPLIES (Safety)	86,324.05	2,722.96 186.40 244.56 268.01 69.60 137.72	22,500.00 1,250.00 7,500.00 1,500.00 3,000.00 750.00 500.00 100.00 5,000.00 2,000.00	19,777.04 1,063.60 (244.56) (268.01) (69.60) 7,362.28 1,500.00 3,000.00 750.00 500.00 100.00 5,000.00 2,000.00
Safety: 2-32-111-10 SALARIES 2-32-130-10 EMPLOYER'S SHARE - CPP/UIC 2-32-132-10 AMEB BENEFITS 2-32-134-10 EMPLOYER'S SHARE LAPP 2-32-135-10 WORKERS COMPENSATION BOARD 2-32-520-10 SAFETY SUPPLIES 2-32-141-10 STAFF SAFETY TRAINING 2-32-211-10 LODGING AND MILEAGE - safety 2-32-213-10 MEAL ALLOWANCE safety 2-32-214-10 EMPLOYEE MEMBERSHIP&CONFERENCE FEES Safety 2-32-215-10 FREIGHT & EXPRESS Safety 2-32-256-10 CONTRACTED SERVICES (Safety) 2-32-510-10 STATIONERY & OFFICE SUPPLIES (Safety) Total Safety  Airport:		2,722.96 186.40 244.56 268.01 69.60 137.72	22,500.00 1,250.00 7,500.00 1,500.00 3,000.00 750.00 500.00 100.00 5,000.00 2,000.00	19,777.04 1,063.60 (244.56) (268.01) (69.60) 7,362.28 1,500.00 3,000.00 750.00 500.00 100.00 5,000.00 2,000.00
Safety:  2-32-111-10 SALARIES  2-32-130-10 EMPLOYER'S SHARE - CPP/UIC  2-32-132-10 AMEB BENEFITS  2-32-134-10 EMPLOYER'S SHARE LAPP  2-32-135-10 WORKERS COMPENSATION BOARD  2-32-520-10 SAFETY SUPPLIES  2-32-141-10 STAFF SAFETY TRAINING  2-32-211-10 LODGING AND MILEAGE - safety  2-32-213-10 MEAL ALLOWANCE safety  2-32-214-10 EMPLOYEE MEMBERSHIP&CONFERENCE FEES Safety  2-32-215-10 FREIGHT & EXPRESS Safety  2-32-256-10 CONTRACTED SERVICES (Safety)  2-32-510-10 STATIONERY & OFFICE SUPPLIES (Safety)  Total Safety  Airport:  2-33-111-00 SALARIES	714.73	2,722.96 186.40 244.56 268.01 69.60 137.72 3,629.25	22,500.00 1,250.00 7,500.00 1,500.00 3,000.00 750.00 500.00 100.00 5,000.00 2,000.00	19,777.04 1,063.60 (244.56) (268.01) (69.60) 7,362.28 1,500.00 3,000.00 750.00 500.00 100.00 5,000.00 2,000.00
Safety:  2-32-111-10 SALARIES  2-32-130-10 EMPLOYER'S SHARE - CPP/UIC  2-32-132-10 AMEB BENEFITS  2-32-134-10 EMPLOYER'S SHARE LAPP  2-32-135-10 WORKERS COMPENSATION BOARD  2-32-520-10 SAFETY SUPPLIES  2-32-141-10 STAFF SAFETY TRAINING  2-32-211-10 LODGING AND MILEAGE - safety  2-32-213-10 MEAL ALLOWANCE safety  2-32-214-10 EMPLOYEE MEMBERSHIP&CONFERENCE FEES Safety  2-32-215-10 FREIGHT & EXPRESS Safety  2-32-256-10 CONTRACTED SERVICES (Safety)  2-32-510-10 STATIONERY & OFFICE SUPPLIES (Safety)  Total Safety  Airport:  2-33-111-00 SALARIES  2-33-130-00 ER SHARE CPP/EI	714.73 48.92	2,722.96 186.40 244.56 268.01 69.60 137.72 3,629.25	22,500.00 1,250.00 7,500.00 1,500.00 3,000.00 750.00 500.00 100.00 5,000.00 2,000.00 44,100.00	19,777.04 1,063.60 (244.56) (268.01) (69.60) 7,362.28 1,500.00 3,000.00 750.00 500.00 100.00 5,000.00 2,000.00
Safety:  2-32-111-10 SALARIES  2-32-130-10 EMPLOYER'S SHARE - CPP/UIC  2-32-132-10 AMEB BENEFITS  2-32-134-10 EMPLOYER'S SHARE LAPP  2-32-135-10 WORKERS COMPENSATION BOARD  2-32-520-10 SAFETY SUPPLIES  2-32-141-10 STAFF SAFETY TRAINING  2-32-211-10 LODGING AND MILEAGE - safety  2-32-213-10 MEAL ALLOWANCE safety  2-32-214-10 EMPLOYEE MEMBERSHIP&CONFERENCE FEES Safety  2-32-215-10 FREIGHT & EXPRESS Safety  2-32-256-10 CONTRACTED SERVICES (Safety)  2-32-510-10 STATIONERY & OFFICE SUPPLIES (Safety)  Total Safety  Airport:  2-33-111-00 SALARIES  2-33-130-00 ER SHARE CPP/EI  2-33-132-00 AMEB BENEFITS	714.73 48.92 52.60	2,722.96 186.40 244.56 268.01 69.60 137.72 3,629.25 757.33 52.41 26.46	22,500.00 1,250.00 7,500.00 1,500.00 3,000.00 750.00 500.00 100.00 5,000.00 2,000.00 44,100.00 630.00	19,777.04 1,063.60 (244.56) (268.01) (69.60) 7,362.28 1,500.00 3,000.00 750.00 500.00 100.00 5,000.00 2,000.00 40,470.75
Safety:  2-32-111-10 SALARIES  2-32-130-10 EMPLOYER'S SHARE - CPP/UIC  2-32-132-10 AMEB BENEFITS  2-32-134-10 EMPLOYER'S SHARE LAPP  2-32-135-10 WORKERS COMPENSATION BOARD  2-32-520-10 SAFETY SUPPLIES  2-32-141-10 STAFF SAFETY TRAINING  2-32-211-10 LODGING AND MILEAGE - safety  2-32-213-10 MEAL ALLOWANCE safety  2-32-214-10 EMPLOYEE MEMBERSHIP&CONFERENCE FEES Safety  2-32-215-10 FREIGHT & EXPRESS Safety  2-32-256-10 CONTRACTED SERVICES (Safety)  2-32-510-10 STATIONERY & OFFICE SUPPLIES (Safety)  Total Safety  Airport:  2-33-111-00 SALARIES  2-33-130-00 ER SHARE CPP/EI  2-33-132-00 AMEB BENEFITS  2-33-134-00 ER SHARE LAPP	714.73 48.92 52.60 77.64	2,722.96 186.40 244.56 268.01 69.60 137.72 3,629.25 757.33 52.41 26.46 55.22	22,500.00 1,250.00 7,500.00 1,500.00 3,000.00 750.00 500.00 100.00 5,000.00 2,000.00 44,100.00 630.00 1,000.00	19,777.04 1,063.60 (244.56) (268.01) (69.60) 7,362.28 1,500.00 3,000.00 750.00 500.00 100.00 5,000.00 2,000.00 40,470.75 8,481.67 347.59 603.54 944.78
Safety:  2-32-111-10 SALARIES  2-32-130-10 EMPLOYER'S SHARE - CPP/UIC  2-32-132-10 AMEB BENEFITS  2-32-134-10 EMPLOYER'S SHARE LAPP  2-32-135-10 WORKERS COMPENSATION BOARD  2-32-520-10 SAFETY SUPPLIES  2-32-141-10 STAFF SAFETY TRAINING  2-32-211-10 LODGING AND MILEAGE - safety  2-32-213-10 MEAL ALLOWANCE safety  2-32-214-10 EMPLOYEE MEMBERSHIP&CONFERENCE FEES Safety  2-32-215-10 FREIGHT & EXPRESS Safety  2-32-256-10 CONTRACTED SERVICES (Safety)  2-32-510-10 STATIONERY & OFFICE SUPPLIES (Safety)  Total Safety  Airport:  2-33-111-00 SALARIES  2-33-130-00 ER SHARE CPP/EI  2-33-132-00 AMEB BENEFITS	714.73 48.92 52.60	2,722.96 186.40 244.56 268.01 69.60 137.72 3,629.25 757.33 52.41 26.46	22,500.00 1,250.00 7,500.00 1,500.00 3,000.00 750.00 500.00 100.00 5,000.00 2,000.00 44,100.00 630.00	19,777.04 1,063.60 (244.56) (268.01) (69.60) 7,362.28 1,500.00 3,000.00 750.00 500.00 100.00 5,000.00 2,000.00 40,470.75



	Prior year	Year to date	2019 Budget YTD	Variance
2-33-224-00 MEMBERSHIPS	650.00		750.00	750.00
2-33-520-00 SMALL TOOLS/SUPPLIES	3,788.90		7,500.00	7,500.00
2-33-540-00 UTILITIES	897.54	990.72	13,000.00	12,009.28
2-33-810-00 BANK/VISA CHARGES	113.24	103.39	2,500.00	2,396.61
2-33-141-00 STAFF TRAINING			2,500.00	2,500.00
2-33-211-00 LODGING AND MILEAGE			2,500.00	2,500.00
2-33-213-00 MEAL ALLOWANCE			300.00	300.00
2-33-215-00 FREIGHT & EXPRESS			100.00	100.00
2-33-221-00 ADVERTISING			1,500.00	1,500.00
2-33-256-00 CONTRACTED SERVICES (GENERAL)			28,000.00	28,000.00
2-33-257-00 CONTRACTED SERVICES (JANITOR)			2,500.00	2,500.00
2-33-258-00 MONITORING & MAINTENANCE			10,500.00	10,500.00
2-33-270-00 LICENCES & PERMITS			450.00	450.00
2-33-274-00 INSURANCE			4,000.00	4,000.00
2-33-518-00 PROMOTIONS/PUBLIC RELATIONS			1,500.00	1,500.00
2-33-521-00 FUEL AND OIL			40,000.00	40,000.00
2-33-525-00 PARTS FOR REPAIRS			7,500.00	7,500.00
2-33-764-00 TRANSFER TO RESERVE			100,000.00	100,000.00
Total Airport	6,648.04	2,267.72	240,619.00	238,351.28
Grading:				
2-34-111-00 Salaries	31,293.42	32,675.15	319,045.00	286, 369.85
2-34-130-00 ER SHARECPP/EI	2,126.25	2,266.66	17,394.00	15,127.34
2-34-132-00 AMEB BENEFITS	1,916.92	1,483.19	19,685.00	18,201.81
2-34-134-00 ER SHARE LAPP	3,181.60	2,383.86	30,149.00	27,765.14
2-34-135-00 WORKERS COMPENSATION BOARD	235.22	837.15	3,412.00	2,574.85
2-34-215-00 FREIGHT & EXPRESS	131.56	66.50	4,000.00	3,933.50
2-34-219-00 GPS EQUIPMENT & FEES	307.00		4,200.00	4,200.00
2-34-274-00 INSURANCE		326.00	9,000.00	8,674.00
2-34-520-00 SMALL TOOLS & SUPPLIES		23.97	3,500.00	3,476.03
2-34-521-00 FUEL & OIL	1,852.01		275,000.00	275,000.00
2-34-524-00 TIRES & TIRE REPAIRS - GRADERS	•	409.90	10,000.00	9,590.10
2-34-525-00 PARTS FOR GRADERS		257.48	25,000.00	24,742.52
2-34-540-00 UTILITIES	152.23	212.48	1,500.00	1,287.52
2-34-217-00 TELEPHONE			1,000.00	1,000.00
2-34-251-00 CONTRACTED LABOUR - GRADERS			7,500.00	7,500.00
2-34-522-00 BLADES & PICKS			45,000.00	45,000.00
Total Grading	41,196.21	40,942.34	775,385.00	734,442.66
Gravel:				
2-35-111-00 SALARIES HAULING	1,529.90	791.43	101,059.00	100,267.57
2-35-130-00 ER SHARE CPP/EI-HAULING	104.77	54.88	9,094.00	9,039.12
2-35-132-00 GRAVEL HAULING - AMEB	103.84	29.38	6,500.00	6,470.62
2-35-134-00 GRAVEL HAULING-ER SHARE LAPP	169.18	87.76	9,000.00	8,912.24
2-35-135-00 WORKERS COMPENSATION BOARD	174.91	418.77	2,537.00	2,118.23
2-35-217-00 TELEPHONE	159.44		2,000.00	2,000.00
2-35-525-00 PARTS - HEAVY EQUIPMENT	923.10		30,000.00	30,000.00
2-35-540-00 UTILITIES	251.68	263.28	2,500.00	2,236,72
2-35-111-10 SALARIES LOADING			34,632.00	34,632.00
2-35-130-10 ER SHARE CPP/EI-LOADING			2,460.00	2,460.00
2-35-132-10 AMEB BENEFITS			3,000.00	3,000.00



	Prior year	Year to date	2019 Budget YTD	Variance
2-35-134-10 GRAVEL LOADING-ER SHARE LAPP	1 Hor year	Tear to date		
2-35-215-00 FREIGHT & EXPRESS - GRAVEL			4,000.00 500.00	4,000.00
2-35-251-00 Contracted Labour - Heavy Equipment GRAVEL				500.00 45,000.00
2-35-251-00 CONTRACTED SERVICES			45,000.00 135,000.00	•
2-35-263-00 CONTRACTED SERVICES 2-35-263-00 RENTAL/LEASE OF EQUIPMENT			125,000.00 50,000.00	125,000.00 50,000.00
2-35-274-00 INSURANCE			10,000.00	10,000.00
2-35-520-00 SMALL TOOLS/SUPPLIES			3,000.00	3,000.00
2-35-521-00 FUEL & OIL			121,000.00	121,000.00
2-35-524-00 TIRES & TIRE REPAIR - GRAVEL EQUIP			10,000.00	10,000.00
2-35-764-00 TRANSFER TO OPERATING RESERVE			150,000.00	150,000.00
2 33 704 30 HV WOLEK TO OF ENVIRONMENTAL			130,000.00	730,000.00
Total Gravel	3,416.82	1,645.50	721,282.00	719,636.50
Water:				
2-41-111-10 SALARIES	857.67	1,294.58	11,087.00	9,792.42
2-41-111-16 SALARIES	1,715.35	1,929.98	22,173.00	20,243.02
2-41-111-17 SALARIES	1,715.35	1,929.98	22,173.00	20,243.02
2-41-130-10 ER SHARE CPP/EI	58.69	89.60	474.00	384.40
2-41-130-16 ER SHARE CPP/EI	117.38	133.56	949.00	815.44
2-41-130-17 ER SHARE CPP/EI	117.38	133.56	949.00	815.44
2-41-132-10 AMEB BENEFITS	63.11	44.96	755.00	710.04
2-41-132-16 AMEB BENEFITS	126.28	67.44	1,509.00	1,441.56
2-41-132-17 AMEB BENEFITS	126.28	67.44	1,509.00	1,441.56
2-41-134-10 ER SHARE LAPP	93.16	93.85	1,228.00	1,134.15
2-41-134-16 ER SHARE LAPP	186.32	140.79	2,456.00	2,315.21
2-41-134-17 ER SHARE LAPP	186.32	140.79	2,456.00	2,315.21
2-41-135-10 Workers Compensation Board		65.00		(65.00)
2-41-135-16 Workers Compensation Board		65.00		(65.00)
2-41-135-17 Workers Compensation Board		40.00		(40.00)
2-41-215-10 FREIGHT & EXPRESS	136.53		2,500.00	2,500.00
2-41-215-16 FREIGHT & EXPRESS		66.53	300.00	233.47
2-41-215-17 FREIGHT & EXPRESS		66.52	300.00	233.48
2-41-217-16 TELEPHONE - BLUESKY	98.05	65.04	1,300.00	1,234.96
2-41-217-17 TELEPHONE	318.00	261.84	3,600.00	3,338.16
2-41-256-17 CONTRACTED SERVICES (GENERAL)	612.08		3,500.00	3,500.00
2-41-257-00 Contracted Services Vehicle Parts & Labour		32.51		(32.51)
2-41-520-10 SMALL TOOLS/SUPPLIES		6.40	500.00	493.60
2-41-520-16 SMALL TOOLS/SUPPLIES	25.47	266.62	4,000.00	3,733.38
2-41-520-17 SMALL TOOLS/SUPPLIES	25.48	765.30	4,000.00	3,234.70
2-41-525-16 PARTS FOR REPAIRS		54.04	4,000.00	3,945.96
2-41-525-17 PARTS AND REPAIRS	30.67	127.53	4,000.00	3,872.47
2-41-531-16 CHEMICAL		873.77	1,500.00	626.23
2-41-531-17 CHEMICAL	70.00	356.54	1,500.00	1,143.46
2-41-540-10 UTILITIES	759.43	668.44	8,000.00	7,331.56
2-41-540-16 UTILITIES	1,137.04	1,087.24	12,000.00	10,912.76
2-41-540-17 UTILITIES	1,151.01	733.53	10,000.00	9,266.47
2-41-770-00 CONTRIB TO OTHER ORGANIZATIONS		200.00	200.00	
2-41-256-10 CONTRACTED SERVICES (GENERAL)			3,000.00	3,000.00
2-41-256-16 CONTRACTED SERVICES			3,500.00	3,500.00
2-41-274-10 INSURANCE			1,200.00	1,200.00
2-41-541-16 UTILITIES-BLUESKY LINE			90,000.00	90,000.00
2-41-764-16 TRANSFER TO RESERVES			50,000.00	50,000.00
			-	·———



	Prior year	Year to date	2019 Budget YTD	Variance
Total Water	9,727.05	11,868.38	276,618.00	264,749.62
Course				
Sewer: 2-42-111-16 SALARIES	786.20	830.68	10,163.00	9,332.32
2-42-111-17 SALARIES	786.20	830.65	10,163.00	9,332.35 9,332.35
2-42-130-16 ER SHARE CPP/EI	53.79	57.48	435.00	9,332.33 377.52
2-42-130-17 ER SHARE CPP/EI	53.79	57.46	435.00	377.54
2-42-132-16 AMEB BENEFITS	57.84	29.11	692.00	662.89
2-42-132-17 AMEB BENEFITS	57.84	29.05	692.00	662.95
2-42-134-16 ER SHARE LAPP	85.39	60.74	1,126.00	1,065.26
2-42-134-17 ER SHARE LAPP	85.39	60.69	1,125.00	1,064.31
2-42-135-16 Workers Compensation Board		20.00	.,	(20.00)
2-42-135-17 Workers Compensation Board		19.19		(19.19)
2-42-217-16 TELEPHONE	65.05	65.04	800.00	734.96
2-42-525-16 REPAIRS & MTNCE		54.02	1,000.00	945.98
2-42-525-17 REPAIRS & MTNCE		54.03	1,000.00	945.97
2-42-540-16 UTILITIES	218.58	217.18	3,000.00	2,782.82
2-42-540-17 UTILITIES	362.54	345.41	4,000.00	3,654.59
2-42-215-16 FREIGHT AND EXPRESS			100.00	100.00
2-42-215-17 FREIGHT AND EXPRESS			100.00	100.00
2-42-256-16 CONTRACTED SERVICES (GENERAL)			4,000.00	4,000.00
2-42-256-17 CONTRACTED SERVICES (GENERAL)			4,000.00	4,000.00
2-42-531-16 CHEMICALS			3,500.00	3,500,00
2-42-531-17 CHEMICALS			3,500.00	3,500.00
2-42-764-16 TRANSFER TO RESERVE			50,000.00	50,000.00
Total Sewer	2,612.61	2,730.73	99,831.00	97,100.27
Waste Management:				
2-43-256-10 NORTH REGIONAL LANDFILL FILL REQUISITION		76,140.87	111,880.00	35,739.13
2-43-256-16 CONTRACTED SERVICES (GENERAL)			9,100.00	9,100.00
2-43-256-17 CONTRACTED SERVICES (GENERAL)			7,500.00	7,500.00
2-43-259-16 RECYCLE CONTRACT FEES-BLUESKY			4,000.00	4,000.00
2-43-259-17 RECYCLE CONTRACT FEES-WHITELAW			4,000.00	4,000.00
Total Waste Management	<del></del>	76,140.87	136,480.00	60,339.13
FCSS:				
2-51-151-00 MEETING FEES (MEMBER AT LARGE)			300.00	300.00
2-51-770-00 GRANTS TO ORGANIZATIONS			39,900.00	39,900.00
Total FCSS			40,200.00	40,200.00
Cemeteries:				
2-56-135-00 WORKERS COMPENSATION BOARD	114.59	139.59	1,662.00	1,522.41
2-56-224-00 MEMBERSHIP FEES	121.00		•	•
2-56-111-00 SALARIES			40,778.00	40,778.00
2-56-130-00 EMPLOYER'S SHARE - CPP/EI			3,005.00	3,005.00
2-56-136-00 EMPLOYER'S SHARE RRSP			350.00	350.00
2-56-274-00 INSURANCE			200.00	200.00
2-56-520-00 SMALL TOOLS/SUPPLIES			1,000.00	1,000.00
2-56-525-00 PARTS FOR REPAIRS			500.00	500.00
2-56-762-00 TRANSFER TO CAPITAL FUNCTIONS			38,000.00	38,000.00



	Prior year	Year to date	2019 Budget YTD	Variance
2-56-764-00 TRANSFER TO RESERVE			25,000.00	25,000.00
Total Cemeteries	235.59	139.59	110,495.00	110,355.41
Planning and Development:				
2-61-257-00 Planning Contract Services (MMSA)	86,279.00	85,000.00	86,500.00	1,500.00
2-61-141-00 Staff and Member Training			500.00	500.00
2-61-151-00 Member-at-large meeting fees			600.00	600.00
2-61-221-00 ADVERTISING-LAND DEVELOPMENT			5,000.00	5,000.00
2-61-234-00 LAND DEVELOPMENT - SURVEY/ENGINEERING			7,500.00	7,500.00
2-61-256-00 LAND DEVELOPMENT - CONTRACTED SERVICES			3,500.00	3,500.00
Total Planning and Development	86,279.00	85,000.00	103,600.00	18,600.00
Economic Development:				
2-61-224-02 MUNICIPAL MEMBERSHIPS		2,587.96		(2,587.96)
2-61-221-02 Advertising/Promotion ECON DEV			4,200.00	4,200.00
2-61-770-02 GRANTS TO IND/ORGS - (Econ Dev)			17,900.00	17,900.00
2-61-773-02 GRANTS TO OTHER LOCAL GOVT (ECON DEV)			15,200.00	15,200.00
Total Economic Development		2,587.96	37,300.00	34,712.04
ASB:				
2-62-111-17 AG. FIELDMAN SALARY	6,202.44	6,202.44	72,086.00	65,883.56
2-62-130-17 CPP/EI - AF	424.90	429.90	3,955.00	3,525.10
2-62-132-17 BENEFITS - AF	565.08	572.78	6,710.00	6,137.22
2-62-134-17 LAPP - AF	645.56	640.74	7,747.00	7,106.26
2-62-135-17 WCB-AF	130.27	139.59	1,890.00	1,750.41
2-62-135-20 WCB - SOIL CONSERVATION PRGM	12.97	7.16	188.00	180.84
2-62-135-33 WCB - WEED INSPECTORSI	54.88	55.68	796.00	740.32
2-62-135-34 WCB - TOWN WEED INSPECTOR	4.52			
2-62-135-35 WCB-BRUSHER/MOWER OP	81.12	69.60	1,177.00	1,107.40
2-62-135-49 WCB-BLACK LEG INSPECTOR	5.73	7.16	83.00	75.84
2-62-211-17 LODGING & MILEAGE - AF	212.38		5,700.00	5,700.00
2-62-213-16 MEAL ALLOWANCE - ASB	110.00		1,200.00	1,200.00
2-62-214-16 CONFERENCE FEES - ASB	2,420.00	250.00	4,000.00	3,750.00
2-62-214-17 CONFERENCE FEES - AF	605.00	50.00	2,600.00	2,550.00
2-62-215-16 FREIGHT- ASB	243.90		750.00	750.00
2-62-217-16 TELEPHONE - ASB	62.44		2,800.00	2,800.00
2-62-219-33 GPS Equipment & Fees	240.00		3,000.00	3,000.00
2-62-251-16 REPAIRS & MTNCE - Unit #300 only 2-62-252-35 BLDG MAINT - CHEM SHED	1,396.00		2,100.00	2,100.00
2-62-520-41 SMALL TOOLS/SUPPLIES - RENTAL EQUIPMENT	92.50 1,235.20		500.00 2,200.00	500.00 2,200.00
2-62-521-35 FUEL & OIL - Brushing/Mowing	108.50		25,000.00	25,000.00
2-62-540-35 UTILITIES - BRUSHING/MOWING	100.50	42.00	350.00	308.00
2-62-540-40 UTILITIES - RESEARCH FARM	301.94	(46.38)	330.00	46.38
2-62-770-40 GRANT - TO ORGANIZATIONS	4,500.00	25,949.00	47,150.00	21,201.00
2-62-111-20 SALARY - SOIL CONSERVATION PRGM	1,000.00	20,010.00	4,000.00	4,000.00
2-62-111-33 SALARIES - WEED INSPECTORS (WI)			38,225.00	38,225.00
2-62-111-35 SALARY -BRUSHER/MOWER OP			64,386.00	64,386.00
2-62-111-49 SALARY - BLACKLEG INPSECTOR			6,000.00	6,000.00
2-62-130-20 CPP/EI - SOIL CONSERVATION PRGM			365.00	365.00
2-62-130-33 CPP/UIC - WI			2,280.00	2,280.00



	Prior year	Year to date	2019 Budget YTD	Variance
2-62-130-35 CPP/UIC - MO			4,811.00	4,811.00
2-62-130-49 CPP/UIC - BLACKLEG INPSECTOR			444.00	444.00
2-62-132-35 AMSC BENEFITS - BRUSHER OPERATOR			2,000.00	2,000.00
2-62-134-35 EMPLOYER'S SHARE LAPP - BRUSHER OPERATOR			2,418.00	2,418.00
2-62-136-35 GROUP RRSP-BRUSHER/MOWER OP			700.00	700.00
2-62-141-17 STAFF TRAINING - AF			1,500.00	1,500.00
2-62-141-33 STAFF TRAINING - WI WORKSHOP			350.00	350.00
2-62-141-49 STAFF TRAINING			200.00	200.00
2-62-151-16 BOARD MEMBERS - PER DIEMS			12,000.00	12,000.00
2-62-211-16 LODGING & MILEAGE - ASB			7,000.00	7,000.00
2-62-211-49 MILEAGE - PEST INPECTIONS			600.00	600.00
2-62-213-17 MEAL ALLOWANCE - AF			1,500.00	1,500.00
2-62-216-16 POSTAGE/FREIGHT - ASB			800.00	800.00
2-62-216-49 POSTAGE - PEST CONTROL NEWSLETTER			150.00	150.00
2-62-217-20 TELEPHONE - SOIL CONSERVATION PRGM			100.00	100.00
2-62-221-16 ADVERTISING - ASB			1,900.00	1,900.00
2-62-221-40 ADVERTISING - AB AG			200.00	200.00
2-62-223-33 PUBLICATIONS - WEED BROCHURES			300.00	300.00
2-62-251-20 REPAIRS - SOIL CONSERVATION			800.00	800.00
2-62-251-33 REPAIRS & MTNCE - WEED INSPECTOR VEHICLES			1,200.00	1,200.00
2-62-251-35 Repairs - Heavy Equipment			10,000.00	10,000.00
2-62-253-41 REPAIRS - RENTAL EQUIPMENT			6,500.00	6,500.00
2-62-256-35 ROADSIDE SPRAYING CONTRACTING			30,320.00	30,320.00
2-62-256-49 CONTRACTED - PEST CONTROL			7,500.00	7,500.00
2-62-274-16 INSURANCE - ASB			5,600.00	5,600.00
2-62-510-16 OFFICE SUPPLIES & SMALL FURNISHINGS- ASB			1,500.00	1,500.00
2-62-518-16 PUBLIC RELATIONS - Farm Family Awards			3,500.00	3,500.00
2-62-518-40 PUBLIC RELATIONS - FIELD DAY / MTGS			1,500.00	1,500.00
2-62-519-40 BSE/SCRAPPIE TESTING			1,500.00	1,500.00
2-62-520-20 SMALL TOOLS/SUPPLIES- SOIL CONSV PRGM			200.00	200.00
2-62-520-33 Small Tools & Supplies -WEED INSPECTION			600.00	600.00
2-62-520-35 SUPPLIES- TOOLS GRASS SEED/FERTILIZER			500.00	500.00
2-62-520-40 SUPPLIES/REPAIRS - AG FARM			500.00	500.00
2-62-520-49 SUPPLIES - AG PEST PROGRAMS			200.00	200.00
2-62-521-16 FUEL - AF Vehicle UNIT #300 only			3,700.00	3,700.00
2-62-521-20 FUEL - SOIL CONSERVATION			1,100.00	1,100.00
2-62-521-33 FUEL-Weed Inspector Vehicles			3,100.00	3,100.00
2-62-531-35 HERBICIDES			49,200.00	49,200.00
2-62-540-16 UTILITIES - ASB			2,500.00	2,500.00
2-62-762-35 TRANSFER TO CAPITAL FUNCTIONS			33,270.00	33,270.00
2-62-764-17 TRANSFER TO RESERVE			8,250.00	8,250.00
2-62-764-33 TRANSFER TO RESERVE			7,000.00	7,000.00
2-62-764-35 TRANSFER TO RESERVES			28,000.00	28,000.00
2-62-764-41 TRANSFER TO RESERVES			3,000.00	3,000.00
2-62-770-41 V.S.I. GRANT			30,500.00	30,500.00
Total ASB	19,655.33	34,369.67	585,751.00	551,381.33
Parks & Recreation:				
2-72-135-00 WORKERS COMPENSATION BOARD	114.59	139.58	1,662.00	1,522.42
2-72-540-00 UTILITIES	364.77	470.75	4,500.00	4,029.25
2-72-770-00 GRANTS TO INDIVIDUALS/ORGS.	500.00		138,000.00	138,000.00
2-72-111-00 SALARIES			40,778.00	40,778.00



	Prior year	Year to date	2019 Budget YTD	Variance
2-72-130-00 EMPLOYER'S SHARE - CPP/EI			3,005.00	3,005.00
2-72-136-00 EMPLOYER'S SHARE RRSP			273.00	273.00
2-72-151-00 MEETING FEES (MEMBER AT LARGE)			500.00	500.00
2-72-256-00 CONTRACTED SERVICES (GENERAL)			2,500.00	2,500.00
2-72-263-00 RECREATION - LAND LEASE			8,000.00	8,000.00
2-72-274-00 INSURANCE			9,000.00	9,000.00
2-72-520-00 SMALL TOOLS/SUPPLIES			3,000.00	3,000.00
2-72-521-00 FUEL AND OIL			5,000.00	5,000.00
2-72-525-00 REPAIRS AND MAINTENANCE			5,000.00	5,000.00
2-72-764-00 TRANSFER TO OPERATING RESERVE			25,000.00	25,000.00
2-72-773-00 GRANTS TO OTHER LOCAL GOVT			226,675.00	226,675.00
2-72-774-00 PVCRTS ACP GRANT EXPENDITURES			100,000.00	100,000.00
Total Dadis 9 Dassatina	070.00	040.00	F70 000 00	570 000 07
Total Parks & Recreation	979.36	610.33	572,893.00	572,282.67
Culture:				
2-74-151-00 MEETING FEES (MEMBER AT LARGE)	150.00		3,000.00	3,000.00
2-74-261-00 RENTAL OF LIBRARY	949.87	949.87	12,000.00	11,050.13
2-74-750-00 LIBRARY REQUISITION	5,108.74	5,108.74	64,645.00	59,536.26
2-74-773-00 GRANTS TO OTHER LOCAL GOVT			7,000.00	7,000.00
				s <del></del> a
Total Culture	6,208.61	6,058.61	86,645.00	80,586.39
Total Expenses	_330,992.49	422,927.14	9,644,693.00	9,221,765.86
Net Surplus (Deficit)	(289,860.96)	(378,638.21)		378,638.21
	(===;000:00)	(5:5,300:21)		